

Market snapshot

	•			
	curr.1	Jun-17	Sep-17	Dec-17
Poland				
EUR/PLN ³	4.296	4.45	4.40	4.35
Key rate	1.50	1.50	1.50	1.50
10y bond ³	3.7	3.9	4.0	4.0
Hungary				
EUR/HUF	309.3	315	310	315
Key rate	0.90	0.90	0.90	0.90
10y bond ³	3.7	3.5	3.6	3.7
Czech Repub	lic			
EUR/CZK ³	27.02	27.0	27.0	25.9
Key rate	0.05	0.05	0.05	0.05
10y bond ³	1.0	0.6	0.5	1.1
Romania				
EUR/RON	4.555	4.50	4.45	4.45
Key rate	1.75	1.75	1.75	1.75
10y bond ^{2,3}	4.1	3.9	3.8	4.0
Croatia				
EUR/HRK	7.423	7.40	7.45	7.50
Key rate	2.50	2.50	2.50	2.50
10y bond ³	2.9	2.7	2.7	2.7
Russia				
USD/RUB ³	57.85	62.0	60.0	62.0
Key rate	10.00	9.50	9.00	9.00
10y bond	8.0	8.7	8.5	8.4
Turkey				
USD/TRY ³	3.629	3.80	3.70	3.70
Key rate	8.00	8.00	8.00	10.00
10y bond ³	10.8	11.2	10.7	10.2
EUR/USD	1.074	1.03	1.02	1.02

¹ prices as of 16 March 2017, 11:59 p.m. CET

Source: Thomson Reuters, RBI/Raiffeisen RESEARCH

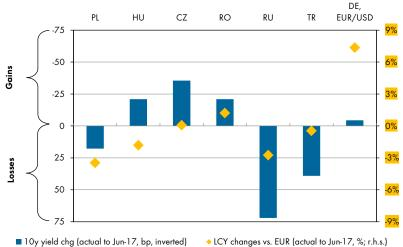
Highlights

The "dovish hike" by the Fed did not scare markets at all. Therefore, risk appetite may remain well anchored and spillovers from a gradually changing ECB/Fed backdrop are unlikely to be priced in over the next few weeks. For the time being, CEE LCY bond markets may therefore continue to trade sideways following the already experienced modest reflationary repricing year-to-date (30-30bp yield increase year-to-date on CE/SEE LCY markets on average, compared to around 15-20bp on core markets). For CEE Eurobonds the current ultra-tight pricing levels could be also sustained for some time, while the issuance window remains open as well. However, we are less convinced that this constructive environment can last throughout the whole Q2. We think that the June Fed meeting may finally bring a somewhat more hawkish turn. Moreover, tapering talks in Europe and at the ECB may also gain traction in Q2, while we expect reflationary dynamics in CE/SEE to outpace the euro area development anyways. The Turkish central bank used the window of opportunity offered by Fed's dovish tightening to further tighten its monetary policy stance yesterday, a move that currently offers decent support to TRY markets given the overall constructive risk/EM sentiment. The constructive global markets backdrop (also supporting the RUB) as well as the stronger than expected disinflation domestically has increased market bets on a rate cut by the CBR next week (Friday). We would expect a rate cuts this time around, but possibly the CBR wording (fairly hawkish up to now) may soften somewhat.

In terms of macro-downside risks the deteriorating situation in Ukraine (blockage of Donbass, selective tightening of restrictions for Russian banks operating in Ukraine, certain signs of radicalization) warrants close monitoring. Firstly, a more sustained deterioration may have a negative impact on the feeble recovery of the Ukrainian economy and hence our 2017 GDP call (2 % yoy). Secondly, political support for Ukraine in the West might diminish somewhat.

Financial analyst: Gunter Deuber (+43 1 71707 5707), RBI Vienna

Expected changes from today until June 2017*



^{■ 10}y yield chg (actual to Jun-17, bp, inverted)

Content

Highlight/Upcoming data	p. 1	
Data releases, Country coverage	p. 2	
Monetary policy, money markets	p. 5	
FX markets	p. 6	
Local currency bond markets	p. 7	
Eurobond market	p. 9	
D-t' f	- 10	

Data highlights upcoming week

Date	Indicator	Period	Forecast	High	Mean	Low	Previous
1 <i>7-</i> Mar	PL: Industrial output, % yoy	Feb	8.0	14.2	2.7	0.8	9.0
1 <i>7-</i> Mar	RU: Industrial output, % yoy	Feb	n.a.	2.6	1.3	-1.2	2.3
20-Mar	RU: Retail sales, % yoy	Feb	n.a.	-1.2	-2.0	-4.0	-2.3
23-Mar	PL: Unemployment rate, % yoy	Feb	8.5	8.7	8.6	7.9	8.6
24-Mar	RU: Key rate, %	Mar	10.00	10.00	10.00	9.50	10.00

Source: Bloomberg, RBI/Raiffeisen RESEARCH

^{2 8}y tenor

³ under revision

^{*10}y yield under revision in PL, HU, CZ, RO and TR; EUR/CEE FX under revision in PL, CZ, RU and TR rce: Thomson Reuters, RBI/Raiffeisen RESEARCH



Data calendar and country coverage

This week, previous week: key data releases

Indicator	Period	Actual	Forecast	Previous	Indicator	Period	Forecast	High	Mean	Low	Previous
Friday 10 March					Friday 17 March						
BY: CPI, % yoy	Feb	7.0	n.a.	9.5	PL: Industrial output, % yoy	Feb	8.0	14.2	2.7	0.8	9.0
Monday 13 March					PL: Retail sales, % yoy	Feb	7.6	13.0	8.3	4.2	11.4
RO: Industrial output, % yoy	Jan	5.5	n.a.	1.6	Monday 20 March						
SK: Industrial output, % yoy	Jan	7.6	n.a.	3.0	RU: Unemployment rate, % yoy	Feb	n.a.	5.8	5.6	5.5	5.6
HR: Retail sales, % yoy	Jan	2.6	4.9	5.8	RU: Retail sales, % yoy	Feb	n.a.	-1.2	-2.0	-4.0	-2.3
RS: CPI, % yoy	Feb	3.2	n.a.	2.4	RU: Real wages, % yoy	Feb	n.a.	3.3	2.0	-1.6	3.1
Tuesday 14 March					RU: PPI, % yoy	Feb	n.a.	16.6	13.2	10.0	12.9
SK: CPI, % yoy	Feb	1.2	n.a.	0.7	UA: Retail sales, % yoy	Feb	n.a.	n.a.	n.a.	n.a.	3.1
RS: Key rate, %	Mar	4.00	n.a.	4.00	BY: Retail sales, % yoy	Feb	-3.7	n.a.	n.a.	n.a.	-4.6
PL: CPI, % yoy	Feb	2.2	2.1	1.8	Tuesday 21 March						
Wednesday 15 March					SI: Industrial output, % yoy	Feb	n.a.	n.a.	n.a.	n.a.	10.2
TR: Unemployment rate, % yoy	Dec	12.7	n.a.	12.1	BG: C/A balance, EUR mn	Jan	n.a.	n.a.	n.a.	n.a.	-494
CZ: Retail sales, % yoy	Jan	7.7	7.5	3.7	Thursday 23 March						
CZ: Industrial output, % yoy	Jan	9.6	8.2	2.7	HU: C/A balance, EUR mn	Q4	n.a.	n.a.	n.a.	n.a.	1,289
BG: CPI, % yoy	Feb	1. <i>7</i>	n.a.	1.4	PL: Unemployment rate, % yoy	Feb	8.5	8.7	8.6	7.9	8.6
BG: Unemployment rate, % yoy	Feb	8.2	n.a.	8.2	HR: Unemployment rate, % yoy	Feb	15.1	n.a.	n.a.	n.a.	15.4
Thursday 16 March					UA: Industrial output, % yoy	Feb	n.a.	5.0	2.5	-0.5	5.6
CZ: C/A balance, CZK bn	Jan	29.4	30.0	-22.1	Friday 24 March						
HR: CPI, % yoy	Feb	1.4	1.2	0.9	RU: Key rate, %	Mar	10.0	10.00	10.00	9.50	10.00
TR: Key rate, %	Mar	8.00	n.a.	8.00							
PL: C/A balance, EUR mn	Jan	2,457	232	-533							
PL: Trade balance, EUR mn	Jan	225	742	-151							
PL: Employment rate, % yoy	Feb	4.6	4.6	4.5							
RO: C/A balance, EUR mn	Jan	416	n.a.	-4,118							
BY: Industrial output, % yoy	Feb	0.3	4.5	5.9							
Source: Bloomberg, RBI/Raiffeisen RES	SEARCH										

Belarus (BY) – According to balance of payments data for 2016 as a whole, just released by the National Bank, Belarus' current account deficit totalled USD 1.7bn or 3.6% of GDP, which is significantly better than expected. While the trade balance reading deteriorated somewhat compared to the previous year (a minor deficit versus a small surplus a year ago), the deficit of primary incomes (employee compensation, investment income – dividend, interest, etc.) reported a reduction of USD 0.23bn to USD 2.2bn. Secondary incomes (including transfers and customs duties redistributed within the Eurasian Economic Union) displayed a slightly improved surplus of USD 0.56bn. In 2017 foreign debt statistics point towards some deleveraging with the country's total external debt down by USD 0.7bn to USD 37.6bn or 78.6% of GDP. A debt reduction was registered in the corporate, banking and National Bank sectors, while government debt increased.

Financial analyst: Natalya Chernogorova (+375 17 2899231), Priorbank JSC, Minsk

Bosnia a. H. (BA) – During the week under review the session of the State Fiscal Council and the Collegium of European Integration was held, where it was underlined that all institutions are committed to implementing the necessary measures in order to continue with the IMF agreement. The Prime Minister of the B&H entity, Mr. Fadil Novalic, explained that representatives of the entity governments reached an agreement on supporting the amendments to the Law on Excise duties, which is the main precondition for distribution of the second IMF tranche. Representatives of the state and entity governments pointed out that there is still some time to fulfil all the measures before the IMF deadline (24 March) in order to get a positive review by the IMF.

In terms of heavyweight economic indicators, banking-sector figures took central stage during the week under review. According to Central Bank of B&H data, total loans granted by B&H banks in January 2017 increased by 2.4% yoy, marking the strongest growth rate since March 2016. On the funding side, deposits grew much more strongly, posting 8.9% yoy growth in January 2017, the most robust increase since September 2014. Consequently, total loans of B&H banks amounted BAM 17.18bn, total deposits came to BAM 17.91bn as of January 2017, while the loan to deposit ratio (L/D ratio) dropped to 95.9% (from 96.9% at the end of 2016). Both categories (total loans and total deposits) were driven mainly by the retail segment. Specifically, retail loans of the B&H banking sector posted an increase of 4.0% yoy, reaching BAM 8.06bn or 46.9% of total loans. On the other hand, retail customer savings reached BAM 10.7bn or 59.8% of total deposits, which is an increase of 8.1% compared to the same month in 2016. In the coming week we expect trade balance and inflation statistics for February 2017 to be published by the State Agency for Statistics.

Financial analyst: Srebrenko Fatusic (+387 33 287 916), Raiffeisen BANK d.d., Sarajevo

Croatia (HR) – The focus of the week is on labour market data, which is expected to improve again, thus confirming the declining trend in unemployment and the increasing trend in wages. Wage growth in January was seen particularly with net salaries, stemming largely from changes in income taxation. February's registered unemployment rate is projected to fall from 15.4% in January to 15.1%. The ILO figures for 2016 are also supposed to confirm a reduction in unemployment. The release is scheduled for the very end of the week and might



deliver a 2016 unemployment rate of 12.8%, which is the lowest rate since 2010. All in all, the figures point towards further household consumption growth at the beginning of the year.

However, we assume that less than half of the unemployment reduction was driven by job creation, while the remaining share was due to a further contraction of labour on account of adverse demographic dynamics and net migration outflows. As these trends are expected to continue, reversing the current trend in the labour force will be one of the main challenges in Croatia in the years ahead.

Financial analyst: Zrinka Zivkovic-Matijevic (+385 1 6174 338), Raiffeisenbank Austria d.d., Zagreb

Czech Republic (CZ) – Last week, several important macroeconomic figures were released that confirmed the Czech economy is in good health (industrial production +9.6% yoy, retail sales including car sales +7.7% yoy in January). The latest CPI inflation statistics showed a further acceleration of inflation to 2.5% yoy. This is significantly higher than the CNB forecast. The PPI inflation release revealed that producer prices increased in February by 3.1% yoy, slightly above market expectations. According to CNB statistics, FX reserves increased by EUR 15.5bn in January, and we expect a further increase in the coming months. At the beginning of 2017, FX reserves relative to GDP increased up to 60%. Faster inflation as well as the higher pressure on the Czech currency caused by speculation are strong arguments as to why we should expect the CNB to abandon the FX cap as early as Q2 2017.

Financial analyst: Monika Junicke (+420 234 40 1070), Raiffeisenbank a.s., Prague

Hungary (HU) – Inflation reached 2.9% yoy in February, driven by increasing food prices, higher energy prices and the rising price of services. The short-term inflation outlook is very much a function of global oil price developments and tracking changes in local fuel prices, especially as an extra surcharge on retail fuel prices is likely to be withdrawn in the months ahead (which is set only if average quarterly prices are below USD 50/barrel). Therefore, after peaking in March around 3% yoy the yearly rate of inflation is expected to fall in Q2 2017. However, the underlying inflationary pressures are not expected to ease as wage growth accelerates in 2017. All eyes will be on the central bank's latest Inflation Report (the key numbers are to be released on 28 March, followed by the full report on 30 March): in December 2016, the central bank expected 2.4% inflation for 2017 – we believe the forecast should be revised upwards, closer to the 3% inflation target. With such an inflation outlook and under changing external monetary conditions (i.e. accelerated Fed rate hike cycle; potential shift of the ECB's policy stance on the horizon), in our view the MNB cannot be complacent about its monetary policy stance and should signal its awareness of the changing environment at least by removing its easing bias.

Financial analyst: Zoltán Török (+36 1 484 48 43), Raiffeisen Bank Zrt., Budapest

Poland (PL) – The CPI data released this week was in line with our mid-term forecast for an upwards CPI trend. After a significant rise to 1.7% yoy in January, inflation in February amounted to 2.2%. As expected, the main driving factors behind the inflation growth are food and fuel prices – in February, the prices grew by 4.3% and 21.2% yoy respectively. Base effects should push the CPI to around 2.5% in March. Worth noting though is the still low core inflation, which amounted to 0.2% and 0.3% yoy respectively in January and February. Therefore it should support the recently dovish MPC rhetoric. Data has confirmed labour market stability: the employment rate increased to 4.6% yoy, while wages declined slightly to 4% yoy, compared to 4.3% in January. Today we await some "hard" macroeconomic data, i.e. industrial output and retail sales. We expect the readings will confirm our expectations of an economic recovery at the beginning of 2017. The industrial output forecast at 8% is burdened with downside risks, mainly due to the negative calendar effect. Retail sales, despite the worse reading compared to January (11.4% yoy in January), should still indicate continued strength in consumer demand (the consensus expects 8.4% yoy). On 23 March we look forward to the unemployment rate release, where we expect a slight decline to 8.5%.

Financial analyst: Aleksandra Pikała (+48 22 585 2000), Raiffeisen Polbank, Warsaw

Romania (RO) – In February, consumer prices declined by 0.1% mom due to the elimination of 102 non-tax fees (the radio - TV fee being the most important), in line with both our expectations and the consensus of analysts expressed in a Bloomberg survey. The annual inflation rate stood at 0.2% yoy in February, increasing slightly from the 0.1% yoy recorded in January. Still, the cut in the VAT rate and in excise duties for fuels in January as well as the elimination of non-tax fees in February has depressed the annual inflation rate. Adjusting for these temporary supply-side shocks, we estimate that consumer prices likely increased by 1.1% yoy in February. Inflationary pressures remained contained, as the CORE3 inflation measure (CPI excluding administered prices, volatile prices of foods and fuels, and prices for tobacco and alcohol) inched up 0.1% mom in February, close to the levels from previous months.

This week, the Ministry of Finance (MoF) rejected all the bids at the public debt auction due to poor demand. The plan was to borrow RON 300mn in 7.1-year T-bonds. It was the second auction in a row that was cancelled and the third in 2017. These outcomes do not bode well given the public budget deficit, which has to be financed in 2017. Still, the MoF has a large liquidity buffer which could also be used to meet financing needs, thereby providing some scope to reject investor bids under terms deemed to be unfavourable.

Financial analyst: Silvia Maria Rosca (+40 799 718 083), Raiffeisen BANK S.A., Bucharest

Russia (RU) – This week, Russian Finance Minister A. Siluanov supported an option of the so-called fiscal devaluation. This option implies a combination of the social insurance fee rate reduction (from 30% to 22%) and VAT rate hike (from 18% to 22%). Such change would mean flattening of the social payment rate scale (which is regressive now, going down to 15% after a certain wage range). The new tax move is expected to be neutral for the budget revenues (according to the Minfin's estimates) and in general is designed to stimulate exporters (as they do not pay VAT) and reduce incentives for tax evasion (as it is more difficult to evade VAT than social security payments). We believe that the proposed tax move has more negatives than advantages implied. First, VAT hike can appear pro-inflationary: the



Minfin expects CPI to pick up by 2pp. Our estimate is more conservative. We believe that the primary effects could add 4pp to CPI, however, due to negative reaction of consumers' expenditure the final effect could be slightly above 3pp to the headline CPI. Secondly, we doubt that the stimulus for the economy would be considerable: the major exporters (oil and gas companies) are unlikely to feel the social payments rate reduction much, as wages account for only small share in their OPEX. At the same time, some companies with high labour inputs could still get benefits from the proposed tax move (banks, education, medicine, agriculture, retail etc). We note that the discussion of tax changes is still underway. The issue, implicitly, has some controversy within the government still, we think. In particular, on Thursday, President Putin criticised the government for making this discussion public.

Financial analyst: Stanislav Murashov (+7 495 221 9845), AO Raiffeisenbank, Moscow

Serbia (RS) – The regular presidential elections are scheduled for 2 April, with the second round to follow on at Easter (16 April) if the first-listed candidate does not manage to collect the majority of the votes. There will be many candidates, though according to the polls (1 March), current Prime Minister Mr Aleksandar Vucic would win 52.3% of the votes, followed by ex-Ombudsman Sasa Jankovic (13.9%), former foreign minister Vuk Jeremic (13.3%), and Serbian Radical Party (SRS) leader Vojislav Seselj (11%). The presidential elections are not stopping the public sector reforms, which are continuing at their normal pace after the IMF in its recent visit praised the government's success in halting public debt growth and trimming down the budget deficit. The successful stand-by deal performance resulted in the IMF's decision to have only two technical reviews this year.

The National Bank of Serbia kept its key rate at 4%, despite the inflation rebound (February: +3.2% yoy) which was driven by one-off factors (oil price recovery in H2/16 and fruit/vegetable price growth during the tough winter season) and confirmed in the stable and low core inflation, (1.7% yoy growth in January and February).

There will be three Ministry of Finance T-bill auctions: EUR 50mn (53W), RSD 5bn (2Y) and EUR 50mn (3Y). With the one auction held this month, PDA refinanced 57% of the outstanding EUR 154mn portfolio in March.

Financial analyst: Ljiljana Grubic (+381 11 220 71 78), Raiffeisenbank a.d., Belgrade

Slovakia (SK) – This week the Statistical Office of the Slovak Republic released consumer inflation data in both CPI and HICP methodology. CPI delivered a positive surprise, rising faster than expected, and hitting 1.2% yoy in February, up from 0.7% yoy in January. The main drivers of inflation were health care prices (+4.8% yoy) and transportation prices (+7.2% yoy), just like in January (+4.6% and +4.9%, respectively). An additional impact came from the food prices, which grew by 2.4% yoy. HICP inflation in Slovakia was 1.3% yoy in February, up from 0.9% in January. Core inflation (HICP excl. energy, food, alcohol, and tobacco) also showed signs of recovery, standing at 1.3% yoy, up from 1.1% in January and 0.9% average for 2016. Still, despite increasing, the inflation is well below the euro area target of 2%. If inflation keeps its current trend, we expect it to reach 1.6% on average in 2017, peaking at 1.9% in September and October. HICP core inflation could even break 2% by the end of year, we think, averaging at 1.7% in 2017.

Financial analyst: Tibor Lorincz (+421 259 19 2079), Tatra bank a.s., Bratislava



Monetary policy and money markets overview

CEE key interest and money markets outlook

Poland	current*	Jun-1 <i>7</i>	Sep-17	Dec-17	5y high	5y low
Key interest rate	1.50	1.50	1.50	1.50	4.75	1.50
3m money market rate	1.73	1.73	1.73	1.73	5.14	1.65
Hungary						
Key interest rate	0.90	0.90	0.90	0.90	7.00	0.90
3m money market rate	0.23	0.30	0.40	0.50	7.29	0.23
Czech Republic						
Key interest rate	0.05	0.05	0.05	0.05	0.75	0.05
3m money market rate	0.28	0.30	0.30	0.35	1.25	0.00
Romania						
Key interest rate	1.75	1.75	1.75	1.75	5.25	1.75
3m money market rate	0.84	1.00	1.15	1.55	6.30	0.68
Russia						
Key interest rate	10.00	9.50	9.00	9.00	17.00	5.25
3m money market rate	10.43	10.00	9.50	9.50	29.93	6.65
Serbia						
Key interest rate	4.00	4.00	4.00	4.00	11.75	4.00
3m money market rate	3.52	3.60	3.60	3.60	13.13	3.26
Turkey						
Key interest rate	8.00	8.00	8.00	10.00	10.00	4.50
3m money market rate	12.27	11.80	11.00	10.50	12.44	4.85

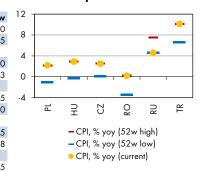
Benchmark key rates	current	Jun-1 <i>7</i>	Sep-17	Dec-17	5y high	5y low
ECB key interest rate	0.00	0.00	0.00	0.00	1.00	0.00
Fed key interest rate	1.00	1.25	1.50	1.75	1.00	0.25

Central bank watch

Poland (NBP)	MPC remains sanguine in terms of reflation dynamics and flags a flat base rate trajectory at least for 2017. This is in line with our call, but we tend to believe that they will finally not tolerate a protracted period of negative real yields and will start tightening monetary conditions around mid-2018.
Hungary (MNB)	MNB will adjust upwards its inflation path in next inflation report (end March), but overall ultra-loose MP stance should remain in place since inflation target (3.00% +/- 1pp) should not be challenged severely in 2017, especially as the MNB will likely tolerate overshoots above its mid-target.
Czech Republic (CNB)	CZKexit likelihood in Q2 increased significantly, although recent CPI rise above the CNB's mid-target is going to moderate in the upcoming period. Nevertheless, heavy positioning and very healthy fundamentals might finally prompt the CNB to abandon its intervention regime rather earlier than later.
Romania (BNR)	BNR lowered CPI inflation forecasts mainly due to changing economic policy framework. Only after liquidity tightening happens forcefully, rate hikes could start as early as 2018.
Serbia (NBS)	NBS maintains prudent MP stance, i.e. sufficient rate differential, amidst global and election uncertainties.
Russia (CBR)	According to the CBR, inflation is falling slightly faster than expected. In February inflation fell to 4.6% yoy. We expect the cautious easing of interest rates to continue, possibly even slower than the market consensus expects. No cut on 24 March expected, despite softer rhethoric by CBR.
Turkey (TCMB)	In line with consensus expectations, TCMB hiked late liquidity window by 75bp to 11.75%, whilst keeping all other rates steady. Weighted average costs of funding (WACF) continued creeping up during the week reaching 10.80%. Prospects for tighter monetary conditions are aimed at controlling inflation and stabilse lira markets, however, this is a function of the effective funding mix. Assuming temporary success of this strategy, at the end of the day, however, we assume that the CB's balancing act will not work out and a return to more conventional policies will be inevitable, especially against the backdrop of increasingly hawkish global central banks.

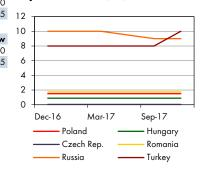
Source: RBI/Raiffeisen RESEARCH

Inflation snapshot



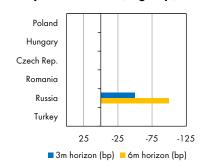
Source: Bloomberg, RBI/Raiffeisen RESEARCH

Key rate trends (%)



Source: Bloomberg, RBI/Raiffeisen RESEARCH

Key rate forecast (chg., bp)



Source: Bloomberg, RBI/Raiffeisen RESEARCH

Rate setting meetings

	Mar	Apr
Poland (NBP)	8	5
Hungary (MNB)	28	25
Czech Republic (CNB)	30	/
Romania (BNR)	/	5
Serbia (NBS)	14	11
Russia (CBR)	24	28
Turkey (TCMB)	16	26

Source: National Central Banks, RBI/Raiffeisen RESEARCH

Source: Bloomberg, RBI/Raiffeisen RESEARCH
* Bid rates (for Hungary ask rates) as of 16 March 2017, 11:59 p.m. CET



Foreign exchange market overview

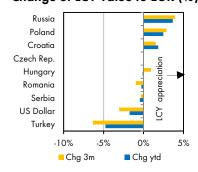
FX forecasts

EUR vs	current*	Jun-17	Sep-17	Dec-17	5y high	5y low	Comment
PLN**	4.296	4.45	4.40	4.35	4.40	4.08	Zloty might have exploited its short-term appreciation potential and a moderate setback can be expected due to USD strengthening risks; forecasts currently under revision
HUF	309.3	315	310	315	316	291	Forint hovers just below the strong end of its 310-315 trading range to the euro we expect it to remain in the afore mentioned trading range for the coming months
CZK**	27.02	27.0	27.0	25.9	27.7	25.1	After February CPI again came-in well above the CNB mid-target, CZKexi becomes likely rather earlier than later, i.e. around mid-2017; we have our CZK projection under revision
RON	4.555	4.50	4.45	4.45	4.54	4.45	EUR/RON currently under moderate pressure given risk to fiscal policy
HRK	7.423	7.40	7.45	7.50	7.66	7.50	Next week we see EUR/HRK hovering between 7.42 and 7.45 kuna per euro
RSD	124.0	123	124	125	125	112	Uncertainty over presidential elections weigh on RSD going forward; central bank ready to intervene in case of elevated volatility
RUB**	62.12	63.2	61.2	65.1	79.3	40.3	see USD/RUB below
UAH	28.96	27.5	27.5	29.4	28.6	10.6	see USD/UAH below
BYN	2.036	2.30	2.35	2.47	2.28	1.13	see USD/BYN below
TRY**	3.896	3.88	3.77	3.89	4.18	2.35	see USD/TRY below
USD	1.074	1.03	1.02	1.02	1.38	1.02	Despite US Fed rate hike USD witnessed setback versus EUR; we project USD strengthening that could put some pressure on CEE currencies
USD vs	current*	Jun-17	Sep-17	Dec-17	5y high	5y low	
RUB**	57.85	62.0	60.0	62.0	73.0	30.5	Disinflation is spurring rate cut expectations and projection for stronger USD likewise would weigh on RUB; oil price expected to counterbalance these RUB negative effects; forecast under revision
UAH	26.97	27.0	27.0	28.0	28.0	8.05	UAH supported by the administrative central bank measures but risk potential remains elevated for UAH setbacks
BYN	1.897	2.25	2.30	2.35	2.24	0.86	Latest weakening after some strength early this year; cautious outlook giver fundamental weaknesses
TRY**	3.629	3.80	3.70	3.70	4.10	1.78	Faster US rate hikes and related USD strengthening to weigh on the lira, with political turmoil adding to uncertainty; we have TRY under revision

^{*} as of 16 March 2017, 11:59 p.m. CET

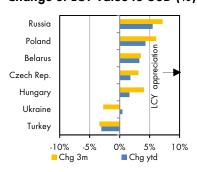
**under revision Source: Bloomberg, RBI/Raiffeisen RESEARCH

Change of LCY value to EUR (%)



Source: Thomson Reuters, RBI/Raiffeisen RESEARCH

Change of LCY value to USD (%)



Source: Thomson Reuters, RBI/Raiffeisen RESEARCH

Exchange rate comparison

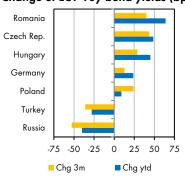


Indexed 16 Sep-16 = 100 Source: Thomson Reuters, RBI/Raiffeisen RESEARCH



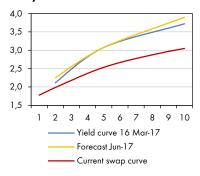
Local currency bond market overview and forecasts

Change of LCY 10y bond yields (bp)



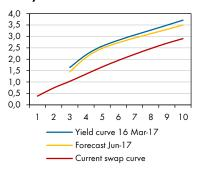
Source: Thomson Reuters, RBI/Raiffeisen RESEARCH

PLN yield curve*



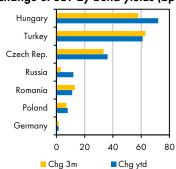
*forecast under revision Source: Bloomberg, Thomson Reuters, RBI/Raiffeisen RESEARCH

HUF yield curve*



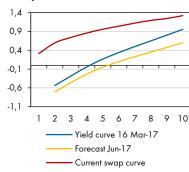
*forecast under revision Source: Bloomberg, Thomson Reuters, RBI/Raiffeisen RESEARCH

Change of LCY 2y bond yields (bp)



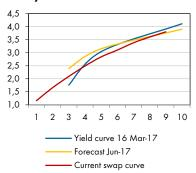
Source: Thomson Reuters, RBI/Raiffeisen RESEARCH

CZK yield curve*



*forecast under revision Source: Bloomberg, Thomson Reuters, RBI/Raiffeisen RESEARCH

RON yield curve*



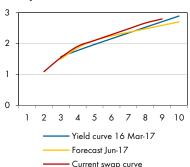
*forecast under revision Source: Bloomberg, Thomson Reuters, RBI/Raiffeisen RESEARCH

5y USD CDS spreads



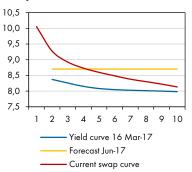
Turkey 5y high 327.1, 5y low 111.7; Russia 5y high 628.7, 5y low 119.4 Source: Bloomberg, RBI/Raiffeisen RESEARCH

HRK yield curve*



*forecast under revision Source: Bloomberg, Thomson Reuters, RBI/Raiffeisen RESEARCH

RUB yield curve



Source: Bloomberg, Thomson Reuters, RBI/Raiffeisen RESEARCH

Yield forecasts

2y T-bond yields (%)							10y T-bond yields (%)						
	current ¹	Jun-17	Sep-17	Dec-17	5y high	5y low		current ¹	Jun-17	Sep-17	Dec-17	5y high	5y low
Poland	2.12	2.3	2.3	2.3	3.1	1.6	Poland ³	3.72	3.9	4.0	4.0	4.3	2.5
Hungary ²	1.64	1.5	1.6	1.7	5.7	0.9	Hungary ³	3.71	3.5	3.6	3.7	6.2	3.3
Czech Republic ³	-0.54	-0.7	-0.6	0.1	0.5	-0.9	Czech Republic ³	0.96	0.6	0.5	1.1	2.5	0.5
Romania	1.76	1.9	2.1	2.4	6.4	1.5	Romania ^{2,3}	4.11	3.9	3.8	4.0	6.9	3.5
Croatia **	1.57	1.5	1.5	1.6	4.4	0.9	Croatia	2.89	2.7	2.7	2.7	5.2	2.7
Russia	8.37	8.7	8.5	8.3	15.8	6.2	Russia	7.98	8.7	8.5	8.4	14.1	6.9
Turkey	11.31	11.5	10.5	10.0	11.0	6.1	Turkey	10.81	11.2	10.7	10.2	11.1	6.6
Germany ³	-0.81	-0.8	-0.7	-0.7	0.2	-0.8	Germany ³	0.45	0.4	0.6	0.8	1.9	0.1
USA ³	1.33	1.4	1.4	1.5	1.9	0.2	USA ³	2.53	2.5	2.7	2.9	3.0	1.8

1 Bid yields as of 16 March 2017, 11:59 p.m. CET; 2 HU: 3y, not 2y; RO: 8y, not 10; 3 under revision Source: Bloomberg, RBI/Raiffeisen RESEARCH



Local currency bond market overview

CEE local currency bond market snapshot

	Maturity	Coupon (%)	Bid Price	YTM (%)	Spread to Bunds (bp)	MDur.	Comment
Poland		(70)			policis (pp)		
PLN 2y Gov. Bond	25/04/2019	0.00	95.70	2.12	288	2.1	Local rate hike expectations may be too aggressive
PLN 5y Gov. Bond	25/04/2022	2.25	96.15	3.08	337	4.8	which could lend support on top of favorable
PLN 10y Gov. Bond		2.50	89.59	3.73	326	9.0	prefinancing efforts. Net-net, however, a moderate bed steepening of the POLGB curve remains likely due to decreasing attractiveness vs. USTs.
Hungary							
HUF 3y Gov. Bond	23/09/2020	1.00	98.00	1.59	222	3.5	Upward pressure mainly on long-end yields should
HUF 5y Gov. Bond	26/10/2022	1.75	96.02	2.52	281	5.4	intensify on the back of rise in core market yields.
HUF 10y Gov. Bond	27/10/2027	3.00	94.36	3.65	31 <i>7</i>	9.1	Reflation surprised to the upside, but reflation pricing too aggressive. As in PL, this should counterbalance external pressure to a certain extent.
Czech Republic							
CZK 2y Gov. Bond	11/04/2019	5.00	110.96	-0.24	52	2.0	Spreads vs. Bunds widened significantly in recent time
CZK 5y Gov. Bond	29/09/2021	3.85	116.70	0.14	44	4.2	with demand for CZK issuances coming-in surprisingly
CZK 10y Gov. Bond		1.00	100.86	0.90	43	8.8	weak. Given the current, more normal spread levels a the outlook of CZK appreciation after the CZKexit, CZGBs are now more attractive in our view.
Croatia							
HRK 2y Gov. Bond	10/07/2018	5.25	105.78	0.80	109	1.3	On domestic bond market we expect a calm week wit subdued trading volumes.
Romania	, ,						
RON 2y Gov. Bond RON 5y Gov. Bond RON 10y Gov. Bond	29/04/2019 08/03/2022 26/07/2027	2.50 3.40 5.80	101.52 101.63 114.08	1.75 3.04 4.10	238 333 363	2.0 4.7 8.0	On the ROMGB market political/fiscal risks were repriced amidst growing external market pressure. Appetite for ROMGBs was very weak this week in light of the failure of the recent auctions. The MinFin has, however, a sufficient cash buffer.
Russia							
RUB 2y Gov. Bond	27/02/2019	7.50	98.65	8.43	919	1.9	Russian government bonds were recently supported b
RUB 5y Gov. Bond	18/08/2021	7.50	98.31	8.12	841	3.8	the announcement to scale back FX market interventio
RUB 10y Gov. Bond	03/02/2027	8.15	102.05	8.00	753	<i>7</i> .1	amounts and better than expected disinflation dynamics. For the short-term, however, we expect a moderate correction due to our bearish RUB outlook amidst tight valuations.
Turkey							
TRY 2y Gov. Bond TRY 5y Gov. Bond TRY 10y Gov. Bond	11/07/2018 02/03/2022 24/02/2027	8.70 11.00 11.00	96.85 100.00 101.40	11.31 11.00 10.77	1207 1129 1030	1.2 4.1 6.5	TURKGBs responded optimistically to TCMB tightening while further gains hing on TRY development. The latter requires higher WACF.
Data as of 17 March 2017.				,		0.0	

Data as of 17 March 2017, 10:49 a.m. CET Source: Bloomberg, RBI/Raiffeisen RESEARCH

Bond auctions

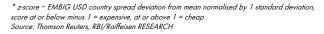
		ISIN	Coupon	Maturity	Volume
20 March		101			
SK	10y T-bonds	n.a.	1.38%	2027	n.a.
RO	5y T-bonds	n.a.	zero	2023	n.a.
BG	10y T-bonds	n.a.	1.95%	2027	n.a.
21 March					
RS	1y T-bonds	n.a.	3.50%	2018	n.a.
TR	1y T-bonds	n.a.	zero	2018	n.a.
22 March					
RS	3y T-bonds	n.a.	2.00%	2020	n.a.
CZ	3y T-bonds	CZ0001005011	zero	10.02.2020	max. CZK 5.0 bn
CZ	10y T-bonds	CZ0001005037	0.25%	10.02.2027	max. CZK 4.0 bn
23 March					
PL	2y T-bonds	n.a.	zero	2019	n.a.
PL	5y T-bonds	n.a.	2.25%	2022	n.a.
PL	5y T-bonds	n.a.	FRN	2022	n.a.
PL	9y T-bonds	n.a.	FRN	2026	n.a.
PL	10y T-bonds	n.a.	2.50%	2027	n.a.

Source: Bloomberg, Thomson Reuters, RBI/Raiffeisen RESEARCH



Eurobond market overview

CEE USD EMBIG spread valuation* 900 2,4 600 300 0,0 0 -1,2 -300 -2,4 -600 BY (B-) UA (B-) RU (BB+) RS (BB-) PL (BBB+) ¥ 80 \exists z-score (r.h.scale)* ▲ spread (bp)*



CEE EMBIG USD vs. UST YTM* 6



* YTM - yield to maturity EMBI Global USD, UST - 10 year US Treasury note Source: Thomson Reuters, RBI/Raiffeisen RESEARCH

	Market P	rice				YTM mid.	Spread	Mdur.	ISIN
Issuer/rate/due	Bid	Ask	w/w %	5y max	5y min	% p.a.	Bmk, bp	years	-
EUR									
BGARIA 4 1/4 07/09/17	101.3	101.4	-0.22	111.8	100.3	-0.32	43	0.3	XS0802005289
CROATI 5 7/8 07/09/18	107.4	107.7	-0.31	112.1	97.2	0.06	72	1.2	XS0645940288
REPHUN 3 7/8 02/24/20	110.8	111.0	-0.11	113.1	74.9	0.15	84	2.8	XS0212993678
REPHUN 4 3/8 07/04/17	101.5	101.6	0.00	108.0	83.6	-0.96	-23	0.3	XS0284810719
REPHUN 5 3/4 06/11/18	10 <i>7</i> .1	107.4	-0.28	115.1	86.3	-0.16	49	1.2	XS0369470397
REPHUN 6 01/11/19	110.9	111.3	0.00	118.4	86.4	-0.10	67	1.8	XS0625388136
LITHUN 4.85 02/07/18	104.6	105.0	-0.06	114.3	100.4	-0.49	11	0.9	XS0327304001
POLAND 5 5/8 06/20/18	107.3	107.8	0.03	122.6	102.1	-0.35	30	1.2	XS0371500611
POLAND 1 5/8 01/15/19	103.0	103.5	-0.02	105.5	98.0	-0.15	61	1.8	XS0874841066
POLAND 3 3/4 01/19/23	118.0	118.6	-0.01	125.5	99.9	0.55	77	5.3	XS0794399674
POLAND 3 3/8 07/09/24	116.9	117.5	0.11	125.6	99.6	0.93	92	6.5	XS0841073793
ROMANI 47/8 11/07/19	112.3	112.6	-0.11	11 <i>7</i> .8	99.3	0.14	87	2.5	XS0852474336
TURKEY 5 7/8 04/02/19	109.4	109.8	-0.08	118.9	106.0	1.07	186	1.9	XS0285127329
TURKEY 5 1/8 05/18/20	109.3	110.0	-0.05	115.9	100.4	1.94	260	2.8	XS0503454166
USD									
BELRUS 8.95 01/26/18	102.9	103.5	-0.12	111.2	78.0	5.06	410	0.8	XS0583616239
CROATI 6 3/8 03/24/21	109.6	110.0	0.61	11 <i>7</i> .8	91. <i>7</i>	3.72	187	3.5	XS0607904264
CROATI 5 1/2 04/04/23	107.0	107.5	1.26	111. <i>7</i>	94.4	4.13	192	5.0	XS0908769887
REPHUN 5 3/8 02/21/23	109.0	109.2	0.55	115.4	93.1	3.65	146	5.1	US445545AH91
REPHUN 7 5/8 03/29/41	141.1	142.0	0.78	157.5	87.4	4.71	175	12.7	US445545AF36
LITHUN 7 3/8 02/11/20	113.3	113. <i>7</i>	0.04	130. <i>7</i>	112.8	2.50	90	2.6	XS0485991417
LITHUN 6 5/8 02/01/22	116.7	11 <i>7</i> .1	0.10	128.6	107.4	2.87	83	4.2	XS0739988086
LATVIA 2 3/4 01/12/20	101.1	101.6	0.06	104.5	91.4	2.24	66	2.7	XS0863522149
LATVIA 5 1/4 06/16/21	110.8	111.3	0.04	11 <i>7</i> .2	96.0	2.49	59	3.8	XS0638326263
POLAND 6 3/8 07/15/19	109.6	109.9	-0.15	125.9	109.0	2.06	62	2.2	US731011AR30
POLAND 3 03/17/23	99.2	99.5	0.41	105.1	87.6	3.12	92	5.4	US731011AT95
ROMANI 6 3/4 02/07/22	114.8	115.2	0.55	124.4	99.9	3.38	135	4.2	US77586TAA43
ROMANI 4 3/8 08/22/23	104.1	104.5	0.77	111.1	90.8	3.62	136	5.6	US77586TAC09
RUSSIA 4 1/2 04/04/22	105.3	105. <i>7</i>	0.30	11 <i>4.7</i>	82.0	3.30	123	4.4	XS0767472458
RUSSIA 7 1/2 03/31/30	120.1	120.4	0.10	128.6	99.6	2.26	-37	3.7	XS0114288789
RUSSIA 5 5/8 04/04/42	10 <i>7</i> .1	107.8	1.05	124.9	76.0	5.10	209	13.4	XS0767473852
SERBIA 5 1/4 11/21/17	102.0	102.3	0.05	107.1	96.8	1.97	106	0.6	XS0856951263
SERBIA 4 7/8 02/25/20	102.9	103.3	0.11	105.4	89.6	3.75	213	2.7	XS0893103852
TURKEY 6 1/4 09/26/22	105.9	106.5	0.40	127.0	102.5	4.95	282	4.5	US900123BZ27
TURKEY 6 7/8 03/17/36	105.5	106.0	0.65	139.6	99.2	6.35	354	10.8	US900123AY60
TURKEY 6 3/4 05/30/40	103.9	104.5	0.57	139.4	97.3	6.40	346	11.6	US900123BG46
UKRAIN 7 3/4 09/01/19	100.8	101.3	0.06	102.3	88.0	7.29	582	2.2	XS1303918269
UKRAIN 7 3/4 09/01/23	94.3	94.8	-0.33	99.9	84.6	8.89	661	4.9	XS1303921487
UKRAIN 7 3/4 09/01/27	90.4	90.9	-0.55	98.4	81.2	9.16	660	6.8	XS1303927179

YTM mid - yield to maturity based on mid market price, bmk - benchmark, Mdur - modified duration, ISIN - international security identification number; prices as of 17 Mar 2017, 9:41 AM CET Source: Bloomberg, RBI/Raiffeisen RESEARCH



Summary: Ratings & macro data

Country ratings: CE, SEE, EE

	LCY	S&P FCY	Outlook	LCY	Moody's FCY	Outlook	LCY	Fitch FCY	Outlook
CE									
Poland	A-	BBB+	stable	A2	A2	negative	Α	A-	stable
Hungary	BBB-	BBB-	stable	Baa3	Baa3	stable	BBB-	BBB-	stable
Czech Republic	AA	AA-	stable	A1	A1	stable	AA-	A+	stable
Slovakia *	A+	A+	stable	A2	A2	stable	A+	A+	stable
Slovenia *	Α	Α	positive	Baa3	Baa3	positive	A-	A-	stable
SEE									
Romania	BBB-	BBB-	stable	Baa3	Baa3	positive	BBB	BBB-	stable
Bulgaria	BB+	BB+	stable	Baa2	Baa2	stable	BBB	BBB-	stable
Croatia	ВВ	ВВ	stable	Ba2	Ba2	stable	BB+	ВВ	stable
Serbia	BB-	BB-	positive	В1	В1	positive	BB-	BB-	stable
EE									
Russia	BBB-	BB+	stable	Ba1	Bal	stable	BBB-	BBB-	stable
Ukraine	B-	B-	stable	Caa3	Caa3	stable	B-	B-	stable
Belarus	B-	B-	stable	Caa1	Caa1	stable	B-	B-	stable
Kazakhstan	BBB-	BBB-	negative	Baa3	Baa3	negative	BBB	BBB	stable
Turkey	BB+	ВВ	negative	Bal	Ba1	stable	BBB-	BB+	stable

^{*} Euro area (Euro currency) members; positive rating/outlook changes (in previous week) in green, negative changes in red Source: rating agencies websites

Main macro data & forecasts*

Croafia 2016 2.9 -1.1 13.6 1029 -2.0 84.2 24.4 3.2 94.7 31.5 2017f 3.3 1.9 12.5 1055 2.4 82.6 23.9 2.5 87.4 32.4 2018f 2.8 1.6 11.2 1074 -2.5 80.6 23.6 2.2 86.1 31.5 Czech Rep. 2016 2.3 0.7 5.5 1020 0.0 39.2 70.3 2.4 73.2 63.8 2017f 2.7 2.5 5.3 1073 -0.2 36.8 70.1 1.5 77.3 85.7 2018f 2.5 1.6 5.3 1176 0.0 35.8 69.6 1.2 74.0 80.9 Hungary 2016 2.0 0.3 5.3 847 -1.5 74.1 83.8 3.5 97.8 22.2 2018f 3.4 3.0 4.1 1010 -3.0 72.6	9.0 8.8
2018f 2.8 1.6 11.2 1074 -2.5 80.6 23.6 2.2 86.1 31.5	
Czech Rep. 2016 2017f 2.3 0.7 5.5 1020 0.0 39.2 70.3 2.4 73.2 63.8 63.8 65.7 2018f 2.5 1.6 5.3 1073 0.2 36.8 70.1 1.5 77.3 85.7 85.7 Hungary 2016 2016 2.0 0.3 5.3 847 0.1.5 74.1 83.8 3.5 97.8 22.2 89.0 22.5 74.1 83.8 3.5 97.8 22.2 89.0 22.5 74.1 82.2 2.9	
2017f 2.7 2.5 5.3 1073 -0.2 36.8 70.1 1.5 77.3 85.7 2018f 2.5 1.6 5.3 1176 0.0 35.8 69.6 1.2 74.0 80.9 Hungary 2016 2.0 0.3 5.3 847 -1.5 74.1 83.8 3.5 97.8 22.2 2017f 3.2 3.3 4.5 937 -2.5 73.4 82.7 3.2 89.0 22.5 2018f 3.4 3.0 4.1 1010 -3.0 72.6 82.2 2.9 83.2 21.1 Poland 2016 2.8 -0.6 9.0 930 -2.6 52.8 41.3 -0.5 74.1 34.3 2017f 3.3 1.9 8.3 964 -3.0 53.2 41.4 -0.8 76.8 28.8 2018f 3.0 2.2 8.2 1019 -3.2 53.7 n.a -1.1 76.7 n.a Romania 2016 4.8 -1.5 6.0 642 -2.6 37.9 30.9 -2.4 54.9 41.0 2017f 4.2 0.9 5.4 718 -3.6 38.9 31.0 -3.6 52.8 40.0 2018f 3.5 2.9 5.1 760 -3.8 40.3 32.2 -3.8 53.0 38.3 Russia 2016 4.2 7.1 5.5 495 -3.7 13.5 22.2 1.7 39.1 80.6	8.6
2018f 2.5 1.6 5.3 1176 0.0 35.8 69.6 1.2 74.0 80.9	8.4
Hungary 2016 2.0 0.3 5.3 847 -1.5 74.1 83.8 3.5 97.8 22.2 2017f 3.2 3.3 4.5 937 -2.5 73.4 82.7 3.2 89.0 22.5 2018f 3.4 3.0 4.1 1010 -3.0 72.6 82.2 2.9 83.2 21.1 Poland 2016 2.8 -0.6 9.0 930 -2.6 52.8 41.3 -0.5 74.1 34.3 2017f 3.3 1.9 8.3 964 -3.0 53.2 41.4 -0.8 76.8 28.8 2018f 3.0 2.2 8.2 1019 -3.2 53.7 n.a. -1.1 76.7 n.a. Romania 2016 4.8 -1.5 6.0 642 -2.6 37.9 30.9 -2.4 54.9 41.0 2018f 3.5 2.9 5.1 760 -3.8 40.3 32.2	12.0
2017f 3.2 3.3 4.5 937 -2.5 73.4 82.7 3.2 89.0 22.5	10.9
2018f 3.4 3.0 4.1 1010 -3.0 72.6 82.2 2.9 83.2 21.1	3.4
Poland 2016 2.8 -0.6 9.0 930 -2.6 52.8 41.3 -0.5 74.1 34.3 2017f 3.3 1.9 8.3 964 -3.0 53.2 41.4 -0.8 76.8 28.8 2018f 3.0 2.2 8.2 1019 -3.2 53.7 n.a. -1.1 76.7 n.a. Romania 2016 4.8 -1.5 6.0 642 -2.6 37.9 30.9 -2.4 54.9 41.0 2017f 4.2 0.9 5.4 718 -3.6 38.9 31.0 -3.6 52.8 40.0 2018f 3.5 2.9 5.1 760 -3.8 40.3 32.2 -3.8 53.0 38.3 Russia 2016 -0.2 7.1 5.5 495 -3.7 13.5 22.2 1.7 39.1 80.6	3.2
2017f 3.3 1.9 8.3 964 -3.0 53.2 41.4 -0.8 76.8 28.8 2018f 3.0 2.2 8.2 1019 -3.2 53.7 n.a. -1.1 76.7 n.a. 2016 4.8 -1.5 6.0 642 -2.6 37.9 30.9 -2.4 54.9 41.0 2017f 4.2 0.9 5.4 718 -3.6 38.9 31.0 -3.6 52.8 40.0 2018f 3.5 2.9 5.1 760 -3.8 40.3 32.2 -3.8 53.0 38.3 Russia 2016 -0.2 7.1 5.5 495 -3.7 13.5 22.2 1.7 39.1 80.6	2.8
2018f 3.0 2.2 8.2 1019 -3.2 53.7 n.a. -1.1 76.7 n.a.	7.4
Romania 2016 4.8 -1.5 6.0 642 -2.6 37.9 30.9 -2.4 54.9 41.0 2017f 4.2 0.9 5.4 718 -3.6 38.9 31.0 -3.6 52.8 40.0 2018f 3.5 2.9 5.1 760 -3.8 40.3 32.2 -3.8 53.0 38.3 Russia 2016 -0.2 7.1 5.5 495 -3.7 13.5 22.2 1.7 39.1 80.6	6.4
2017f 4.2 0.9 5.4 718 -3.6 38.9 31.0 -3.6 52.8 40.0 2018f 3.5 2.9 5.1 760 -3.8 40.3 32.2 -3.8 53.0 38.3 Russia 2016 -0.2 7.1 5.5 495 -3.7 13.5 22.2 1.7 39.1 80.6	n.a.
2018f 3.5 2.9 5.1 760 -3.8 40.3 32.2 -3.8 53.0 38.3 Russia 2016 -0.2 7.1 5.5 495 -3.7 13.5 22.2 1.7 39.1 80.6	7.4
Russia 2016 -0.2 7.1 5.5 495 -3.7 13.5 22.2 1.7 39.1 80.6	6.8
	6.2
2017f 1.0 4.7 5.3 611 -2.6 14.0 23.6 5.0 31.4 86.0	25.6
	22.4
2018 f 1.5 4.5 5.3 618 -2.4 14.5 22.8 5.5 26.0 98.0	21.3
Ukraine 2016 2.2 13.9 9.0 n.a. -3.0 76.5 36.9 -3.7 131.8 13.6	4.8
2017f 2.0 10.7 9.0 n.a4.0 78.4 35.9 -4.6 125.1 14.5	5.0
2018 f 3.0 7.5 8.5 n.a3.0 73.0 34.6 -3.8 118.2 14.6	5.0
Turkey 2016 2.0 7.6 10.0 n.a2.0 32.0 21.7 -5.2 57.5 27.1	6.5
2017 f 2.0 8.0 10.3 n.a2.5 33.0 26.0 -6.3 66.3 25.7	6.0
2018f 3.5 7.5 10.0 n.a1.8 32.0 n.a4.9 63.5 22.1	

^{*} only for countries included in CEE Weekly, ** Export of goods only, *** FXR - Foreign exchange reserves Source: Thomson Reuters, National Statistics, RBI/Railfeisen RESEARCH



Risk notifications and explanations

Warnings:

- Figures on performance refer to the past. Past performance is not a reliable indicator for future results and the development of a financial instrument, a financial index or a securities service. This is particularly true in cases when the financial instrument, financial index or securities service has been offered for less than 12 months. In particular, this very short comparison period is not a reliable indicator for future results.
- Performance of a financial instrument, a financial index or a securities service is reduced by commissions, fees
 and other charges, which depend on the individual circumstances of the investor.
- The return on an investment in a financial instrument, a financial or securities service can rise or fall due to exchange rate fluctuations.
- Forecasts of future performance are based purely on estimates and assumptions. Actual future performance may
 deviate from the forecast. Consequently, forecasts are not a reliable indicator for future results and the development of a financial instrument, a financial index or a securities service.

Any information and recommendations designated as such in this publication which are contributed by analysts from RBI's subsidiary banks or from Raiffeisen Centrobank ("RCB") are disseminated unaltered under RBI's responsibility.

A description of the concepts and methods used in the preparation of financial analyses is available under: www.raiffeisenresearch.com/concept and methods.

Detailed information on sensitivity analyses (procedure for checking the stability of potential assumptions made in the context of financial analyses) is available under:

www.raiffeisenresearch.com/sensitivity analysis.

Detailed information on recommendations concerning financial instruments or issuers disseminated during a period of 12 month prior to this publication (acc. to Art. 4 (1) i) Commission Delegated Regulation (EU) 2016/958 of 9.3.2016) is available under: https://raiffeisenresearch.com/web/rbi-research-portal/recommendation history

This analysis by Raiffeisen Bank International AG ("RBI") is presented to you by Kathrein Privatbank Aktiengesellschaft. Supervisory authority: Austrian Financial Market Authority FMA, Otto-Wagner-Platz 5, A-1090 Vienna and National Bank of Austria, Josefsplatz 1, 1015 Vienna. Additionally, Raiffeisen Bank International AG is subject to supervision by the European Central Bank (ECB), which ECB undertakes within the Single Supervisory Mechanism (SSM), which consists of the ECB on national responsible authorities (Council Regulation (EU) No 1024/2013).



Bonds

History of short term recommendations (preceding 12 months prior to this publication)

Date	10Y Czech Rep.	10Y Hungary	10Y Poland	10Y Romania	10Y Russia	10Y Turkey
24/02/2017			Hold		Sell	
25/01/2017	Hold	Buy	Buy	Hold	Hold	Hold
24/01/2017			ĺ			
15/12/2016	Hold	Buy	Buy	Hold	Hold	Sell
28/11/2016			T i			
24/11/2016				ĺ	Hold	
21/10/2016	İ		İ			İ
26/09/2016				ĺ		ĺ
23/09/2016	Hold	Hold	Hold	Hold	Buy	Sell
26/08/2016					ĺ	
25/08/2016	Hold	Buy	Hold	Hold	Buy	Sell
29/07/2016	Hold	Buy	Hold	Hold	Buy	Sell
21/07/2016					ĺ	Sell
20/06/2016	Hold	Buy	Hold	Hold	Buy	Buy
31/05/2016	Hold	Buy	Hold	Hold	Buy	Buy
13/05/2016					T I	ľ
26/04/2016	Hold	Buy	Hold	Hold	Hold	Hold
20/04/2016						
30/03/2016				İ	İ	İ
29/03/2016						
24/03/2016	Hold	Buy	Hold	Hold	Hold	Sell
17/03/2016		ľ				

Date	2Y Czech. Rep.	2Y Poland	2Y Russia	2Y Turkey	BG EUROBOND EUR	BY EUROBOND USD
24/02/2017			Sell	1		
25/01/2017	Hold	Hold	Hold	Hold		
24/01/2017				1		Hold
15/12/2016	Hold	Hold	Buy	Sell		
28/11/2016	I			ĺ	Hold	
24/11/2016			Hold			
21/10/2016				[Sell
26/09/2016	1				Buy	
23/09/2016	Hold	Hold	Buy	Sell		
26/08/2016	1					
25/08/2016	Hold	Hold	Buy	Sell		
29/07/2016	Hold	Hold	Buy	Sell	Hold	
21/07/2016	1			Sell		
20/06/2016	Hold	Hold	Buy	Buy	Buy	Hold
31/05/2016	Hold	Hold	Buy	Buy		
13/05/2016	1				Hold	Hold
26/04/2016	Hold	Hold	Hold	Hold	Hold	Hold
20/04/2016	I			1	Buy	Hold
30/03/2016	I			ĺ		Hold
29/03/2016					Buy	Hold
24/03/2016	Hold	Hold	Hold	Sell	Hold	Hold
17/03/2016					Hold	



Date	CZ EUROBOND EUR	HR EUROBOND EUR	HR EUROBOND USD	HU EUROBOND EUR	HU EUROBOND USD	KZ EUROBOND USD
24/02/2017		Buy				
25/01/2017						
24/01/2017						Hold
15/12/2016			Hold			
28/11/2016		Hold				Buy
24/11/2016						
21/10/2016						
26/09/2016		Buy	Sell			
23/09/2016						
26/08/2016						Hold
25/08/2016						
29/07/2016				Hold	Hold	Buy
21/07/2016						
20/06/2016	Hold	Sell	Sell	Buy	Buy	Hold
31/05/2016						
13/05/2016	Hold	Hold	Hold	Hold	Hold	Hold
26/04/2016	Hold	Hold	Hold	Hold	Hold	Hold
20/04/2016	Hold	Hold	Hold	Hold	Hold	Buy
30/03/2016						
29/03/2016	Hold	Hold	Hold	Hold	Hold	Buy
24/03/2016	Hold	Hold	Hold	Hold	Hold	Buy
17/03/2016	Hold	Hold	Hold	Buy	Buy	Buy

Date	LT EUROBOND EUR	LT EUROBOND USD	PL EUROBOND EUR	PL EUROBOND USD	RO EUROBOND EUR	RO EUROBOND USD
24/02/2017	I					
25/01/2017						
24/01/2017	Buy					
15/12/2016	1	Buy			Hold	
28/11/2016	1		Hold		Buy	
24/11/2016	1					
21/10/2016	1					
26/09/2016	1		Buy			
23/09/2016	1					
26/08/2016						
25/08/2016			Hold	Hold		
29/07/2016					Hold	Hold
21/07/2016						
20/06/2016	Hold	Hold	Sell	Sell	Sell	Sell
31/05/2016						
13/05/2016	Hold	Hold	Sell	Sell	Hold	Hold
26/04/2016	Hold	Hold	Sell	Sell	Hold	Hold
20/04/2016	Buy	Hold	Buy	Hold	Hold	Hold
30/03/2016						
29/03/2016	Buy	Hold	Buy	Hold	Hold	Hold
24/03/2016	Hold	Hold	Buy	Buy	Hold	Hold
17/03/2016	Hold	Hold	Buy	Buy	Hold	Hold

Date	RS EUROBOND USD	RU EUROBOND EUR	RU EUROBOND USD	SI EUROBOND EUR	SI EUROBOND USD	SK EUROBOND EUR
24/02/2017						
25/01/2017						
24/01/2017	Hold					
15/12/2016		Hold				
28/11/2016		Sell	Sell		Hold	
24/11/2016						
21/10/2016						
26/09/2016	Buy					
23/09/2016						
26/08/2016	Hold	Hold	Hold	Hold		Hold
25/08/2016						
29/07/2016		Buy	Buy			Sell
21/07/2016						
20/06/2016	Buy	Hold	Hold	Buy	Buy	Hold
31/05/2016						
13/05/2016	Buy	Hold	Hold	Buy	Buy	Hold
26/04/2016	Buy	Hold	Hold	Buy		Hold
20/04/2016	Hold	Hold	Hold	Buy		Hold
30/03/2016						
29/03/2016	Hold	Hold	Hold	Buy		Hold
24/03/2016	Hold	Hold	Hold	Buy		Hold
17/03/2016	Hold	Hold	Hold	Buy		Hold



Date	TR EUROBOND EUR	TR EUROBOND USD	UA EUROBOND USD
24/02/2017		I	
25/01/2017			
24/01/2017		I	
15/12/2016			Sell
28/11/2016	Hold	Hold	Hold
24/11/2016			
21/10/2016	Buy	Buy	Buy
26/09/2016	Hold	Hold	ľ
23/09/2016			
26/08/2016			
25/08/2016			
29/07/2016			
21/07/2016	Sell	Sell	
20/06/2016	Buy	Hold	Hold
31/05/2016			
13/05/2016	Hold	Hold	Hold
26/04/2016	Buy	Buy	Hold
20/04/2016	Buy	Buy	Hold
30/03/2016		ĺ	
29/03/2016	Buy	Buy	Hold
24/03/2016	Buy	Buy	Sell
17/03/2016	Buy	Buy	Sell

Disclaimer Financial Analysis

Responsible for this publication: Raiffeisen Bank International AG ("RBI")

RBI is a credit institution according to §1 Banking Act (Bankwesengesetz) with the registered office Am Stadtpark 9, 1030 Vienna, Austria.

Raiffeisen RESEARCH is an organisational unit of RBI.

Supervisory authority: As a credit institution (acc. to § 1 Austrian Banking Act; Bankwesengesetz) Raiffeisen Bank International AG is subject to the supervision by the Austrian Financial Market Authority (FMA, Finanzmarktaufsicht) and the National Bank of Austria (OeNB, Oesterreichische Nationalbank). Additionally, RBI is subject to the supervision by the European Central Bank (ECB), which undertakes such supervision within the Single Supervisory Mechanism (SSM), which consists of the ECB and the national responsible authorities (Council Regulation (EU) No 1024/2013 - SSM Regulation). Unless set out herein explicitly otherwise, references to legal norms refer to norms enacted by the Republic of Austria.

This document is for information purposes and may not be reproduced or distributed to other persons without RBI's permission. This document constitutes neither a solicitation of an offer nor a prospectus in the sense of the Austrian Capital Market Act (Kapitalmarktgesetz) or the Austrian Stock Exchange Act (Börsegesetz) or any other comparable foreign law. An investment decision in respect of a financial instrument, a financial product or an investment (all hereinafter "product") must be made on the basis of an approved, published prospectus or the complete documentation for such a product in question, and not on the basis of this document.

This document does not constitute a personal recommendation to buy or sell financial instruments in the sense of the Austrian Securities Supervision Act (Wertpapieraufsichtsgesetz). Neither this document nor any of its components shall form the basis for any kind of contract or commitment whatsoever. This document is not a substitute for the necessary advice on the purchase or sale of a financial instrument, a financial product or advice on an investment. In respect of the sale or purchase of one of the above mentioned products, your banking advisor can provide individualised advice suitable for investments and financial products.

This analysis is fundamentally based on generally available information and not on confidential information which the party preparing the analysis has obtained exclusively on the basis of his/her client relationship to a person.

Unless otherwise expressly stated in this publication, RBI deems all of the information to be reliable, but does not make any assurances regarding its accuracy and completeness.

In emerging markets, there may be higher settlement and custody risk as compared to markets with established infrastructure. The liquidity of stocks/financial instruments may be influenced, amongst others, by the number of market makers. Both of these circumstances can result in elevated risk in relation to the safety of investments made in consideration of the information contained in this document.

The information in this publication is current as per the latter's creation date. It may be outdated by future developments, without the publication being changed.

Unless otherwise expressly stated (www.raiffeisenresearch.com/special_compensation), the analysts employed by RBI are not compensated for specific investment banking transactions. Compensation of the author or authors of this report is based (amongst other things) on the overall profitability of RBI, which includes, inter alia, earnings from investment banking and other transactions of RBI. In general, RBI forbids its analysts and persons reporting to the analysts from acquiring securities or other financial instruments of any enterprise which is covered by the analysts, unless such acquisition is authorised in advance by RBI's Compliance Department.

RBI has put in place the following organisational and administrative agreements, including information barriers, to impede or prevent conflicts of interest in relation to recommendations: RBI has designated fundamentally binding confidentiality zones. These are typically units within credit institutions, which are isolated from other units by organisational measures governing the exchange of information, because compliance-relevant information is continuously or temporarily handled in these zones. Compliance-relevant information may fundamentally not leave a confidentiality zone and is to be treated as strictly



confidential in internal business operations, including interaction with other units. This does not apply to the transfer of information necessary for usual business operations. Such transfer of information is limited, however, to what is absolutely necessary (need-to-know principle). The exchange of compliance-relevant information between two confidentiality zones may only occur with the involvement of the Compliance Officer.

SPECIAL REGULATIONS FOR THE UNITED KINGDOM OF GREAT BRITAIN AND NORTHERN IRELAND (UK):

This document does not constitute either a public offer in the meaning of the Austrian Capital Market Act (Kapitalmarktgesetz; hereinafter "KMG") nor a prospectus in the meaning of the KMG or of the Austrian Stock Exchange Act (Börsegesetz). Furthermore, this document does not intend to recommend the purchase or the sale of securities or investments in the meaning of the Austrian Supervision of Securities Act (Wertpapieraufsichtsgesetz). This document shall not replace the necessary advice concerning the purchase or the sale of securities of investments kindly contact your RAIFFEISENBANK. This publication has been either approved or issued by RBI in order to promote its investment business. Raiffeisen Bank International AG ("RBI"), London Branch is authorised by the Austrian Financial Market Authority and subject to limited regulation by the Financial Conduct Authority ("FCA"). Details about the extent of its regulation by the FCA are available on request. This publication is not intended for investors who are Retail Customers within the meaning of the FCA rules and shall therefore not be distributed to them. Neither the information nor the opinions expressed herein constitute or are to be construed as an offer or solicitation of an offer to buy (or sell) investments. RBI may have affected an Own Account Transaction within the meaning of FCA rules in any investment mentioned herein or related investments and/or may have a position or holding in such investments as a result. RBI may have been, or might be, acting as a manager or co-manager of a public offering of any securities mentioned in this report or in any related security.

SPECIFIC RESTRICTIONS FOR THE UNITED STATES OF AMERICA AND CANADA: This document may not be transmitted to, or distributed within, the United States of America or Canada or their respective territories or possessions, nor may it be distributed to any U.S. person or any person resident in Canada, unless it is provided directly through RB International Markets (USA) LLC ("RBIM"), a U.S. registered broker-dealer, and subject to the terms set forth below.

SPECIFIC INFORMATION FOR THE UNITED STATES OF AMERICA AND CANADA: This research document is intended only for institutional investors and is not subject to all of the independence and disclosure standards that may be applicable to research documents prepared for retail investors. This report was provided to you by RB International Markets (USA) LLC (RBIM), a U.S. registered broker-dealer, but was prepared by our non-U.S. affiliate Raiffeisen Bank International AG (RBI). Any order for the purchase or sale of securities covered by this report must be placed with RBIM. You can reach RBIM at 1177, Avenue of the Americas, 5th Floor, New York, NY 10036, phone +1 212-600-2588. This document was prepared outside the United States by one or more analysts who may not have been subject to rules regarding the preparation of reports and the independence of research analysts comparable to those in effect in the United States. The analyst or analysts who prepared this research (i) are not registered or qualified as research analysts with the Financial Industry Regulatory Authority ("FINRA") in the United States, and (ii) are not allowed to be associated persons of RBIM and are therefore not subject to FINRA regulations, including regulations related to the conduct or independence of research analysts.

The opinions, estimates and projections contained in this report are those of RBI only as of the date of this report and are subject to change without notice. The information contained in this report has been compiled from sources believed to be reliable by RBI, but no representation or warranty, express or implied, is made by RBI or its affiliated companies or any other person as to the report's accuracy, completeness or correctness. Securities which are not registered in the United States may not be offered or sold, directly or indirectly, within the United States or to U.S. persons (within the meaning of Regulation S under the Securities Act of 1933 ["the Securities Act"]), except pursuant to an exemption under the Securities Act. This report does not constitute an offer with respect to the purchase or sale of any security within the meaning of Section 5 of the Securities Act and neither shall this report nor anything contained herein form the basis of, or be relied upon in connection with, any contract or commitment whatsoever. This report provides general information only. In Canada it may only be distributed to persons who are resident in Canada and who, by virtue of their exemption from the prospectus requirements of the applicable provincial or territorial securities laws, are entitled to conduct trades in the securities described herein.

EU REGULATION NO 833/2014 CONCERNING RESTRICTIVE MEASURES IN VIEW OF RUSSIA'S ACTIONS DESTABILISING THE SITUATION IN UKRAINE

Please note that research is done and recommendations are given only in respect of financial instruments which are not affected by the sanctions under EU regulation no 833/2014 concerning restrictive measures in view of Russia's actions destabilising the situation in Ukraine, as amended from time to time, i.e. financial instruments which have been issued before 1 August 2014.

We wish to call to your attention that the acquisition of financial instruments with a term exceeding 30 days issued after 31 July 2014 is prohibited under EU regulation no 833/2014 concerning restrictive measures in view of Russia's actions destabilising the situation in Ukraine, as amended from time to time. No opinion is given with respect to such prohibited financial instruments.

INFORMATION REGARDING THE PRINCIPALITY OF LIECHTENSTEIN: COMMISSION DIRECTIVE 2003/125/EC of 22 December 2003 implementing Directive 2003/6/EC of the European Parliament and of the Council as regards the fair presentation of investment recommendations and the disclosure of conflicts of interest has been incorporated into national law in the Principality of Liechtenstein by the Finanzanalyse-Marktmissbrauchs-Verordnung.

If any term of this Disclaimer is found to be illegal, invalid or unenforceable under any applicable law, such term shall, insofar as it is severable from the remaining terms, be deemed omitted from this Disclaimer. It shall in no way affect the legality, validity or enforceability of the remaining terms.



Imprint

Information requirements pursuant to the Austrian E-Commerce Act

Raiffeisen Bank International AG

Registered Office: Am Stadtpark 9, 1030 Vienna Postal address: 1010 Vienna, POB 50

Phone: +43-1-71707-0 Fax: + 43-1-71707-1848

Company Register Number:

FN 122119m at the Commercial Court of Vienna

VAT Identification Number:

UID ATU 57531200

Austrian Data Processing Register:

Data processing register number (DVR): 4002771

S.W.I.F.T.-Code:

RZBA AT WW

Supervisory Authorities:

As a credit institution (acc. to § 1 Austrian Banking Act; Bankwesengesetz) Raiffeisen Bank International AG is subject to the supervision by the Austrian Financial Market Authority (FMA, Finanzmarktaufsicht) and the National Bank of Austria (OeNB, Oesterreichische Nationalbank). Additionally, RBI is subject to the supervision by the European Central Bank (ECB), which undertakes such supervision within the Single Supervisory Mechanism (SSM), which consists of the ECB and the national responsible authorities (Council Regulation (EU) No 1024/2013 - SSM Regulation). Unless set out herein explicitly otherwise, references to legal norms refer to norms enacted by the Republic of Austria.

Membership:

Austrian Federal Economic Chamber, Federal Bank and Insurance Sector, Raiffeisen Association

Statement pursuant to the Austrian Media Act

Publisher and editorial office of this publication

Raiffeisen Bank International AG Am Stadtpark 9, A-1030 Vienna

Media Owner of this publication

Raiffeisen RESEARCH – Verein zur Verbreitung von volkswirtschaftlichen Analysen und Finanzmarktanalysen Am Stadtpark 9, A-1030 Vienna

Executive Committee of Raiffeisen RESEARCH – Verein zur Verbreitung von volkswirtschaftlichen Analysen und Finanzmarktanalysen:

Mag. Peter Brezinschek (Chairman), Mag. Helge Rechberger (Vice-Chairman)

Raiffeisen RESEARCH – Verein zur Verbreitung von volkswirtschaftlichen Analysen und Finanzmarktanalysen is constituted as state-registered society. Purpose and activity are (inter alia), the distribution of analysis, data, forecasts and reports and similar publications related to the Austrian and international economy as well as financial markets.

Basic tendency of the content of this publication

- Presentation of activities of Raiffeisen Bank International AG and its subsidiaries in the area of conducting analysis related to the Austrian and international economy as well as the financial markets.
- Publishing of analysis according to various methods of analyses covering economics, interest rates and currencies, government and corporate bonds, equities as well as commodities with a regional focus on the euro area and Central and Eastern Europe under consideration of the global markets.



Editor: Elena ROMANOVA, RBI Vienna

Producer of this publication

Raiffeisen Bank International AG Am Stadtpark 9, A-1030 Vienna

Creation time of this publication: 17/03/2017 12:21 PM (CET) First Dissemination of this publication: 17/03/2017 12:22 PM (CET)



Raiffeisen Bank International AG (Raiffeisen RESEARCH Team) Global Head of Research: Peter BREZINSCHEK							
Market Strategy / Quant Research	Research Sales and Operations (RSOP)	Economics / Fixed Income / FX Research	Equity Company Research				
Valentin HOFSTÄTTER	Werner WEINGRABER	Gunter DEUBER	Connie GAISBAUER				
Judith GALTER	Birgit BACHHOFNER	Jörg ANGELE	Aaron ALBER				
Christian HINTERWALLNER	Björn CHYBA	Wolfgang ERNST	Hannes LOACKER				
Thomas KEIL	Silvia DUSEK	Stephan IMRE	Johannes MATTNER				
Christoph KLAPER	Kathrin KORINEK	Lydia KRANNER	Christine NOWAK				
Stefan MEMMER	Andreas MANNSPARTH	Patrick KRIZAN	Leopold SALCHER				
Nina NEUBAUER-KUKIC	Aleksandra SREJIC	Matthias REITH	Christoph VAHS				
Andreas SCHILLER	Marion STADLER	Elena ROMANOVA					
Robert SCHITTLER	Martin STELZENEDER	Andreas SCHWABE	Credit Company Research				
Stefan THEUßL	Arno SUPPER	Gintaras SHLIZHYUS	Jörg BAYER				
	Marion WANNENMACHER	Gottfried STEINDL	Ruslan GADEEV				
Retail Research Manager		Martin STELZENEDER	Eva-Maria GROSSE				
Veronika LAMMER			Michael HELLER				
Helge RECHBERGER			Martin KUTNY				
			Werner SCHMITZER				
			Jürgen WALTER				

AO Raiffeisenbank (RU)	RAIFFEISEN BANK S.A. (RO)	Raiffeisen Bank Zrt. (HU)	Raiffeisenbank Austria d.d. (HR)
Anastasia BAYKOVA	Catalin DIACONU	Gergely PALFFY	Nada HARAMBASIC-NEREAU
Sergey GARAMITA	Ionut DUMITRU	Zoltán TÖRÖK	Elizabeta SABOLEK-RESANOVIC
Stanislav MURASHOV	Silvia ROSCA	Levente BLAHÓ	Ana TURUDIC
Anton PLETENEV	Nicolae COVRIG		Tomislava UJEVIC
Irina ALIZAROVSKAYA		Raiffeisen Bank dd Bosna i Hercegovina	Zrinka ZIVKOVIC-MATIJEVIC
Natalia KOLUPAEVA	Raiffeisen Bank Aval (UA)	Ivona ZAMETICA	
Fedor KORNACHEV	Sergii DROBOT	Srebrenko FATUSIC	Raiffeisenbank Bulgaria (BG)
Sergey LIBIN			Emil KALCHEV
Andrey POLISCHUK	Raiffeisen Bank Kosovo (KS)	Raiffeisen POLBANK (PL)	
Denis PORYVAY		Mateusz Namysl	Raiffeisenbank a.s. (CZ)
Rita TSOVYAN	Raiffeisen Bank Sh.A. (AL)	Aleksandra PIKALA	Michal BROZKA
Konstantin YUMINOV	Joan CANAJ	Pawel RADWANSKI	Helena HORSKA
	Valbona GJEKA	Wojciech STEPIEN	Monika JUNICKE
Priorbank (BY)		Dorota STRAUCH	Lenka KALIVODOVA
Natalya CHERNOGOROVA			Daniela MILUCKA
Vasily PIROGOVSKY		Raiffeisen banka a.d. Beograd (RS)	
		Ljiljana GRUBIC	Tatra banka, a.s. (SK)
			Tibor LORINCZ
			Robert PREGA
			Boris FOJTIK
			Juraj VALACHY