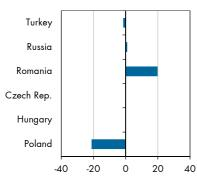


5y USD CDS (bp change over wtd)



Source: Bloomberg, RBI/Raiffeisen RESEARCH

Market snapshot

	curr.*	Jun-16	Sep-16	Dec-16
Poland			оор . с	200.0
EUR/PLN	4.35	4.35	4.30	4.30
Key rate	1.50	1.50	1.50	1.50
10y bond	2.9	3.4		3.5
Hungary				
EUR/HUF	310.5	315	315	320
Key rate	1.35	1.00	1.00	1.00
10y bond	3.3	3.2	3.3	3.4
Czech Rep.				
EUR/CZK	27.1	27.0	27.0	27.0
Key rate	0.05	0.05	0.05	0.05
10y bond	0.4	0.8	0.9	1.1
Romania				
EUR/RON	4.46	4.45	4.40	4.40
Key rate	1.75	1.75	1.75	1.75
10y bond	3.4	3.9	4.0	4.1
Croatia				
EUR/HRK	7.63	7.55	7.60	7.65
10y bond	3.7	3.9	3.9	3.9
Russia				
USD/RUB	<i>7</i> 5.1	80.0	<i>7</i> 5.0	70.0
Key rate	11.00	11.00	11.00	11.00
10y bond	9.7	10.4	10.5	10.2
Turkey				
USD/TRY	2.93	3.00	2.95	3.10
Key rate	7.50	8.50	9.50	9.50
10y bond	10.5	10.7	10.3	10.0
EUR/USD	1.10	1.03	1.01	1.01

Currencies per 1 EUR

Content

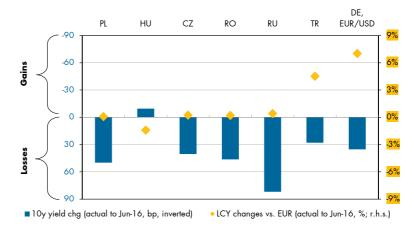
Focus on	p. 2
Data releases, country coverage	p. 3
Monetary policy, money markets	p. 6
FX markets	p. 7
Local currency bond markets	p. 8 – 9
Eurobond market overview	p. 10
Ratings, main macro forecasts	p. 11

Highlights

The highlights of the past week were the monetary council meetings in Hungary and Turkey. Whereas there were no immediate surprises with respect to changes in interest rates, there was a strong remark by the Hungarian Central Bank (MNB) on further monetary policy easing measures. Meanwhile, the Croatian government has presented the guidelines for fiscal policy from 2016-2018 this week. The government targets a fiscal deficit at 3% of GDP which is definitely positive. However, we are still missing strong expenditure side adjustments and structural policy measures. Hence, we would like to see more ambitious and credible reforms, although the market currently likes the increasing turn to fiscal reality on behalf of the newly elected Croatian government. A strong call for a balanced budget also continues to support the current positive market assessment of Hungarian sovereign risk. Therefore, we are currently revising downwards our debt metric projections for both 2016 and 2017. All this supports our expectations for Hungary's return to the investment grade club in the next few months. Moreover, the mentioned confirmation for our long-held call for more easing in Hungary - including the possible return to conventional rate cuts once unconventional tools prove not sufficient in supporting lending activity and further bull flattening of the LCY yield curve - continues to support HGBs. However, on the medium-term (6-9 months) some cautiousness seems warranted due to our EUR/ HUF outlook (see our "Focus on" coverage on page 2). Next week the highlights will be PMI releases for February. They should indicate a continuation of robust growth (with the exception of Russia and probably Turkey). Additionally CPI data releases in Poland (Monday) and Russia (Friday) will likewise be watched closely by the markets. Then again important data releases out of established markets (ISM and nonfarm payrolls in the US) should dominate the news-flow next week.

Financial analyst: Gunter Deuber, RBI Vienna

Expected changes from today until June 2016



Gains/losses on bonds refer to principal; Source: Bloomberg, RBI/Raiffeisen RESEARCH

Data highlights upcoming week

	• • •						
Date	Indicator	Period	est.	High	Mean	Low	Prev.
29-Feb	PL: CPI, % yoy	Feb	-0.7	-0.4	-0.7	-0.7	-0.7
01-Mar	PL: PMI, points	Feb	51.3	51.3	50.5	50.3	50.9
01-Mar	RU: PMI, points	Feb	n.a.	n.a.	n.a.	n.a.	49.8
04-Mar	RU: CPI, % yoy	Feb	n.a.	8.5	8.5	8.3	9.8

Source: Bloomberg, RBI/Raiffeisen RESEARCH

^{*} prices as of 26 February 2016, 09:54 a.m. CET; Source: Thomson Reuters, RBI/Raiffeisen RESEARCH



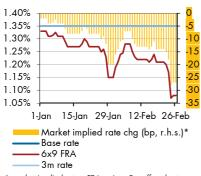
Focus on Hungary: Return to conventional easing increasingly likely

Recent HUF outperformance



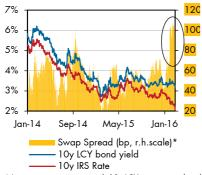
EUR/PLN 5y high: 4.57; 5y low: 3.91 EUR/HUF 5y high: 322.6; 5y low: 262.3 Source: Bloomberg, RBI/Raiffeisen RESEARCH

FRA market intensified rate cut bets



* market implied rates: FRAs minus 3m offered rate last data point: 22-Dec-15 Source: Bloomberg, RBI/Raiffeisen RESEARCH

HGBs to drive ASW spread down



* Interest rate swaps; spread: 10y LCY government bond yield minus 10y IRS rate (bp) Source: Bloomberg, RBI/Raiffeisen RESEARCH In accordance with global central banks the MNB has introduced ultra-loos monetary conditions in recent years aimed at supporting the economic and lending activity. A weaker EUR/HUF exchange rate is, at the same time, a welcomed consequence in order to help the export sector and reduce FX government debt. Apart from interest rate cuts to historical lows, a material overhaul of the monetary policy (MP) toolkit was implemented flanked by a bundle of unconventional easing measures. Moreover, the outcome of the latest rate setting meeting increased the chances that the bank will resort on further rate cuts in the next few months. Based on the communiqué following this week's rate setting meeting and supplementary comments from deputy governor Nagy the day after, the lowering of o/n deposit rates seems to be the most likely attempt by the MNB to further loosen MP. This maneuver should, however, neither prove sufficient to help reflation (considerable downward revision to CPI expected in March's inflation report), weaken the HUF, nor boost lending activity and reduce the government's refinancing costs. That said we would expect the MNB to resort on conventional MP easing via the key rate as Q2 progresses, especially if ECB fulfills expectations at its March meeting (with likely slow-down in Fed hikes completing the dovish central bank backdrop).

In terms of HUF implications (for more details please read our Special sent out Thursday 25 February 2016) the dovish global central bank backdrop as well as the likely return of Hungary to the investment grade club are HUF-positive factors. These phases of HUF strength, however, should be rather short-lived as the MNB would counterbalance any noteworthy HUF appreciation closer towards EUR/HUF 300 (recent verbal interventions also triggered short-term HUF weakening). That said we would see the forint remaining in last year's preferred trading range of 310-315 against EUR. Looking further ahead, we would project a gradual HUF weakening trend. But given our baseline assumptions (no hard landing in China, oil price recovery etc.) we would expect this trend to be rather smooth for the coming quarters. At the same time, we would see only very limited appreciation potential for EUR/HUF with MNB easing outweighing the healthy local fundamentals.

In Eurobond market we expect Hungary to hold good appeal for investors despite its relatively tight spread valuations. In our view one-notch rating upgrade would be almost imminent while the market could continue positive re-assessment of Hungary's story based on the improved fundamentals and strong international liquidity. Although Hungary is rated BB/Ba1 with positive outlooks by Fitch and Moody's respectively its CDS implied rating translates into a BBB-/positive. So far, tactically for a portfolio investor, we could recommend Hungary as a short-term buy while long-term it would be a hold.

Against all this, there is little reason to not recommend buy-into the Hungarian local debt market. The resilience of the market to regional shocks such as New Year's broad-based EM jitters or repricing of Polish sovereign risks last year are signs for a fairly stable sentiment towards the country. Although outflows from the country's debt market continue at a moderate pace, this is welcomed by policy-makers in order to further reduce the share of non-residents in HGB holdings. For-eigners' liquidations are thereby absorbed by local banks – helped by MNB IRS facilities etc. – and the retail segment. The latter – rising like a phoenix in the past two years – makes up around 20% of outstanding HUF debt in the meantime and serves as another stabilising factor (please find more in CEE debt Market Strategy released Thursday 25 February 2016).

Financial analysts: Wolfgang Ernst, CEFA, Stephan Imre, RBI Vienna



Data releases and country coverage

This week, previous week: key data releases

Indicator	Period	Actual	Forecast	Prev.	Indicator	Peri- od	est.	High	Mean	Low	Prev.
Tuesday, 23 February					Monday, 29 February						
PL: Unemployment rate, %	Jan	10.3	10.2	9.8	PL: GDP, % yoy final	Q4	n.a.	n.a.	n.a.	n.a.	3.9
HU: Key rate, %	Feb	1.35	1.35	1.35	PL: CPI, % yoy	Feb	-0.7	-0.4	-0.7	-0.7	-0.7
CZ: PPI, % yoy	Jan	-3.4	-2.2	-2.9	RS: Retail sales, % yoy	Jan	n.a.	n.a.	n.a.	n.a.	5.4
RS: CPI, % yoy	Jan	2.4	n.a.	1.5	RS: Industrial output, % yoy	Jan	n.a.	n.a.	n.a.	n.a.	11.0
HR: Unemployment rate, % yoy	Jan	18.5	n.a.	1 <i>7</i> .9	RS: GDP, % yoy nsa final	Q4	n.a.	n.a.	n.a.	n.a.	2.2
TR: Key rate, %	Feb	7.50	7.50	7.50	SI: CPI, % yoy	Feb	n.a.	n.a.	n.a.	n.a.	-0.5
Wednesday, 24 February					SI: Retail sales, % yoy	Jan	n.a.	n.a.	n.a.	n.a.	0.2
HR: CPI, % yoy	Jan	-0.8	n.a.	-0.6	Tuesday, 1 March						
UA: Industrial output, % yoy	Jan	-1 <i>.7</i>	n.a.	-2.1	CZ: PMI, points	Feb	n.a.	n.a.	n.a.	n.a.	56.9
Thursday, 25 February					HU: PMI, points	Feb	n.a.	n.a.	n.a.	n.a.	53.0
RS: PPI, % yoy	Jan	0.3	n.a.	0.7	PL: PMI, points	Feb	51.3	51.3	50.5	50.3	50.9
Friday, 26 February					RU: PMI, points	Feb	n.a.	n.a.	n.a.	n.a.	49.8
HU: Unemployment rate, %	Jan	6.2	6.3	6.2	TR: PMI, points	Feb	n.a.	n.a.	n.a.	n.a.	50.9
HR: GDP, % yoy	Q4	1.6	2.6	2.8	Thursday, 3 March						
SI: GDP, % yoy	Q4	3.3	n.a.	2.6	HU: Retail sales, % yoy	Jan	4.0	n.a.	n.a.	n.a.	4.5
					HU: Trade balance, EUR mn final	Dec	n.a.	n.a.	n.a.	n.a.	687.0
					RO: Retail sales, % yoy	Jan	n.a.	n.a.	n.a.	n.a.	13.0
					UA: Key rate, %	Mar	n.a.	n.a.	n.a.	n.a.	22.00
					SK: Retail sales, % yoy	Jan	n.a.	n.a.	n.a.	n.a.	2.7
					TR: CPI, % yoy	Feb	n.a.	9.7	9.4	8.7	9.6
					Friday, 4 March						
					CZ: GDP, % yoy	Q4	n.a.	n.a.	n.a.	n.a.	3.9
					HR: GDP, % yoy final	Q4	n.a.	n.a.	n.a.	n.a.	2.8
					RU: CPI, % yoy	Feb	n.a.	8.5	8.5	8.3	9.8

Source: Bloomberg, RBI/Raiffeisen RESEARCH

Croatia (HR) – The busy week in terms of important macroeconomic releases was mostly in line with our expectations. Inflation data published for January confirmed the trend of negative CPI and PPI growth rates (-0.8 yoy and -3.4% yoy) primarily as a result of imported deflationary pressures, but also the still weak domestic demand. The latter is largely a reflection of unfavourable labour market conditions, which strongly correlate with common seasonal movements (registered unemployment rose to 18.5% in January). However, today's preliminary GDP data for Q4 15 will attract attention. The positive economic recovery trend is expected to continue in the forthcoming period as well. According to the medium-term economic and fiscal policy guidelines adopted at yesterday's Government session, real GDP growth in 2016 is set at +2.0%. The biggest contribution to economic growth is expected to come from domestic demand, primarily through household consumption. Due to the projected fiscal adjustment, i.e. lowering the consolidated general government deficit to 3% of GDP in 2016, the government's contribution to GDP growth could be neutral. A key incentive for GFCF growth is expected to come from increasing the absorption of EU funds, while a slightly positive contribution is predicted from net exports over the three-year forecast period. Although the macroeconomic and fiscal figures presented look realistic, they do not represent a significant turnaround. Once again we bemoan the lack of stronger expenditure adjustment and structural policy measures. Still, as one of the Government's aims is to increase potential GDP and stabilise the public debt to GDP ratio, we do not rule out the Government starting with structural measures as soon as it identifies real possibilities and defines clear goals.

Financial analyst: Tomislava Ujevic (+385 1 6174 606), Raiffeisenbank Austria d.d., Zagreb

Czech Republic (CZ) – Surprisingly, Czech producer prices dropped 1.6% month-on-month while the market expected only 0.4% mom. The year-on-year decline of the PPI accelerated to -3.4% from -2.9% in December. Although we could blame volatile energy prices once again, this is another reason to expect only a slow return of inflation into the Czech economy. Next week we will be monitoring the Czech PMI result for February. After an unexpectedly strong PMI reading for January (56.9), we expect a correction to 55.5 points. The second GDP release for Q4 2015 will explain the economic deceleration by the end of the year. Nevertheless, the statistical office has already indicated a strong influence of extraordinary technical events in the energy sector and chemical industry, so the effect of the data release on the market should be limited.

Financial analyst: Michal Brozka (+420 234 401 498), Raiffeisenbank a.s., Prague



Hungary (HU) – The NBH softened its stance on rate cuts, but still seemingly prefers to use unconventional tools if CPI outlook deteriorates or HUF appreciation lasts longer than anticipated during coming months. The latest statements at the rate decision and MPC member's comments together convinced market participants that a restart of the rate-cutting-cycle is a real scenario. Unconventional tools, such as alteration of the interest rate corridor, does not seem too effective since liquidity held in o/n deposit facility cannot increase money supply (and thus generate inflation or weaker HUF) besides the poor credit demand in Hungary. So we expect the MNB to use the benchmark rate (cutting from 1.35% to 1.00%) as an efficient tool in the end, especially because we continue to believe that March rating revisions (with likely positive outcome) and ECB together will result in an appreciation pressure for HUF. EUR/HUF came back to levels around 310 from 307 during the week as expectations for tightening carry increased. The FRA curve also followed, pricing in further cuts in the key rate. On a 6-12 months horizon forward rates declined 13bp (1.08-1.09%), indicating 25bp reduction.

Financial analyst: Gergely Palffy (+36 1 484 4313), Raiffeisen Bank Zrt., Budapest

Poland (PL) – Last week featured no major data publications with the highlight being a labour market release. In line with estimates from the Labour Ministry, the unemployment rate increased in January from 9.8% to 10.3%, but this is a seasonal effect. So in March or April we expect the indicator will return to its downtrend and fall below 9% later in the year. Another piece of labour data – BAEL statistics – portrayed the labour market in a good light. The unemployment rate calculated with this data (which covers people actually looking for a job, not just those registered in labour offices) fell in Q4 2015 to 6.9%, 1.2pp less than a year earlier. Furthermore, the growth in new job posts accelerated, boosting employment by 1.6% yoy, with an acceleration of growth mainly in the services sector. At the same time, the number of vacancies increased on a yearly basis by over 24%, while the number of people seeking to change their job dropped by 50%, suggesting increased safety of employment. Next week will only feature the PMI reading for February. After a surprising and hefty drop in January by 1.2pp to 50.9 points we now expect a minor increase to 51.3 points, with risks on the downside due to weak confidence indices from Germany recently.

Financial analyst: Dorota Strauch, CFA (+48 6 092 0663), Raiffeisen Polbank, Warsaw

Romania (RO) – On Wednesday (24 February), the Ministry of Finance (MoF) borrowed EUR 0.5 bn through the issuance of a EUR-denominated T-bond issued on the domestic market. The auction was very good with applications exceeding EUR 1 bn, and resulted in an average yield of 1%. This issuance was the first step in rolling over a EUR-denominated T-bond of EUR 1.6 bn, which matured on 26 February. According to the MoF's release, the success of this week's EUR T-bond issuance means the MoF is considering reopening it in March as well. According to the comments made by Governor Isarescu, cited by Bloomberg and Reuters, the monetary policy stance could be tightened sooner than expected as a response to the increase in inflation. The Governor said that the monetary tightening could be launched through narrowing the symmetrical corridor of interest rates, rather than through raising the key interest rate. Monetary tightening will take place provided it does not result in leu appreciation pressures. The most important macroeconomic release for the forthcoming week is retail sales for January (3 March), which should provide some insight into private consumption at the beginning of 2016.

Financial analyst: Silvia Rosca (+40 799 718 083), Raiffeisen BANK S.A., Bucharest

Russia (RU) – The CBR intends to limit banking exposure to the FX risks of banks starting from 1 April (both for assets and liabilities). The increase in planned payments to the obligatory reserve fund for foreign currency deposits is designed to synchronise it with the initiative to increase risk weightings for some FX assets (corporate loans and securities). Increased deductions means lower interest rates on foreign currency deposits from the banks (all other conditions being equal), which discourages savings in foreign currency. The aim is to reduce the foreign currency liabilities of banks, but it will happen very slowly and only for new assets / liabilities (from 1 April 2016). The Central Bank wants to prevent the dollarization of economic agents amidst volatile rouble conditions by reducing rates. Since FX assets (corp sec.) with higher RWs are still much more attractive than RUB assets in terms of RoRWA, we do not expect banks to start selling FX debt securities. FX loans are likely to be priced at higher rates, so some companies may decide to borrow in RUB instead of USD and then buy USD with hedges or without. FX deposit rates at large banks are already close to zero (0.5-1.5% p.a.), which means a further reduction is unlikely to lead to withdrawals and conversions into RUB. The overall effect for RUB is therefore neutral to negative.

Financial analyst: Denis Poryvay (+7 495 221-9843), AO Raiffeisenbank, Moscow

Serbia (RS) – The early parliamentary elections have not yet been scheduled given the hectic Parliament agenda regarding the adoption of several laws relating to public company privatisations/restructurings and the ongoing International Monetary Fund (IMF) visit, which will be wrapped up today. The news is that the United Pensioners' Party of Serbia (PUPS), currently part of the ruling SNS-SPS-PUPS coalition, will leave the Socialist Party of Serbia (SPS)-led camp and try to find its way into the camp led by Prime Minister Aleksandar Vucic's Serbian Progressive Party (SNS) in the pre-election campaign.



It is too early to say whether this move will affect the new cabinet formation, and whether the SNS will/could form a cabinet without coalition support. More clarity in this respect can be expected next week when we reckon the election date will finally be released.

The IMF is currently focusing on 10 strategic companies that enjoy the state's protection until 31 May, with no deadline extension this time. The government is also working on this topic as the Parliament has just adopted the new law on public companies, incorporating the improvement in public company management proficiency. Furthermore, despite the management agreement signed last year with Dutch -registered HPK Engineering, the government intends to invite bids soon for state-owned steel maker Zelezara Smederevo to see whether there are interested suitors or whether talks with the Chinese partner will continue.

Local newspapers write that a Chinese state-owned mining company has sent a letter of interest regarding a strategic partnership with state copper mining and smelting company Rudarsko-Topionicarski Basen (RTB). The Russian company also sent a letter of intent to forge a strategic partnership with RTB. Meanwhile, US-based worldwide management consulting firm McKinsey & Company, which is working on a diagnostic study of RTB, will propose two or three strategic scenarios to the government as possible solutions for the ailing copper miner.

Next week the Statistical Office will publish GDP and unemployment for 2015. The office estimates that GDP will come in at 0.8% yoy after the recession in 2014 (-1.8% yoy) supported by investments and exports. We assume that the unemployment rate will have stabilised at the Q3 2015 level (16.7%). Furthermore, we do not expect much from the industrial production release for January 2016 given the prolonged holiday season.

After the empty auction calendar this week, Public Debt Management will auction Ministry of Finance T-bills (6m RSD 3 bn) on 3 March. The last auction (early December 2015) produced a significant yield fall (-85bp) to 3.25%. We assume there is still room for more downward corrections given that the 6M has been converging towards the 1w reverse repo rate (currently 2.53%).

Financial analyst: Ljiljana Grubic (+381 11 2207178), Raiffeisenbank a.d., Belgrade

Slovenia (SI) – In primary markets Slovenia's government sold EUR 1.5 bn of a 2.25% rate Eurobond due on 3 March 2032 bond. Investor demand was not overly high with the books closing at only EUR 1.75 bn while we would blame the modest interest on the long duration of the bond which could be less comfortable for some money accounts in the environment of less stable EM risk. The market pricing of the new issue went at +145bp over Midswaps (MS) which translates into a 2.338% yield and could look a bit tight taking into account the very long duration of the new bond. However, formerly the absence of true long benchmark on Slovenia's sovereign Eurobond curve should help to lure investors into the new 32s so we perceive the placement as moderately positive and would recommend it for a portfolio investor seeking spread pick up over EU peripherals, i.e. Italy. Fundamentally we see Slovenia as improving sovereign credit with the possibility of the rating upgrade from at least two of three rating agencies and largely stabilized fiscal accounts ensuring the reduction of public debt going forward. In this regard we would expect Moody's to upgrade Slovenia from Baa3 to Baa2 in a 12m perspective and, potentially, to Baa1 in a 24-month perspective. Meanwhile S&P and Fitch rate Slovenia A- and BBB+ respectively with positive outlook which also could be a good indication of future possible rating direction of the country. In the past, of three major rating agencies Moody's was taking much more conservative stance on Slovenia compared to the competition.

Financial analyst: Gintaras Shlizhyus (+43 1 71707 1343), RBI Vienna



Monetary policy and money markets overview

CEE key interest and money markets outlook

Poland	curr.*	Jun-16	Sep-16	Dec-16	5y high	5y low
Key interest rate (%, eop)	1.50	1.50	1.50	1.50	4.75	1.50
3m money market rate (%, eop)	1.58	1.70	1.71	1.75	5.04	1.55
6m money market rate (%, eop)	1.74	1.75	1.76	1.83	5.07	1.56
Hungary						
Key interest rate (%, eop)	1.35	1.00	1.00	1.00	7.00	1.35
3m money market rate (%, eop)	1.35	1.05	1.05	1.05	7.65	1.35
6m money market rate (%, eop)	1.34	1.15	1.15	1.15	7.93	1.34
Czech Republic						
Key interest rate (%, eop)	0.05	0.05	0.05	0.05	0.75	0.05
3m money market rate (%, eop)	0.28	0.30	0.30	0.30	1.25	0.28
6m money market rate (%, eop)	0.36	0.40	0.45	0.50	1.58	0.36
Romania						
Key interest rate (%, eop)	1.75	1.75	1.75	1.75	6.25	1.75
3m money market rate (%, eop)**	0.75	1.60	1.75	1.80	6.20	0.54
6m money market rate (%, eop)**	1.02	1.65	1.80	1.85	6.40	0.73
Russia						
Key interest rate (%, eop)	11.00	11.00	11.00	11.00	17.00	5.50
3m money market rate (%, eop)	11.94	11.80	11.60	11.80	29.93	3.75
6m money market rate (%, eop)	12.08	11.90	11.70	11.90	30.31	4.12
Turkey						
Key interest rate (%, eop)	7.50	8.50	9.50	9.50	10.00	4.50
3m money market rate (%, eop)	11.97	12.10	11.60	11.10	12.15	4.74
6m money market rate (%, eop)	12.02	12.15	11.70	11.20	12.48	5.12
Benchmark key rates (% eop)	curr.*	Jun-16	Sep-16	Dec-16	5y high	5y low
ECB key interest rate (% eop)	0.05	0.05	0.05	0.05	1.50	0.05
Fed key interest rate (% eop)	0.38	0.75	1.00	1.50	0.40	0.01
			OFT 44		-	

^{*} Bid rates (for Hungary ask rates) as of 26 February 2016, 09:27 a.m. CET; ** under revision Source: Bloomberg, RBI/Raiffeisen RESEARCH

Central bank watch

NBP remains neutral balancing between promising economic activity and stuttering reflation dynamics. Since new MPC seems not that dovish as feared, we foresee stable base rate as opposed to FRA market pricing. NBP liftoff expected only as early as Q3 2017. However, we do not exclude unconventional MP easing measures including further bond-market-friendly measures.

Hungary (MNB) Last rate setting strengthens case for MNB to return to conventional easing measures. Apart from unconventional measures, MNB likely to resort on o/n deposit cut, but finally also key rate cut since alternative measures should not prove sufficent to reflate/boost lending/bull flatten HGB curve. Accommodative global CB backdrop, including unwelcomed HUF strength a support to our call.

Czech Republic (CNB)

Exit from FX intervention regime – introduced for keeping CZK above the floor of EUR/CZK 27.00 – is likely to be delayed beyond Q4 2016. Speculations on negative base/deposit rate increased after disappointing reflation dynamics prompted CNB to discuss this option at last meeting (not our base case). MP tightening via interest rate channel only if inflationary dynamics prove sufficiently forceful later in 2017

Romania (BNR)

Rate cutting cycle likely over despite dramatic tax-cut-induced fall in CPI. More cuts to MRR expected following the latest cut to FX MRR, although deterioration in fiscal outlook weighs increasingly on MP outlook. Exit from ultra-loose liquidity conditions major monetary policy challenge in H1 2016 amidst rising election risks.

Serbia (NBS)

Central bank put more wood on the fire and cut base by another $25 \, \text{bp}$ after 4months pause. Against the external backdrop of more dovish global CBs, this step might be justifiable, but we would still highlight political/fiscal headline risks that could sour foreign yield hunters' bullish sentiment suddenly

Russia (CBR)

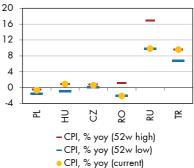
CBR delays the rate cuts due to RUB weakness and inflationary risks, an assessment we share. Room to re-start rate cuts only in Q1 17 in our view with latest RUB volatility/CB communication increasingly softening aggressive market pricing Excess money market liquidity, at the same time, is already easing monetary conditions which could intensify going forward.

Turkey (TCMB)

TCMB dropped its phrase of simplification of MP toolkit, i.e. in fact via base rate tightening, from its latest wording, but keeps weighted average funding costs (WAFC) above 9%. Until new MPC is formed by June, we do not expect MP tightening/simplification which fortunately coincides with likely pause in Fed tightening in March. However, new MPC should finally bow to selling pressure and adjust 1w repo towards WAFC.

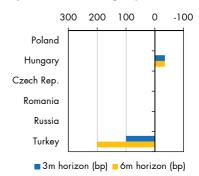
Source: Bloomberg, Reuters, RBI/Raiffeisen RESEARCH

Inflation snapshot



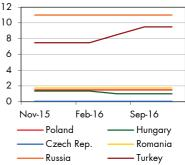
Source: Bloomberg, RBI/Raiffeisen RESEARCH

Key rate forecast (chg., bp)



Source: Bloomberg, RBI/Raiffeisen RESEARCH

Key rate trends



Source: Bloomberg, RBI/Raiffeisen RESEARCH

Rate setting meetings

	Feb	Mar
Poland (NBP)	3	9
Hungary (MNB)	23	22
Czech Rep. (CNB)	4	31
Romania (NBR)	5	
Serbia (NBS)	11	17
Russia (CBR)	18	29
Turkey (TCMB)	23	24

National Central Banks, RBI/Raiffeisen RESEARCH



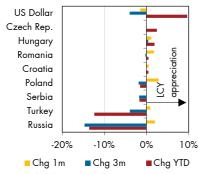
Foreign exchange market overview

FX forecasts

rx forecas	,,,,						
EUR vs	current1	Jun-16	Sep-16	Dec-16	5y high	5y low	Comment
PLN	4.35	4.35	4.30	4.30	4.57	3.91	EUR/PLN remains at elevated levels given uncertainty (politics, FX loan conversion discussions, unsupportive external news-flow etc.); we expect EUR/PLN to remain in a volatile sideways movement around 4.40 in the near-term; benign economics to support the zloty in the course of 2016, but zloty remains susceptible to weakening from negative external news-flow in the short-term
HUF	310.5	315.0	315.0	320.0	322.6	262.3	Despite short-term break-outs EUR/HUF expected to remain in 310-315 range; recent HUF strengthening was counterbalanced by MNB wording on possible additional monetary policy easing; 2016 likely to bring moderate depreciation for forint on central bank policy
CZK	27.05	27.00	27.00	27.00	28.37	24.06	EUR/CZK to remain near intervention level of 27.0; CPI and intervention data to give further indication on the FX regime abandoning; CNB revised inflation trajectory lower, thus also delaying FX cap scrapping into H1 2017; discussion on interest rate cuts into negative territory by CNB but also on more interventions to weaken CZK
RON	4.46	4.45	4.40	4.40	4.64	4.07	In the last weeks investors gave preferential treatment to Romanian assets in comparison to some other CEE countries; EUR/RON at levels around 4.45 should be well supported
HRK	7.63	7.55	7.60	7.65	7.72	7.36	Unchanged trading within the range 7.61-7.63 kuna per euro is expected but we do not exclude a mildly higher level in case of higher FCY corporate demand
RSD	123.5	122.0	124.0	125.0	123. <i>7</i>	96.7	Early elections weigh on EUR/RSD, and therefore, central bank is softening pressure on RSD via FX interventions
RUB	82.50	82.40	75.75	70.70	90.88	38.43	see USD/RUB below
UAH	29.90	25.75	27.27	28.28	37.78	9.74	see USD/UAH below
BYR	23,828	25,235	25,250	25,755	25,167	4,170	see USD/BYR below
TRY	3.23	3.09	2.98	3.13	3.46	2.16	see USD/TRY below
USD	1.10	1.03	1.01	1.01	1.49	1.05	Expectation on further US Fed rate hikes to support USD against euro
USD vs	current1	Jun-16	Sep-16	Dec-16	5y high	5y low	Comment
RUB	74.78	80.00	75.00	70.00	82.28	27.28	RUB is expected to continue following the oil price movement closely; speculation on Russia-OPEC deal for production cut continues; while short-term pressure on rouble is likely to persist, we project oil price recovery for the coming quarters to give support to the RUB
UAH	27.00	25.00	27.00	28.00	33.75	7.93	Political jitters weigh on the hryvnia and overall depreciation pressure will continue; prolongation of most critical administrative FX restrictions until 4 March 2016 prevents even stronger depreciation for UAH; the central bank commitment will determine how fast and when we will see more depreciation; IMF support key for FX stabilisation
BYR	21,505	24,500	25,000	25,500	22,150	3,002	Central Bank announced that Belarussian rouble will be redenominated from 1 July 2016; depreciation tendency of BYR to remain, while receiving additional pressure from weakening RUB
TRY	2.92	3.00	2.95	3.10	3.06	1.51	Due to security concerns and political differences the risks for renewed depreciation of TRY remain; ceasefire might be at risk
1 as of 26 Febr	wary 2016 (10.23 a m	CET. Cauras	Dlaambar	DDI/D=:ff=:	an DECEA	DCU

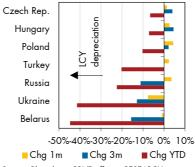
1 as of 26 February 2016, 09:23 a.m. CET; Source: Bloomberg, RBI/Raiffeisen RESEARCH

Change of LCY value to EUR (%)



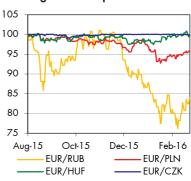
Source: Bloomberg, RBI/Raiffeisen RESEARCH

Change of LCY value to USD (%)



Source: Bloomberg, RBI/Raiffeisen RESEARCH

Exchange rate comparison

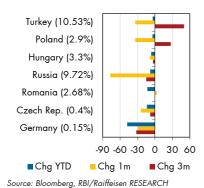


Indexed Aug 2015 = 100 Source: Bloomberg

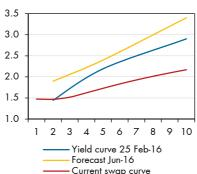


Local currency bond market overview

Change of LCY 10y bond yields (bp)

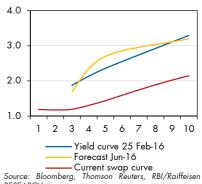


PLN yield curve



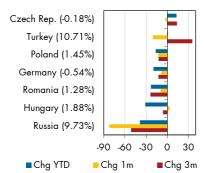
· Current swap curve g, Thomson Reuters, RBI/Raiffeisen Source: Bloomberg, RESEARCH

HUF yield curve



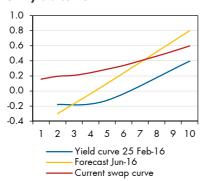
RESEARCH

Change of LCY 2y bond yields (bp)



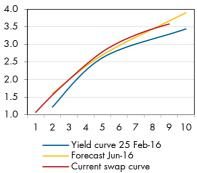
Source: Bloomberg, RBI/Raiffeisen RESEARCH

CZK yield curve



Source: Bloomberg, Thomson Reuters, RBI/Raiffeisen RESEARCH

RON yield curve



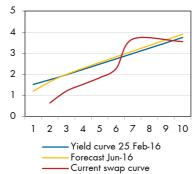
Source: Bloomberg, Thomson Reuters, RBI/Raiffeisen RESEARCH

5y USD CDS spreads



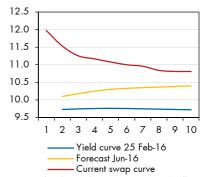
Turkey 5y high 343.7, 5y low 111.7; Hungary 5y high 735, 5y low 114.9; Russia 5y high 628.7, 5y low 118.7 Source: Bloomberg, RBI/Raiffeisen RESEARCH

HRK yield curve



Source: Bloomberg, Thomson Reuters, RBI/Raiffeisen RESEARCH

RUB yield curve



Source: Bloomberg, Thomson Reuters, RBI/Raiffeisen

Yield forecasts

2y T-bond yiel	J- 10/1					10y T-bond yi	-14-19/1						
Zy I-bond yiel							ioy i-bona yi						
	current*	Jun-16	Sep-16	Dec-16	5y high	5y low		current*	Jun-16	Sep-16	Dec-16	5y high	5y low
Poland	1.45	1.9	2.0	2.2	5.1	1.3	Poland	2.90	3.4	3.4	3.5	6.3	2.0
Hungary**	1.88	1.7	1.8	1.9	10.2	1.5	Hungary	3.30	3.2	3.3	3.4	10.7	2.7
Czech Rep.	-0.18	-0.3	-0.2	-0.2	2.0	-0.4	Czech Rep.	0.40	0.8	0.9	1.1	4.3	0.3
Romania	1.22	1.6	1.7	2.0	7.3	0.9	Romania	3.44	3.9	4.0	4.1	7.6	2.6
Croatia	1.64	2.0	2.0	2.0	6.3	1.5	Croatia	3.74	3.9	3.9	3.9	4.3	3.7
Russia	9.73	10.1	10.0	10.0	17.5	5.5	Russia	9.55	10.4	10.5	10.2	16.1	6.5
Turkey	10.78	10.5	10.0	9.8	11.3	4.9	Turkey	10.42	10.7	10.3	10.0	11.0	6.0
Eurozone	-0.54	-0.4	-0.4	-0.4	1.9	-0.5	Eurozone	0.15	0.5	0.8	1.0	3.5	0.1
USA	0.74	1.2	1.4	1.7	1.1	0.2	USA	1.73	2.4	2.7	3.1	3.6	1.4

*Bid yields as of 26 February 2016, 09:45 a.m. CET; ** 3y Source: Bloomberg, RBI/Raiffeisen RESEARCH



Local currency bond market overview

CEE local currency bond market snapshot

	Maturity	Coupon,	Ask Price	YTM, %	Spread to Bunds, bp	MDur.	Comment
				Poland			
PLN 2y Gov. Bond	25/04/2018	3.75	104.91	1.41	196	2.1	Local bonds provide a significant risk buffer. Rate cut bets
PLN 5y Gov. Bond	25/04/2021	2.00	99.24	2.16	252	4.9	remain volatile and we expect rest of rate cut bets to get priced-out in Q2 2016 despite subdued headline inflation.
PLN 10y Gov. Bond	25/07/2026	2.50	96.64	2.88	273	9.1	More bond-market-friendly regulatory easing and possibly stepped-up ECB easing in combination with a presumably more dovish Fed a support for POLGBs.
				Hungary			
HUF 3y Gov. Bond	30/10/2019	2.00	100.74	1.79	229	3.6	LCY debt market continues facing outflows from non-resi-
HUF 5y Gov. Bond	27/10/2021	2.50	101.32	2.25	261	5.3	dents, but local players' absorption capacity remains in place. Increasing likelihood of MP easing and stepped-up
HUF 10y Gov. Bond	27/10/2027	3.00	98.18	3.19	304	9.9	bond-market-friendly MNB measures should lend additional support to HGBs which are our strongest conviction Buy recommendation.
			Czec	h Republic			
CZK 2y Gov. Bond	17/03/2018	0.85	102.27	-0.25	30	n.a.	LCY bond yield spread over Bunds still too wide despite
CZK 5y Gov. Bond	12/09/2020	3.75	118.01	-0.20	16	n.a.	recent tightening. Since more local easing is in the cards,
CZK 10y Gov. Bond	17/09/2025	2.40	119.46	0.33	18	8.7	we maintain our Buy recommendation in light of long-term CZK appreciation potential.
				Croatia			ezit approciation peromiai.
HRK 2y Gov. Bond	25/11/2017	6.25	108.30	1.39	175	1.7	Trend of high trading volumes is supposed to be continued
HRK 10y Gov. Bond	09/07/2025	4.50	106.95	3.62	347	7.7	as the announced T-bill auction might result in further dec- line in yields on short-end bonds. Macro optimis overdone in our view, bearing the risk for medium-term correction.
				Romania			
RON 3y Gov. Bond	29/04/2019	2.50	102.50	1.67	217	3.0	LCY debt market should remain fairly stable despite politi-
RON 5y Gov. Bond	22/03/2021	3.25	103.47	2.51	287	4.6	cal headline risks that should return to the spotlight as Q2 progresses. Front-end is firmly cemented on excess liquidity conditions, whilst long-end seems more vulnerable, mainly due to tight pricing.
				Russia			
RUB 2y Gov. Bond	15/03/2018	7.50	96.50	9.64	1019	1.8	Pricing-out of rate cut bets on oil/RUB/inflation risks to con-
RUB 5y Gov. Bond	03/08/2016	6.90	98.95	9.66	1002	0.4	tinue which should further weigh on Russian rouble debt.
RUB 8y Gov. Bond	24/11/2021	6.50	87.91	9.57	942	4.8	In H2 re-intensifying rate cut bets to lift OFZ market attractiveness.
				Turkey			
TRY 2y Gov. Bond	14/06/2017	9.60	98.60	10.49	1104	1.2	LCY debt market could suffer from possible emergency
TRY 5y Gov. Bond	08/07/2020	9.40	96.20	10.50	1086	3.6	hikes in mid-2016 with a central bank being clearly behind
TRY 10y Gov. Bond	11/02/2026	10.60	101.15	10.41	1026	6.6	the curve. Although performance outlook looks promising (high carry coupled with stable lira) our conviction is low. Before adding exposure, we want to see MP normalisation (as early as of June) and calming local and international politics.
Data as of 26 February 2	016. 09:45 a.m. C	`ET					

Data as of 26 February 2016, 09:45 a.m. CET Source: Bloomberg, RBI/Raiffeisen RESEARCH

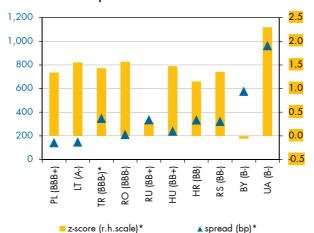
Bond auctions

		ISIN	Coupon	Maturity	Volume
1 March 2	016				
UA	T-bonds	n.a.	n.a.	n.a.	n.a.
BA	7y T-bonds	4.50%	n.a.	2023	n.a.
2 March 2	016				
RU	T-bonds	n.a.	n.a.	n.a.	n.a.
3 March 2	016				
HU	T-bonds	n.a.	n.a.	n.a.	n.a.
PL	T-bonds	n.a.	n.a.	n.a.	n.a.



Eurobond market overview

CEE USD EMBIG spread valuation*



* z-score - EMBIG USD country spread deviation from mean normalised by 1 standard deviation, score at or below minus 1 = expensive, at or above 1 = cheap Source: Thomson Reuters, RBI/Raiffeisen RESEARCH

CEE EMBIG USD vs. UST YTM*



* YTM - yield to maturity EMBI Global USD, UST - 10-year US Treasury note Source: Thomson Reuters, RBI/Raiffeisen RESEARCH

			Market P	rice		YTM mid.	Spread vs.	Mdur.	ISIN
Issuer/rate/due	Bid	Ask	w/w %	5y max	5y min	% p. a.	Bmk, bp	years	_
EUR									
BGARIA 4 1/4 07/09/17	106.2	106.5	0.00	111.8	100.3	-0.41	6	1.3	XS0802005289
CROATI 5 7/8 07/09/18	109.6	109.9	0.02	112.2	87.7	1.61	214	2.2	XS0645940288
REPHUN 3 1/2 07/18/16	101.1	101.4	-0.04	104.6	76.8	0.17	61	0.4	XS0240732114
REPHUN 5 3/4 06/11/18	111.1	111.7	0.04	115.1	79.7	0.69	122	2.1	XS0369470397
REPHUN 6 01/11/19	114.2	114.7	-0.08	118.4	86.4	0.88	138	2.7	XS0625388136
LITHUN 4.85 02/07/18	109.6	109.9	-0.13	114.3	94.5	-0.16	37	1.9	XS032730400
POLAND 5 5/8 06/20/18	112.8	113.1	n.a.	122.6	102.1	0.01	53	2.2	XS037150061
POLAND 1 5/8 01/15/19	104.2	104.5	0.09	105.5	98.0	0.10	60	2.8	XS0874841066
POLAND 3 3/4 01/19/23	119.7	120.1	0.84	125.5	99.9	0.77	101	6.2	XS0794399674
POLAND 3 3/8 07/09/24	113.8	116.8	0.41	125.6	99.6	1.42	149	7.3	XS0841073793
ROMANI 5 1/4 06/17/16	101.4	101.7	-0.15	108.7	95.8	0.00	43	0.3	XS0638742483
ROMANI 4 7/8 11/07/19	115.3	115.5	0.08	117.8	99.3	0.64	111	3.4	XS085247433
TURKEY 5 7/8 04/02/19	111.8	112.6	-0.31	119.4	101.2	1.78	227	2.7	XS0285127329
TURKEY 5 1/8 05/18/20	110.8	111.6	-0.29	115.9	95.4	2.30	274	3.7	XS0503454166
USD									
BELRUS 8.95 01/26/18	103.1	104.1	-0.04	111.2	70.0	6.91	620	1.7	XS058361623
CROATI 6 3/8 03/24/21	108.0	108.6	-0.28	11 <i>7</i> .8	86.7	4.52	334	4.2	XS060790426
CROATI 5 1/2 04/04/23	104.0	104.6	-0.09	108.6	94.4	4.77	328	5.7	XS090876988
REPHUN 5 3/8 02/21/23	109.9	110.2	-0.08	113.9	93.1	3.72	224	5.8	US445545AH9
REPHUN 7 5/8 03/29/41	137.5	138.4	0.12	150.3	79.5	4.96	258	12.8	US445545AF3
LITHUN 7 3/8 02/11/20	118.1	118.5	0.01	130.7	104.8	2.49	148	3.5	XS0485991411
LITHUN 6 5/8 02/01/22	120.7	121.3	0.10	128.6	101.0	2.75	144	5.0	XS073998808
LATVIA 2 3/4 01/12/20	101.4	101.9	0.05	102.7	91.4	2.30	130	3.6	XS086352214
LATVIA 5 1/4 06/16/21	113.4	114.0	0.01	117.2	90.9	2.47	125	4.6	XS063832626
POLAND 6 3/8 07/15/19	114.0	114.5	0.20	125.9	107.4	1.98	105	3.1	US731011AR3
POLAND 3 03/17/23	100.5	100.8	0.33	103.6	87.6	2.90	140	6.2	US731011AT9
ROMANI 6 3/4 02/07/22	119.1	119.4	-0.06	124.4	99.2	3.16	183	5.0	US77586TAA4
ROMANI 4 3/8 08/22/23	106.4	106.7	-0.05	109.5	90.8	3.38	185	6.4	US77586TAC0
RUSSIA 4 1/2 04/04/22	101.5	102.2	0.99	114.7	82.0	4.16	281	5.2	XS076747245
RUSSIA 7 1/2 03/31/30	122.2	122.6	0.82	128.7	99.6	2.35	45	4.1	XS0114288789
RUSSIA 5 5/8 04/04/42	96.1	97.0	2.37	124.9	76.0	5.88	346	13.1	XS076747385
SERBIA 5 1/4 11/21/17	103.6	104.2	-0.05	107.1	96.8	2.93	225	1.6	XS085695126
SERBIA 4 7/8 02/25/20	101.9	102.5	-0.05	104.6	89.6	4.27	325	3.6	XS089310385
TURKEY 6 1/4 09/26/22	108.7	109.3	0.43	127.0	101.0	4.64	321	5.3	US900123BZ2
TURKEY 6 7/8 03/17/36	112.1	112.7	1.22	139.6	99.2	5.82	366	11.0	US900123AY6
TURKEY 6 3/4 05/30/40	111.3	112.0	1.53	139.4	97.3	5.85	350	12.3	US900123BG4
UKRAIN 7 3/4 09/01/19	89.5	90.4	-2.08	99.0	88.0	11.30	1036	2.9	XS130391826
UKRAIN 7 3/4 09/01/23	85.3	86.2	-2.74	97.8	84.6	10.54	902	5.4	XS130392148
UKRAIN 7 3/4 09/01/27	81.8	82.8	-3.55	97.0	81.2	10.43	864	7.0	XS130392717

^{*} w/w - week on week, 5-y - 5-year low and high, YTM mid - yield to maturity based on mid market price, Bmk - benchmark, Mdur - modified duration, ISIN - international security identification number; prices as of 26 February 2016, 10:25 a.m. CET Source: Bloomberg, RBI/Raiffeisen RESEARCH



Summary: Ratings & macro data

Country ratings: CE, SEE, EE

		S&P			Moody's			Fitch	
	LCY	FCY	Outlook	LCY	FCY	Outlook	LCY	FCY	Outlook
CE									
Poland	A-	BBB+	negative	A2	A2	stable	А	A-	stable
Hungary	BB+	BB+	stable	Bal	Ba1	positive	BBB-	BB+	positive
Czech Republic	AA	AA-	stable	A1	A1	stable	AA-	A+	stable
Slovakia *	A+	A+	stable	A2	A2	stable	A+	A+	stable
Slovenia *	A-	A-	positive	Baa3	Baa3	stable	BBB+	BBB+	positive
SEE									
Romania	BBB-	BBB-	stable	Baa3	Baa3	positive	BBB	BBB-	stable
Bulgaria	BB+	BB+	stable	Baa2	Baa2	stable	BBB	BBB-	stable
Croatia	ВВ	ВВ	negative	Bal	Ba1	negative	BB+	ВВ	negative
Serbia	BB-	BB-	stable	В1	В1	stable	B+	B+	positive
CIS									
Russia	BBB-	BB+	negative	Bal	Ba1	stable	BBB-	BBB-	negative
Ukraine	B-	B-	stable	Caa3	Caa3	stable	CCC	CCC	stable
Belarus	B-	B-	stable	Caa1	Caal	negative	NR	NR	n.a.
Kazakhstan	BBB-	BBB	negative	Baa2	Baa2	stable	A-	BBB+	stable
Turkey	BBB-	BB+	negative	Baa3	Baa3	negative	BBB	BBB-	stable

^{*} Euro area (Euro currency) members; positive rating/outlook changes (in previous week) in green, negative changes in red; NA - not applicable; NR - not rated Source: rating agencies websites

Main macro data & forecasts1

Country	Year	GDP, % avg. yoy	CPI, % avg. yoy	Unem- ployment, %	Nominal wages, EUR	Fiscal balance, % GDP	Public debt, % GDP	Export ² , % GDP	C/A, % GDP	Ext. debt, % GDP	FXR ³ % ext. debt	Import cover, months
Croatia	2015e	1.8	-0.5	16.2	1058	-5.0	86.0	24.9	4.7	108.9	29.0	9.6
	2016f	1.5	0.3	16.0	1068	-4.5	87.2	25.8	1.5	108.8	27.0	8.8
	2017f	1.5	1.5	15.8	1072	-4.1	87.6	26.6	1.5	109.6	25.8	8.5
Czech Rep.	2015e	4.3	0.4	6.5	972	-1.5	40.7	75.0	1.0	65.6	55.2	6.1
	2016f	2.4	1.3	6.1	1023	-1.5	40.1	77.4	1.1	63.6	82.0	8.5
	2017f	2.4	2.0	5.9	1104	-1.7	40.2	78.9	-0.4	63.4	79.2	8.0
Hungary	2015e	2.8	0.0	7.0	<i>7</i> 95	-2.3	75.8	80.3	3.7	104.6	26.5	4.5
	2016f	2.2	1.94	6.2	818	-2.24	75.04	81.3	3.7	96.9	26.1	4.0
	2017f	2.9	2.74	5.7	833	-2.44	71.54	82.5	3.6	89.8	24.6	3.4
Poland	2015e	3.5	-0.9	10.5	939	-3.1	51.9	39.1	-0.1	70.3	29.1	6.1
	2016f	3.6	1.3	9.4	950	-3.2	52.9	41.3	-1.2	73.2	24.7	5.1
	2017f	3.4	2.0	9.0	1016	-3.2	52.9	40.4	-1. <i>7</i>	<i>7</i> 3.1	23.5	4.8
Romania	2015e	3.7	-0.6	6.8	566	-1.2	38.9	31.6	-1.0	59.3	37.9	7.4
	2016f	4.0	-0.3	6.5	619	-3.0	39.7	32.2	-2.5	57.8	33.7	6.1
	2017f	3.6	2.7	6.5	668	-3.2	40.4	32.4	-3.3	56.1	33.2	5.7
Russia	2015e	-3.7	15.6	5.6	499	-3.6	12.7	25.9	5.0	39.3	73.0	23.3
	2016f	-2.0	9.5	6.5	444	-5.5	13.5	27.0	4.6	44.0	80.2	25.9
	2017f	1.5	8.0	6.0	522	-3.9	14.0	25.9	4.6	32.2	84.5	21.7
Ukraine	2015e	-10.0	48.5	11.5	172	-4.0	87.0	37.4	-0.8	128.7	11.3	4.3
	2016f	1.5	16.0	11.0	n.a.	-3.5	94.0	42.7	-1.0	133.3	13.9	4.7
	2017f	3.0	10.0	10.0	n.a.	-2.5	93.0	46.4	-1.2	134.0	14.7	4.6
Turkey	2015e	3.5	7.6	10.5	n.a.	-1.5	34.0	21.6	-5.0	59.9	26.6	6.5
	2016f	2.5	8.1	10.0	n.a.	-1.5	32.0	22.9	-5.7	62.6	24.9	6.0
	2017f	3.5	7.0	10.0	n.a.	-1.5	33.0	22.1	-5.6	58.2	25.0	5.7

1) only for countries regularly included in CEE Weekly; 2) Export of goods only; 3) FXR - Foreign exchange reserves; 4) under revision Source: Thoman Reuters, National Statistics, RBI/Raiffeisen RESEARCH



Risk notifications and explanations

Kindly note that research is done and recommendations are given only in respect of financial instruments which are not affected by the sanctions under EU regulation no 833/2014 as amended, i.e. financial instruments which have been issued before 1 August 2014.

We may remind you that the acquisition of financial instruments with a term exceeding 30 days issued after 31 July 2014 is prohibited under EU regulation no 833/2014 as amended. No opinion is given with respect to such prohibited financial instruments.

Warnings

- Figures on performance refer to the past. Past performance is not a reliable indicator of the future results and development of a financial instrument, a financial index or a securities service. This is particularly true in cases when the financial instrument, financial index or securities service has been offered for less than 12 months. In particular, this very short comparison period is not a reliable indicator for future results.
- Performance of a financial instrument, a financial index or a securities service is reduced by commissions, fees and other charges, which depend on the individual circumstances of the investor.
- The return on an investment can rise or fall due to exchange rate fluctuations.
- Forecasts of future performance are based purely on estimates and assumptions. Actual future performance may deviate from the forecast. Consequently, forecasts are not a reliable indicator for the future results and development of a financial instrument, a financial index or a securities service.

Raiffeisen Bank International AG is responsible for the information and recommendations in this publication which are prepared by analysts from subsidiary banks who are listed in this publication or from Raiffeisen Centrobank.

A description of the concepts and methods which are used in the preparation of financial analyses can be found at: www.raiffeisenresearch.com/concept_and_methods

Detailed information on sensitivity analyses (procedure for checking the stability of potential assumptions made in the context of financial analysis) can be found at: www.raiffeisenresearch.com/sensitivity_analysis

The distribution of all recommendations relating to the calendar quarter prior to the publications date, and distribution of recommendations, in the context of which investmentbanking services within the meaning of § 48f (6) Z 6 Stock Exchange Act (BörseG) have been provided in the last 12 months, is available under: www.raiffeisenresearch.com/distribution of recommendation

Disclosure of circumstances and interests which may jeopardise the objectivity of RBI (as per Sec 48f [5] and [6] of the Stock Exchange Act): www.raiffeisenresearch.com/disclosuresobjectivity



Bonds

Financial instruments/Company	Date of the first publication
Eurobonds	01/01/2001
LCY bonds	01/01/1997

Recommendations history: Local currency government bonds (I: no change)*

Recommendano			,			,	9							,-,										
Date of change	2у	CZ 5y	10y	czĸ	2у	HU 5y	10y	HUF	2у	PL 5y	10y	PLN	2у	RO 5y	10y	RON	2у	RU 5y	10y	RUB	2у	TR 5y	10y	TRY
09/02/2015	Hold	Hold	Hold	Hold	Buy	Buy	Buy	Sell	Hold	Hold	Hold	Hold	Buy	Buy	Buy	Hold	Sell	Sell	Sell	Sell	Buy	Buy	Buy	Buy
24/03/2015	I	I	I	-1	-1	Hold	Hold	- 1	I	-1	- 1	Sell	I	-1	- 1	- 1	Hold	- 1	I	I	I	Hold	Hold	Sell
28/04/2015	I	I	- 1	1	- 1	- 1	I	I	I	-	- 1	Hold	Hold	Hold	Hold	Hold	Buy	Hold	Hold	I	I	I	I	Hold
15/05/2015	I	Buy	Buy	-1	I	I	I	- 1	I	-1	- 1	- 1	I	-1	- 1	I	-1	I	- 1	I	I	- 1	- 1	I
02/06/2015	I	Hold	Hold	1	Hold	I	I	Hold	I	-	- 1	I	I	-	- 1	I	I	I	- 1	Hold	I	Buy	Buy	Buy
24/06/2015	I	I	Buy	-1	-1	I	Sell	- 1	I	-1	Sell	I	I	-1	Sell	- 1	-1	Buy	Buy	I	Sell	Sell	Sell	Sell
06/08/2015	I	I	Hold	1	- 1	Sell	I	I	I	Sell	1	I	I	Sell	I	I	Hold	Hold	Hold	I	Hold	I	I	Hold
03/09/2015	I	I	I	-1	I	I	-1	- 1	I	- 1	- 1	I	I	-1	- 1	I	-1	I	I	Buy	I	-1	I	Buy
22/09/2015	I	I	I	1	I	I	I	- 1	I	-	- 1	I	I	-	- 1	I	I	I	- 1	I	Sell	- 1	1	1
04/11/2015	I	I	I	-1	Buy	Buy	Buy	- 1	I	Hold	Hold	I	I	Hold	Hold	- 1	-1	- 1	I	Hold	Hold	Hold	Hold	Hold
17/12/2015	I	I	I	1	I	I	I	Buy	Buy	Buy	- 1	I	Buy	Buy	Buy	Buy	Buy	Buy	- 1	Buy	I	- 1	1	1
25/01/2016	I	-	Buy	-1	Hold	-	-1	Hold	-1	-	- 1	I	Hold	-	Hold	- 1	-	-	-	-	I	-	I	-1
11/02/2016	I	I	I	1	I	I	I	- 1	I	-	- 1	I	I	-	- 1	I	Hold	-	Hold	Hold	I	- 1	1	1
23/02/2016	I	-	I	-1	I	-	-1	- 1	Hold	-	- 1	I	I	-	- 1	Hold	-1	-	I	I	I	-	I	Buy

^{*} recommendations based on absolute expected performance in LCY; FX vs EUR; 5y segment not covered anymore

Recommendations history: Sovereign Eurobonds (I: no change)*

		-		-				-								
	В	G	Н	R	C	Z	Н	U	K	Z	Ľ	Т	P	L	R	0
Date of change	EUR	USD	EUR	USD	EUR	USD	EUR	USD	EUR	USD	EUR	USD	EUR	USD	EUR	USD
09/02/2015	Hold	-	Sell	Sell	Hold	Hold	Buy	Hold	-	-	Hold	Hold	Hold	Hold	Buy	Hold
05/03/2015	- 1	-	Hold	Hold	- 1	- 1	- 1	- 1	_	-	1	1	- 1	- 1	- 1	- 1
24/03/2015	- 1	_	I	- 1	- 1	- 1	Hold	- 1	_	-	Buy	Buy	Buy	Hold	- 1	Buy
17/04/2015	- 1	-	- 1	1	- 1	- 1	- 1	- 1	-	-	ľ	ľ	ľ	- 1	- 1	l [']
28/04/2015	I	-	- 1	- 1	- 1	- 1	- 1	- 1	-	-	- 1	I	- 1	- 1	- 1	- 1
02/06/2015	Sell	-	I	- 1	- 1	I	I	I	-	-	Hold	Hold	I	Buy	Hold	Hold
24/06/2015	Hold	-	- 1	- 1	- 1	- 1	- 1	- 1	-	-	- 1	I	- 1	Hold	- 1	- 1
06/08/2015	I	-	Sell	Sell	- 1	I	I	I	-	Buy	Buy	I	Hold	I	I	- 1
03/09/2015	- 1	-	- 1	- 1	- 1	- 1	- 1	- 1	-	1	Hold	- 1	- 1	- 1	- 1	- 1
22/09/2015	- 1	-	I	- 1	- 1	- 1	I	- 1	-	- 1	I	- 1	Buy	- 1	Buy	Buy
07/10/2015	- 1	-	- 1	- 1	- 1	- 1	Buy	Buy	-	Hold	- 1	- 1	- 1	- 1	- 1	- 1
04/11/2015	I	-	I	I	- 1	I	ı	I	-	- 1	Buy	I	I	Buy	I	I
03/12/2015	- 1	-	- 1	- 1	- 1	- 1	- 1	- 1	-	Buy		- 1	- 1			
17/12/2015	- 1	-	I	- 1	- 1	I	I	- 1	-	- 1	Hold	- 1	- 1	I	- 1	- 1
18/01/2016	I	_	I	İ	- 1		I	I	-	I	I	1	Hold	Hold	I	I
25/01/2016	I	-	Hold	Hold	- 1	I	Hold	Hold	-	Hold	I	I	I	I	Hold	Hold
23/02/2016	1	-	1	İ			Buy	Buy	-	Buy	- 1	1	1	1		I

^{*} recommendations based on absolute expected performance, i.e. expected spread change; Source: RBI/Raiffeisen RESEARCH

Recommendations history: Sovereign Eurobonds (I: no change)*

	R	U	R	lS .	S	K	S	ı	Т	R	U	Α	В	BY
Date of change	EUR	USD	EUR	USD	EUR	USD	EUR	USD	EUR	USD	EUR	USD	EUR	USD
09/02/2015	Sell	Sell	-	Sell	-	-	-	-	Hold	Hold	Sell	Sell	_	Sell
05/03/2015	Hold	Hold	_	Hold	-	-	-	-	- 1		I	1	_	I
24/03/2015	Buy	Buy	_	Hold	-	-	-	-	1	- 1	- 1	- 1	_	Hold
17/04/2015	Hoĺd	Hoĺd	_	1		-	-	-	- 1	1	I	I	_	1
28/04/2015	I	I	_	1	Hold	_	Buy	-	Buy	Buy	Hold	Hold	_	Buy
02/06/2015	1	I	_	Sell	1	-	ľ	-	l'	ľ	I	I	_	ľ
24/06/2015	1	I	_	1	1	_	I	-	- 1	Hold	I	I	_	1
06/08/2015	1	I	_	1	1	-	Hold	-	Hold	1	Sell	Sell	_	Sell
03/09/2015	1	1	_	1	1	_	I	-	1	1	Hold	Hold	_	1
22/09/2015	1	I	_	1	1	-	1	-	Sell	Sell	I	I	_	1
07/10/2015	1	1	_	1	1	_	I	-	1	1	I	1	_	1
04/11/2015	Buy	Buy	_	1	1	-	1	-	Hold	Hold	-	1	_	Hold
03/12/2015	Hoĺd	Hoĺd	_	1	1	_	I	-	1	1	-	Sell	_	1
17/12/2015	I	-	_	I	I	-	- 1	-	Buy	Hold	-	-	-	- 1
18/01/2016	I	I	-	1	I	-	I	-	l Í	I	-	I	-	I
25/01/2016	Buy	Buy	-	1	I	-	Buy	-	I	Buy	-	I	-	I
23/02/2016	ľ	ľ	-	Hold	I	-	ľ	-		ľ	-	- 1	-	- 1

^{*} recommendations based on absolute expected performance, i.e. expected spread change, under revision; Source: RBI/Raiffeisen RESEARCH



Disclaimer Financial Analysis

Publisher: Raiffeisen Bank International AG (hereinafter "RBI")

RBI is a credit institution according to §1 Banking Act (Bankwesengesetz) with the registered office Am Stadtpark 9, 1030 Vienna, Austria.

Raiffeisen RESEARCH is an organisational unit of RBI.

Supervisory authority: As a credit institution (acc. to § 1 Austrian Banking Act; Bankwesengesetz) Raiffeisen Bank International AG is subject to the supervision by the Austrian Financial Market Authority (FMA, Finanzmarktaufsicht) and the National Bank of Austria (OeNB, Österreichische Nationalbank). Additionally, Raiffeisen Bank International AG is subject to the supervision by the European Central Bank (ECB), which undertakes such supervision within the Single Supervisory Mechanism (SSM), which consists of the ECB and the national responsible authorities (Council Regulation (EU) No 1024/2013 - SSM Regulation). Unless set out herein explicitly otherwise, references to legal norms refer to norms enacted by the Republic of Austria.

This document is for information purposes and may not be reproduced or distributed to other persons without RBI's permission. This document constitutes neither a solicitation of an offer nor a prospectus in the sense of the Austrian Capital Market Act (in German: Kapitalmarktgesetz) or the Austrian Stock Exchange Act (in German: Börsegesetz) or any other comparable foreign law. An investment decision in respect of a security, financial product or investment must be made on the basis of an approved, published prospectus or the complete documentation for the security, financial product or investment in question, and not on the basis of this document.

This document does not constitute a personal recommendation to buy or sell financial instruments in the sense of the Austrian Securities Supervision Act (in German: Wertpapieraufsichtsgesetz). Neither this document nor any of its components shall form the basis for any kind of contract or commitment whatsoever. This document is not a substitute for the necessary advice on the purchase or sale of a security, investment or other financial product. In respect of the sale or purchase of securities, investments or financial products, your banking advisor can provide individualised advice which is suitable for investments and financial products.

This analysis is fundamentally based on generally available information and not on confidential information which the party preparing the analysis has obtained exclusively on the basis of his/her client relationship with a person.

Unless otherwise expressly stated in this publication, RBI deems all of the information to be reliable, but does not make any assurances regarding its accuracy and completeness.

In emerging markets, there may be higher settlement and custody risk as compared to markets with established infrastructure. The liquidity of stocks/financial instruments can be influenced by the number of market makers. Both of these circumstances can result in elevated risk in relation to the safety of investments made on the basis of the information contained in this document.

The information in this publication is current, up to the creation date of the document. It may be outdated by future developments, without the publication being changed.

Unless otherwise expressly stated (www.raiffeisenresearch.com/special_compensation), the analysts employed by Raiffeisen Bank International AG are not compensated for specific investment banking transactions. Compensation of the author or authors of this report is based (amongst other things) on the overall profitability of RBI, which includes, inter alia, earnings from investment banking and other transactions of RBI. In general, RBI forbids its analysts and persons reporting to the analysts from acquiring securities or other financial instruments of any enterprise which is covered by the analysts, unless such acquisition is authorised in advance by RBI's Compliance Department.

RBI has put in place the following organisational and administrative agreements, including information barriers, to impede or prevent conflicts of interest in relation to recommendations: RBI has designated fundamentally binding confidentiality zones. Confidentiality zones are typically units within credit institutions, which are isolated from other units by organisational measures governing the exchange of information, because compliance-relevant information is continuously or temporarily handled in these zones. Compliance-relevant information may fundamentally not leave a confidentiality zone and is to be treated as strictly confidential in internal business operations, including interaction with other units. This does not apply to the transfer of information necessary for usual business operations. Such transfer of information is limited, however, to what is absolutely necessary (need-to-know principle). The exchange of compliance-relevant information between two confidentiality zones may only occur with the involvement of the Compliance Officer.

SPECIAL REGULATIONS FOR THE UNITED KINGDOM OF GREAT BRITAIN AND NORTHERN IRELAND (UK):

This document does not constitute either a public offer in the meaning of the Austrian Capital Market Act (in German: Kapitalmarktgesetz; hereinafter "KMG") nor a prospectus in the meaning of the KMG or of the Austrian Stock Exchange Act (in German: Börsegesetz). Furthermore this document does not intend to recommend the purchase or the sale of securities or investments in the meaning of the Austrian Supervision of Securities Act (in German: Wertpapieraufsichtsgesetz). This document shall not replace the necessary advice concerning the purchase or the sale of securities of investments kindly contact your RAIFFEISENBANK. Special regulations for the United Kingdom of Great Britain and Northern Ireland (UK): this publication has been either approved or issued by Raiffeisen Bank International AG (RBI) in order to promote its investment business. Raiffeisen Bank International AG, London Branch is authorised by the Austrian Financial Market Authority and subject to limited regulation by the Financial Conduct Authority ("FCA"). Details about the extent of our regulation by the Financial Conduct Authority are available from us on request. This publication is not intended for investors who are Retail Customers within the meaning of the FCA rules and should therefore not be distributed to them. Neither the information nor the opinions expressed herein constitute or are to be construed as an offer or solicitation of an offer to buy (or sell) investments. RBI may have affected an Own Account Transaction within the meaning of FCA rules in any investment mentioned herein or related investments and or may have a position or holding in such investments as a result. RBI may have been, or might be, acting as a manager or co-manager of a public offering of any securities mentioned in this report or in any related security.

SPECIFIC RESTRICTIONS FOR THE UNITED STATES OF AMERICA AND CANADA: This document may not be transmitted to, or distributed within, the United States of America or Canada or their respective territories or possessions, nor may it be distributed to any U.S. person or any person resident in Canada, unless it is provided directly through RB International Markets (USA) LLC, a U.S. registered broker-dealer ('RBIM'), and subject to the terms set forth below.

SPECIFIC INFORMATION FOR THE UNITED STATES OF AMERICA AND CANADA: This research document is intended only for institutional investors and is not subject to all of the independence and disclosure standards that may be applicable to research documents prepared for retail investors. This report was provided to you by RB International Markets (USA) LLC, a U.S. registered broker-dealer ('RBIM'), but was prepared by our non-U.S. affiliate, Raiffeisen Bank International AG (RBI). Any order for the purchase or sale of securities covered by this report must be placed with RBIM. You can reach RBIM at 1133 Avenue of the Americas, 16th Floor, New York, NY 10036, 212-600-2588. This document was prepared outside the United States by one or more analysts who may not have been subject to rules regarding the preparation of reports and the independence of research analysts comparable to those in effect in the United States. The analyst or analysts who prepared this research (i) are not registered or qualified as research analysts with the Financial Industry Regulatory Authority ("FINRA") in the United States, and (ii) are not allowed to be associated persons of RBIM and are therefore not subject to FINRA regulations, including regulations related to the conduct or independence of research analysts.

The opinions, estimates and projections contained in this report are those of RBI only as of the date of this report and are subject to change without notice. The information contained in this report has been compiled from sources believed to be reliable by RBI, but no representation or warranty, express or implied, is made by RBI or its affiliated companies or any other person as to the report's accuracy, completeness or correctness. Securities which are not registered in the United States may not be offered or sold, directly or indirectly, within the United States or to U.S. persons (within the meaning of Regulation S under the Securities Act of 1933 [the 'Securities Act']), except pursuant to an exemption under the Securities Act. This report does not constitute an offer with respect to the purchase or sale of any security within the meaning of Section 5 of the Securities Act and neither shall this report nor anything contained herein form the basis of, or be relied upon in connection with, any contract or commitment whatsoever. This report provides general information only. In Canada it may only be distributed to persons who are resident in Canada and who, by virtue of their exemption from the prospectus requirements of the applicable provincial or territorial securities laws, are entitled to conduct trades in the securities described herein.

INFORMATION REGARDING THE PRINCIPALITY OF LIECHTENSTEIN: COMMISSION DIRECTIVE 2003/125/EC of 22 December 2003 implementing Directive 2003/6/EC of the European Parliament and of the Council as regards the fair presentation of investment recommendations and the disclosure of conflicts of interest has been incorporated into national law in the Principality of Liechtenstein by the Finanzanalyse-Marktmissbrauchs-Verordnung.

If any term of this Disclaimer is found to be illegal, invalid or unenforceable under any applicable law, such term shall, insofar as it is severable from the remaining terms, be deemed omitted from this Disclaimer; it shall in no way affect the legality, validity or enforceability of the remaining terms.



Imprint

Information requirements pursuant to the Austrian E-Commerce Act

Raiffeisen Bank International AG

Registered Office: Am Stadtpark 9, 1030 Vienna

Postal address: 1010 Vienna, POB 50

Phone: +43-1-71707-0; Fax: + 43-1-71707-1848

Company Register Number: FN 122119m at the Commercial Court of Vienna

VAT Identification Number: UID ATU 57531200

Austrian Data Processing Register: Data processing register number (DVR): 4002771

S.W.I.F.T.-Code: RZBA AT WW

Supervisory Authorities: As a credit institution pursuant to § 1 of the Austrian Banking Act, Raiffeisen Bank International AG is subject to supervision by the Financial Market Authority and the Austrian Central Bank. Further, Raiffeisen Bank International AG is subject to legal regulations (as amended from time to time), in particular the Austrian Banking Act (Bankwesengesetz) and the Securities Supervision Act (Wertpapieraufsichtsgesetz). Additionally, Raiffeisen Bank International AG is subject to supervision by the European Central Bank (ECB), which ECB undertakes within the Single Supervisory Mechanism (SSM), which consists of the ECB on national responsible authorities (Council Regulation (EU) No 1024/2013).

Membership: Austrian Federal Economic Chamber, Federal Bank and Insurance Sector, Raiffeisen Association

Statement pursuant to the Austrian Media Act

Publisher and editorial office of this publication: Raiffeisen Bank International AG, Am Stadtpark 9, A-1030 Vienna **Media Owner of this publication:** Raiffeisen RESEARCH – Verein zur Verbreitung von volkswirtschaftlichen Analysen und Finanzmarktanalysen, Am Stadtpark 9, A-1030 Vienna

Executive Committee of Raiffeisen RESEARCH - Verein zur Verbreitung von volkswirtschaftlichen Analysen und Finanzmarktanalysen: Mag. Peter Brezinschek (Chairman), Mag. Helge Rechberger (Vice-Chairman)

Raiffeisen RESEARCH – Verein zur Verbreitung von volkswirtschaftlichen Analysen und Finanzmarktanalysen is constituted as state-registered society. Purpose and activity are (inter alia), the distribution of analysis, data, forecasts and reports and similar publications related to the Austrian and international economy as well as financial markets.

Basic tendency of the content of this publication

- Presentation of activities of Raiffeisen Bank International AG and its subsidiaries in the area of conducting analysis related to the Austrian and international economy as well as the financial markets.
- Publishing of analysis according to various methods of analyses covering economics, interest rates and currencies, government and corporate bonds, equities as well as commodities with a regional focus on the euro area and Central and Eastern Europe under consideration of the global markets.

Producer of this publication: Raiffeisen Bank International AG, Am Stadtpark 9, A-1030 Vienna

Editor: Wolfgang Ernst, CEFA, RBI Vienna



Contacts

Global Head of Research:

Peter Brezinschek (ext. 1517)

Top-Down CEE Banking Sector:

Gunter Deuber (ext. 5707), Elena Romanova (ext. 1378)

Research Sales:

Werner Weingraber (ext. 5975)

Economics, Fixed Income, FX:

Valentin Hofstätter (Head, ext. 1685), Jörg Angelé (ext. 1687), Gunter Deuber (ext. 5707), Wolfgang Ernst (ext. 1500), Stephan Imre (ext. 6757), Lydia Kranner (ext. 1609), Patrick Krizan (ext. 5644), Matthias Reith (ext. 6741), Andreas Schwabe (ext. 1389), Gintaras Shlizhyus (ext. 1343), Gottfried Steindl (ext. 1523), Martin Stelzeneder (ext. 1614)

Credit/Corporate Bonds:

Christoph Klaper (Head, ext. 1652), Michael Ballauf (ext. 2904), Jörg Bayer (ext. 1909), Eva-Maria Grosse (5848), Martin Kutny (ext. 2013), Peter Onofrej (ext. 2049), Jürgen Walter (ext. 5932)

Helge Rechberger (Head, ext. 1533), Aaron Alber (ext. 1513), Connie Gaisbauer (ext. 2178), Christian Hinterwallner (ext. 1633), Jörn Lange (ext. 5934), Hannes Loacker (ext. 1885), Johannes Mattner (ext. 1463), Christine Nowak (ext. 1625), Leopold Salcher (ext. 2176), Andreas Schiller (ext. 1358), Christoph Vahs (ext. 5889)

Quant Research/Emerging Markets:

Veronika Lammer (Head, ext. 3741), Florian Acker (ext. 2108), Björn Chyba (ext. 8161), Judith Galter (ext. 1320), Thomas Keil (ext. 8886), Andreas Mannsparth (ext. 8133), Nina Neubauer-Kukić (ext. 1635), Stefan Theußl (ext. 1593)

Technical Analysis:

Robert Schittler (ext. 1537), Stefan Memmer (ext. 1421)

Birgit Bachhofner (ext. 3518), Kathrin Kořinek (ext. 1518)

Albania: Raiffeisen Bank Sh.A.

Ioan Canaj Valbona Gjeka

Belarus: Priorbank Open Joint-Stock Company

Oleg Leontev Vasily Pirogovsky Olga Laschevskaya Mariya Keda

Bosnia & Herzegovina: Raiffeisen Bank dd Bosna i Hercegovina

Ivona Zametica Srebrenko Fatusic

Bulgaria: Raiffeisenbank (Bulgaria) Sole-owned Joint Stock Company

Emil Kalchev

Russia: AO Raiffeisenbank

Anastasia Baykova Denis Poryvay Anton Pletenev Maria Pomelnikova Rita Tsovian Irina Alizarovskaya Konstantin Yuminov Sergey Libin Andrey Polischuk Fedor Kornachev Natalia Kolupaeva

Serbia: Raiffeisen banka a.d. Beograd

Liiliana Grubic

Slovakia: Tatra banka, a.s.

Robert Prega Juraj Valachy Boris Fojtik

Croatia: Raiffeisenbank Austria d.d.

Zrinka Zivkovic-Matiievic Nada Harambasic-Nereau Elizabeta Sabolek-Resanovic Jadran Simic Tomislava Ujevic

Czech Republic: Raiffeisenbank a.s.

Helena Horska Michal Brozka Lenka Kalivodova Daniela Milucka

Hungary: Raiffeisen Bank Zrt.

Zoltán Török Gergely Pálffy Levente Blahó

Slovenia: Raiffeisen Bank d.d.

Primoz Kovacio

Ukraine: Raiffeisen Bank Aval Public Joint Stock

Company Sergii Drobot Ludmila Zagoruyko Olga Nikolaieva

Kosovo: Raiffeisen Bank Kosovo J.S.C.

Isa Berat

Poland: Raiffeisen Bank Polska S.A.

Marta Petka-Zagajewska Dorota Strauch Tomasz Regulski Piotr Jelonek

Romania: RAIFFEISEN BANK S.A.

Ionut Dumitru Nicolae Covrig Alexandru Combei Iuliana Mocanu Catalin Diaconu

Company Research: Raiffeisen Centrobank AG

Stefan Maxian (Head)

Daniel Damaska Natalia Frey Oleg Galbur Jakub Krawczyk Bernd Maurer Juliusz Mozdzierz Dominik Niszcz Markus Remis Teresa Schinwald Jovan Sikimic Arno Supper



Raiffeisen Bank International AG

Investment Ranking Units

Commercial banks

HU: Raiffeisen Bank Zrt.

Lászlo Volosinovsky

Investment Banking Uni	its		
Raiffeisen Bank International AG Group Capital Markets:		HU: Raiffeisen Bank Zrt. Gabor Liener	P: +36 1 484-4304
Nicolaus Hagleitner	P: +431 71707-1467		
Investmentbanking Products: Marcus Offenhuber Investmentbanking Products:	P: +431 71707-1147	KO: Raiffeisen Bank Kosovo J.S.C. Berat Isa	P: +381 38 222222 229
Matthias Renner	P: +431 71707-2123	PL: Raiffeisen Bank Polska S.A. Miroslaw Winiarsczyk	P: +48 22 585 3710
RB International Markets (USA) LCC	D 1 010 005 0000		
Stefan Gabriele	P:+1 212 835 2328	RO: Raiffeisen Bank S.A. Aurelian Mihailescu	P: +40 21 3061221
AL: Raiffeisen Bank Sh.a.	D 055 4 0001000 1074	PU 40 P 16 1 1	
Mirela Borici	P: +355 4 2381000-1074	RU: AO Raiffeisenbank	P: +7 495 721 9977
DIL Defficient Deals del Description		Capital Markets: Sergey Shchepilov	P: +7 495 721 9977 P: +7 495 721 9900
BH: Raiffeisen Bank d.d. Bosna i Her Reuf Sulejmanovic	P: +387 33 287-449	Investmentbanking: Oleg Gordienko	P: +/ 493 /21 9900
Redi Sule manovic	F: +307 33 207-449	SI: Raiffeisen Banka d.d.	
BG: Raiffeisenbank (Bulgaria) EAD		Marko Stolica	P: +386 22293183
Boyan Petkov	P: +359 2 91985-635	Marko Siolica	1. +300 22273103
boyuli i elkov	1. +357 2 71705-035	SK: Tatra banka, a.s.	
BY: Priorbank JSC		Peter Augustin	P: +421 2 5919-1313
Treasury: Svetlana N Gulkovich	P: +375 17 2899080	relei Augusiiii	1. +421 2 3717-1010
Investmentbanking: Oleg Leontev	P. +375 17 2879251	SR: Raiffeisen banka a.d.	
invesimembanking. Oleg Leomev	1. +3/3 1/ 20//231	Branko Novakovic	P: +381 11 2207131
CZ: Raiffeisenbank a.s.		Branko i tovaković	1. 1001 11 2207 101
Milan Fischer	P: + 420 234 40-1145	UA: Raiffeisen Bank Aval	
	20 20	Vladimir Kravchenko	P: +380 44 49542 20
HR: Raiffeisenbank Austria d.d.		,,,,,,,,,,,,,,,,,,,,,,,,,,,,,,,,,,,,,,,	
Ivan Zizic	P: +385 1 4695-076		
Raiffeisen CENTROBAN	IK AG		
Institutional Equity Sales, Vienna		Merger & Aquisitions	
Institutional Equity Sales, Vienna Head: Wilhelm Celeda	P: +43 1 515 20 402	Gerhard Grund	P: +43 1 51520-302
Sales: Klaus della Torre	P: +43 1 515 20 472	Henning von Stechow	P: +43 1 51520-760
		•	

UA: Raiffeisen Bank Aval Andreas Kettlgruber

P: +36 1 484 4639

Raiffeisen Bank International AG, Vier Corporate Customers: Joseph Eberle Financial Institutions: Axel Summer	nna Tel: +43 1 71707 1487 Tel: +43 1 71707 1476	RBI Beijing Branch Terence Lee	Tel: +86 10 8531-9007
RBI London Branch Matthias Renner Graham Page	Tel: +44 20 7933 8001 Tel: +44 20 7933 8108	RBI Singapore Branch Klaus Krombass	Tel: +65 6305 6024
International Desk			
AL: Raiffeisen Bank Sh.a. Jorida Zaimi	P: +355 4 2381 445 2865	KO: Raiffeisen Bank Kosovo J.S.C. Anita Sopi	P: +381 38 22 22 22 184
AT: Raiffeisen Bank International AG Rudolf Lercher	P: +43 1 71707 3537	PL: Raiffeisen Bank Polska S.A. Krzysztof Lubkiewicz	P: +48 22 585 2534
BH: Raiffeisen Bank d.d. Bosna i Herce Vildana Sijamhodzic	egovina P: +387 33 287 283	RO: Raiffeisen Bank S.A. Reinhard Zeitlberger	P: +40 721 294 958
BG: Raiffeisenbank (Bulgaria) EAD Irena Krentcheva	P: +359 2 9198 5118	RU: AO Raiffeisenbank Maria Maevskaya	P: +7 495 775 5230
BY: Priorbank JSC Oksana Alekseychenko	P: +375 17 289 9908	SI: Raiffeisen Banka d.d. Simona Vizintin	P: +386 2 22 93 159
CZ: Raiffeisenbank a.s. Roman Lagler	P: +420 234 40 1728	SK: Tatra banka, a.s. Mirco Ribis	P: +421 2 5919 1846
HR: Raiffeisenbank Austria d.d. Wolfgang Woehry	P: +385 1 4566 462	SR: Raiffeisen banka a.d. Sofija Davidovic	P: +381 11 220 7807

P: +38 044 495 41 10