

Turkey political crisis impact*



* EMBIG USD price index (points); TR - Turkey; 5y low 520 points high 769 points Source: Thomson Reuters, RBI/Raiffeisen RESEARCH

Market snapshot

	curr.*	Sep-16	Dec-16	Mar-17
Poland				
EUR/PLN	4.37	4.40	4.35	4.30
Key rate	1.50	1.50	1.50	1.50
10y bond	2.9	3.0	3.2	3.3
Hungary				
EUR/HUF	313.8	315	315	310
Key rate	0.90	0.90	0.90	0.90
10y bond	3.0	3.0	3.1	3.3
Czech Rep.				
EUR/CZK**	27.0	27.0	27.0	27.0
Key rate	0.05	0.05	0.05	0.05
10y bond	0.4	0.4	0.5	0.6
Romania				
EUR/RON	4.46	4.50	4.50	4.45
Key rate	1.75	1.75	1.75	1.75
10y bond	3.3	3.6	3.8	3.9
Croatia				
EUR/HRK	7.49	7.55	7.60	7.60
10y bond	3.9	3.9	3.9	3.9
Russia				
USD/RUB	64.7	65.0	67.0	67.0
Key rate	10.50	10.00	9.50	9.00
10y bond	8.6	8.6	8.8	8.5
Turkey				
USD/TRY	3.07	3.15	3.10	3.10
Key rate	7.50	7.50	7.50	7.00
10y bond	10.1	11.0	10.5	10.1
EUR/USD	1.10	1.10	1.05	1.03

^{*} prices as of 22 July 2016, 09:46 a.m. CEST

Content

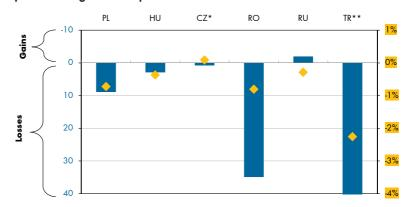
Focus on	p. 2 – 4
Data releases, country coverage	p. 5 – 8
Monetary policy, money markets	p. 9
FX markets	р. 10
Local currency bond markets	p. 11 – 12
Eurobond market overview	р. 13
Ratings, main macro forecasts	p. 14

Highlights

The biggest news on the markets this week was military coup attempt in Turkey which failed due to popular uprising. Sadly, the developments which followed the failed coup brought more volatility than the coup itself. President Erdogan upon the national security committee meeting introduced a state of emergency while tens of thousands of military and state servicemen were arrested and/or suspended from their duties, i.e. all military prosecutors were fired. Although Turkish market lost already with yields increasing both on local currency debt and Eurobonds, we believe that headline risks in Turkey continue to point to more downside in short- and medium-term. On the other hand we project a slow stabilization in Turkey would be possible only by the end of 2016. For more information please turn to a "Focus on" section (on page 2 of this report). On the contrary the price stagnation apparently came to an end on OFZ market thanks to stronger RUB FX by the end of the week and PLN market saw new demand increasing also purchases on POLGB market due to the situation in Turkey as investors started to look for possible investment relocation opportunities with less tight valuations. Next week a series of central bank meetings is unlikely to bring any surprises. In Russia we expect the central bank to leave key interest rate unchanged while the regulator is likely to use a cautiously dovish wording implicitly assuming the possibility of rate cut in September. In Ukraine the progress on lowering inflation should encourage the national bank to slash rates by 50bp while Hungarian national bank is expected to keep policy rates and its wording unchanged from the last time. On the rating front this week we expect no rating change for Czech Republic (S&P) and Romania (Fitch). Next week the rating review of Slovakia by Moody's and S&P and of Croatia by Fitch also should not bring any rating change.

Financial analysts: Gintaras Shlizhyus, RBI Vienna

Expected changes until September 2016



■ 10y yield chg (actual to Sep-16, bp, inverted)

LCY changes vs. EUR (actual to Sep-16, %; r.h.s.)

Data highlights upcoming week

Date	Indicator	Period	est.	High	Mean	Low	Prev.
26-Jul	HU: Key rate, %	Jul	0.90	0.90	0.90	0.90	0.90
28-Jul	UA: Key rate, %	Jul	16.00	17.00	16.00	15.50	16.50
29-Jul	PL: CPI, % yoy	Jul	n.a.	-0.4	-0.5	-0.9	-0.8
29-Jul	RU: Key rate, %	Jul	10.50	10.50	10.50	10.00	10.50

Source: Bloomberg, RBI/Raiffeisen RESEARCH

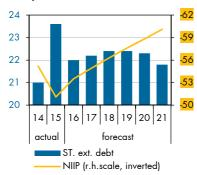
^{**} forecast under revision Source: Thomson Reuters, RBI/Raiffeisen RESEARCH

^{*} FX forecasts under revision; ** TR actual value 103 Source: Bloomberg, RBI/Raffieisen RESEARCH



Turkey: Surging political risks impair financial market outlook

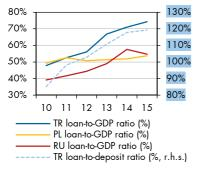
Turkey debt outlook (% of GDP)*



* ST - short-term, NIIP - net international investmen Source: IMF, RBI/Raiffeisen RESEARCH

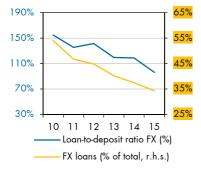
Although last week's military coup failed, the events that followed it stirred an increasing concern about the political agenda of President Erdogan, also including the largely disproportionate punishments reaching out far beyond the circle of coup organisers and extending to nearly 60,000 military and civil and media servants altogether. On 20 July President Erdogan announced a state of emergency that will last for three months, following a meeting of Turkey's National Security Council, which already gave food for speculation about a hidden policy agenda. Although explained by national security matters and the need to counter treason in state circles, the state of emergency could also highlight a large divide in Turkish society between military, social and business circles. In our opinion, this time the situation differs from past political crises of Turkish history as it brings into question state secularism itself as an illegitimate way of changing political leadership in the country. On the other hand, the almost random punishment of the Turkish military, the opposition and academics who were critical of the current leadership brings more concerns about the civil society divide and a possible hidden agenda of President Erdogan. Despite being too early to draw conclusions we believe the situation is unfolding in the wrong direction, with a large-scale prosecution push in Turkey drawing international criticism, whilst highlighting possible discontent of some key NATO members from the West too.

TR: Loan-to-GDP ratios & L/D ratio



Source: national sources, IMF, RBI/Raiffeisen RESEARCH





* L/D ratio - loan to deposit ratio for FX balance sheet Source: national sources, IMF, RBI/Raiffeisen RESEARCH

Economically speaking there are no immediate challenges except for the balance of payments deficit, which needs to be funded with foreign capital inflows. Still, a combined current account and budget gap of 7% of GDP does not look overly large, while economic growth remains fairly solid, albeit a touch slower than in the previous year. On the financial front, Turkey's gross financing needs appear very moderate, as measured by conventional yardsticks. Turkish public debt amounts to only 33% of GDP as of 2015 and gross external debt to around 55% of GDP, which looks relatively good on its own. Sovereign-only refinancing needs for Turkey also look very manageable at 5% of GDP for 2016 and 6% for 2017 using IMF data. Therefore on paper we find no material problem for TR sovereigns. However, as often is the case with many emerging markets, Turkey's problem may lie with the short-term debt of private sector needs and in the liquidity and funding area. Indeed, the gross financing requirement of the Turkish economy including all sectors would be roughly 27% and 25% of GDP for 2016 and 2017 respectively, while TR international reserves would be able to cover only 60% of the amounts in question. Although the state is not obligated to cover private sector needs we see the risk of capital outflows potentially adding devaluation pressure to the TRY and forcing the central bank to provide additional FX liquidity, which would be a drain on FX reserves. Taking into account Turkey's large reliance on short-term market funding we see a risk of capital outflows being more pronounced in the event of prolonged political uncertainty and/or negative political and institutional changes.

The banking sector is usually considered a prominent risk factor in times when uncertainty with regards to capital inflows and financial market stability are on the rise in Turkey. This holds especially true given the potentially damaging effects within the sovereign-banking nexus in Western Europe in recent years. Based on several indicators of macro-prudential analysis the Turkish banking sector looks hot, pointing to potential needs for the sovereign/central bank to step in within an adverse scenario. There has been a substantial financial deepening in recent years, driving up the loan-to-GDP ratio from below 50% in 2010 to around 74%

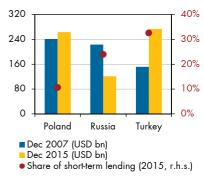


in 2015. On the back of scarce domestic refinancing resources the market loanto-GDP ratio has increased from below 100% (85%) to around 120% in recent years. Moreover, the Turkish banking and corporate sector is substantially reliant on short-term external financing (30% of consolidated cross-border banking claims are short term, up until 1y maturity). Neither must we forget that the banking sector is running a large Net Open FX Position (unhedged at around TRY 80-90 bn), which requires constant (off-balance sheet) hedging transactions. Despite all these vulnerabilities, some cautionary remarks are needed as well. In the FX business segment the loan-to-GDP ratio remains below 100% (on the back of regulatory measures seen in recent years), while FX loans are "just" at around 30% of total loans overall (a ratio that does not look excessive within the EM context). Moreover, the overall sector capitalistion remains decent at 15.5% (some 85% in Tier 1 Capital), deteriorating somewhat in recent years. Not to forget that the authorities managed to contain excesses via several macro-prudential measures in recent years (e.g. ban on FX household lending, discouraging of shortterm wholesale financing, slowdown of consumer lending due to risk weighting increases). Nevertheless, if there are problems with rolling over external (shortterm) bank debt, some supportive measures from the central bank will most likely be needed.

That said, we see a higher probability of a single-notch downgrade for Turkey from Moody's and Fitch. Recently Moody's put Turkey's Baa3 rating on negative watch for a possible downgrade, while S&P has already cut its unsolicited rating for Turkey from BB+ to BB with a negative outlook. Meanwhile, Fitch voiced similar concerns about the situation in Turkey, also citing possible difficulties in the domestic banking sector. Although S&P's unsolicited rating is less important, being "unofficial" as the agency is not mandated by Turkish government, a swift negative reaction from Moody's and Fitch implies a high risk of a downgrade. Moody's is scheduled to review its rating on Turkey on 5 August and Fitch on 19 August. Importantly, the negative rating watch from Moody's implies the possibility of spot action downgrade by the agency ahead of its regular review date, which amplifies the uncertainty for the market. While we believe that Moody's will most likely cut Turkey's Baa3 rating by one notch to Ba1 with a negative outlook, there is also a 30% chance that the agency may reduce TR's rating by two notches in one step. Similarly, Fitch will be very likely to cut the Turkish credit rating from BBB- to BB+. Altogether we see a nearly 70% chance that both Moody's and Fitch are likely to cut Turkey's rating into junk territory in August. The major triggers for a downgrade will still be the unstable domestic politics, democratic and civil institution weakness as well as the high risk of capital outflows and reliance on short-term market funding.

Still we see financial markets as fairly resilient in terms of price and yield changes, as many market watchers still believe in the political pragmatism of Turkey. Although the political reactions of the pro-Erdogan camp after the coup have been very harsh and able to destroy shaky market confidence, perhaps investors still see anchors, i.e. closer trade ties to EU, NATO membership and strategic relations with the USA, which Turkey would be unable to ignore without serious consequences for itself. Moreover, the financial flows into the country were done on the assumption of a close partnership with the West, including cooperation processes such as EU accession. EU membership may be an overly distant possibility for Turkey, but the country already enjoys many benefits including the EU free trade regime, ample direct investment and easier migration. Taking into account Turkey's geographical proximity to the Middle East conflict zone, its NATO membership also adds weight to the country's influence in the region. Thus we tend to believe that despite the tough measures to thwart the coup consequences, Pres-

TR: Cross-border claims & s-t lending



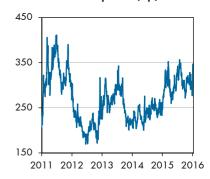
Source: BIS, RBI/Raiffeisen RESEARCH

TR: EMBIG price*



* EMBIG USD price index (points); TR - Turkey; 5y low 520 points high 769 points Source: Thomson Reuters, RBI/Raiffeisen RESEARCH

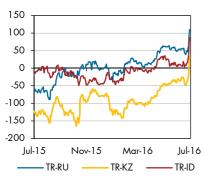
TR: EMBIG USD spread (bp)



Source: Thomson Reuters, RBI/Raiffeisen RESEARCH



Turkey relative to peers*



* EMBIG USD spread differential in basis points TR - Turkey, RU - Russia, ID - Indonesia, KZ - Kazakhstan; 5y min/max: TR-RU -441/110; TR-KZ -273/45, TRID -72/145

Source: Thomson Reuters, RBI/Raiffeisen RESEARCH

Aftermath of coup with TRY weakening



USD/TRY: 5y high 3.0936; low 1.6771 EUR/TRY: 5y high 3.462; low 2.19 Source: Bloomberg, RBI/Raiffeisen RESEARCH

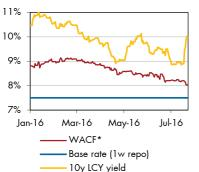
TR: FX market forecast

	current*	Sep-16	Dec-16	Jun-17
EUR/TRY	3.37	3.47	3.26	3.07
USD/TRY	3.06	3.15	3.10	3.10

	2014	2015	2016	2017
EUR/TRY, avg.	2.90	3.02	3.29	3.11
USD/TRY, avg.	2.19	2.73	2.99	3.08

^{*} current as of 22.078.2016; 8:26 CET Source: Thomson Reuters, RBI/Raiffeisen RESEARCH

TRY yield could rise further



^{*} weighted average costs of funding, better reflection of monetary conditions than 7.50% key rate WACF: 5y high 11.9; 5y low 4.5 Base rate: 5y high 10.00; 5y low 4.50 10y: 5y high 11.1; 5y low 6.0

ident Erdogan is unlikely to opt for breaking ties to the West. Rather, we expect both sides will turn a half-blind eye to the temporary political aspects, unless the situation triggers fundamental concerns.

On the Eurobond market Turkey's portion of the EMBIG USD spread swelled nearly 70bp from last Friday preceding the coup, with the price index losing 5.5% across the entire TR curve. On the other hand, Turkey's Eurobond market had been among the market darlings this year until recent political events "broke the camel's back" by sending Turkish Eurobond prices plummeting. In performance terms, since the start of 2016 the Turkish EMBIG USD price index has delivered a cumulative +11% gain, excluding the latest sell-off impact but including the sell-off impact that would make +4%. Unfortunately, the recent political crisis eliminated about 60% of the gains made on TR sovereign Eurobonds, for which we maintained a "buy" recommendation this year. Regrettably, the high volatility amidst the very uncertain political situation and the prospects of an almost imminent rating downgrade in August have forced us to change our recommendation from buy to a tactical sell. Such a radical decision is dictated by the unusual degree of political risks, which Turkey has not experienced, in our opinion, since perhaps the times of the 1980s coup. Risk re-pricing is also likely to hit Turkey as the country will probably lose its investment rating, which can trigger "substitution" trades in which Turkey may be traded for Russia or similar. Even though the Turkish market may regain a shaky floor in the coming days we project higher volatility over a two-month perspective to put this onto a stagnation path. Therefore we prefer to underweight Turkey vs. Russia and Kazakhstan while selling Turkish Eurobonds outright, hoping to pick them up later at more affordable (cheaper) levels.

Given the ongoing political turmoil and uncertainties over future development in Turkey we have also adjusted our outlook for the Turkish lira accordingly. Assuming the possibility of additional negative news-flow on politics during the third quarter of 2016 we have revised our USD/TRY forecast towards 3.15, up from 2.90, while the possibility of a moderate calming of politics in the fourth quarter may then contribute to lessening the pressure on the lira towards 3.10 vs. the USD. At the same time we highlight the risks attached to this revision as it entails a certain improvement of the political situation but not any significant additional monetary loosening risk due to political pressure that would disregard FX effects. That said we see the risks currently leaning more towards an even weaker lira based on negative political surprises. For 2017 we have also adjusted our lira assumptions towards a weaker lira compared to our previous call. The possibility of some relief during 2017 in the event of political compromises could support the lira, while overall the risk for continued unsupportive politics is likely to remain a burden on the TRY at least until the end of 2016.

In a similar move we have revised the Turkish LCY bond market forecast for the worse given the high post-coup political risks. Our recommendation to buy TURK-GBs played out well until the failed coup attempt. Since last week, however, Turkish yields have skyrocketed in line with the ailing currency. Following S&P's most recent downgrade, unfavourable rating action by the other two major agencies is in the cards, which is likely to add impetus to the risk-off mode that is currently battering the local Turkish markets. Only later on, i.e. not likely before 2017, we could imagine a certain recovery of TRY assets according to our guesstimates. With this latter word speaking volumes, we consider the risk mix to be highly precarious and sold TURKGBs. 10y local currency yields, trading around 10% yesterday, could therefore jump another 100bp on our end-Sep horizon in line with a further depreciating lira.

Financial analysts: Gunter Deuber, Wolfgang Ernst, Stephan Imre, Gintaras Shlizhyus, RBI



Data releases and country coverage

This week, previous week: key data releases

Indicator	Period	Actual	Forecast	Prev.	Indicator	Period	Forecast	High	Mean	Low	Prev.
Friday, 15 July					Friday, 22 July						
RU: Industrial output, % yoy	Jun	1. <i>7</i>	n.a.	0.7	HR: Unemployment rate, %	Jun	13.6	n.a.	n.a.	n.a.	14.4
Monday, 18 July					Monday, 25 July						
SI: Unemployment rate, %	May	11.1	n.a.	11.5	PL: Unemployment rate, %	Jun	8.7	8.8	8.8	8.6	9.1
Tuesday, 19 July					Tuesday, 26 July						
PL: Retail sales, % yoy real	Jun	6.5	5.9	4.3	HU: Key rate, %	Jul	0.90	0.90	0.90	0.90	0.90
RU: Unemployment rate, %	Jun	5.4	5.5	5.6	Thursday, 28 July						
RU: Real wages, % yoy	Jun	1.4	-1.2	1.0	UA: Key rate, %	Jul	16.0	17.0	16.0	15.5	16.5
RU: Retail sales, % yoy real	Jun	-5.9	-5.8	-6.1	HU: Unemployment rate, %	Jun	n.a.	5.8	5.4	5.3	5.5
TR: Key rate, %	Jul	7.50	7.50	7.50	Friday, 29 July						
Wednesday, 20 July					HR: Industrial output, % yoy	Jun	3.9	n.a.	n.a.	n.a.	1.6
CZ: PPI, % yoy	Jul	-4.4	-4.3	-4.8	HR: Real wages, % yoy	May	n.a.	n.a.	n.a.	n.a.	2.6
Thursday, 21 July					RS: Retail sales, % yoy	Jun	n.a.	n.a.	n.a.	n.a.	4.0
UA: Industrial output, % yoy	Jun	-3.4	1.0	0.2	RS: Industrial output, % yoy	Jun	n.a.	n.a.	n.a.	n.a.	0.9
					PL: CPI, % yoy	Jul	n.a.	-0.4	-0.5	-0.9	-0.8
					SI: Retail sales, % yoy	Jun	n.a.	n.a.	n.a.	n.a.	0.4
					SI: CPI, % yoy	Jul	n.a.	n.a.	n.a.	n.a.	0.3
					RU: Key rate, %	Jul	10.50	10.50	10.50	10.00	10.50
					RO: Unemployment rate, %	Jun	n.a.	n.a.	n.a.	n.a.	6.6

Source: Bloomberg, RBI/Raiffeisen RESEARCH

Bulgaria (BG) - The external risks surrounding Bulgaria have been increasing lately. On top of the strained relations between Russia and the EU regarding the invasion in Crimea and the military conflict in the Middle East, neighbouring Turkey was shaken by internal military sedition, which does not seem to have cooled down in the medium term. Moreover, the domestic political situation is becoming increasingly challenging as well with presidential elections due in autumn 2016. Especially in the current external context, a strong consensus candidate for a president is needed, capable of balancing political interests for the benefit of the country. However, the political parties have yet to nominate their candidates. This political behaviour is obviously missing the momentum of the day and putting the country at risk, as it relies on voters' emotions created by the "free" media immediately before the vote, rather than on the genuine virtues of the candidates. In fact, the constitutional direct presidential vote will be glossed over in favour of a party vote, since people will not have enough time to decide for new independent candidates. Although the political will of the current GERB-dominated government to conduct the needed structural reforms (in judiciary, healthcare, energy, transport, education, etc.) turned out to be weak, this political setting has no real alternative in the medium term. It is therefore most likely that the GERB-supported independent candidate will win. However, there were already statements made from within the GERB camp that snap parliamentary elections could be on the cards if their candidate does not succeed in the upcoming presidential elections. Although the outcome of the vote is difficult to predict, considering the tense international situation, Bulgaria is better to remain a true partner of NATO and the EU as there is clearly no alternative to this foreign-policy orientation. In this regard, the challenges are to diversify the near total dependency on Russia in the energy sector and to balance foreign political relations with neighbouring countries. On the whole, this was the position of the current president Mr. Plevneliev, who decided not to stand again.

Financial analyst: Emil S. Kalchev, Raiffeisenbank (Bulgaria) EAD, Sofia

Croatia (HR) – As labour market conditions are becoming more influenced by what will probably be a record high tourist season, we expect that today's registered unemployment rate for June could decline to 13.6% (from 14.4% in May). After the calm week behind us, important economic data will be in short supply in the week ahead, only industrial production for June is set to be released on Friday. The positive trends are set to continue due to the expected recovery of foreign demand. Further industrial growth should also bring about a positive contribution to the GDP outcome in Q2.

According to the rating calendar, Croatia's rating assessment by Fitch is scheduled to be released at the very end of the week. After the recently affirmed credit rating by S&P we expect Fitch will also leave it unchanged at two notches below investment grade. Namely, despite the continued positive macroeconomic trends, the negative risks stemming from political uncertainties will remain one of the main factors for a sustainable economic recovery and growth, thus ultimately determining the cost of financing for all segments of the economy.

Financial analyst: Tomislava Ujevic (+385 1 6174 606), Raiffeisenbank Austria d.d., Zagreb





Czech Republic (CZ) – The Czech financial market has fallen into summer lethargic mode and as the calendar for next week is empty, this will probably prevail for some time. We have changed our macroeconomic forecast only marginally after the British referendum, with no change to the inflation projection. However, we must admit that uncertainty about the future is even higher if we take into account the turbulent development in Turkey. Chances for longer monetary policy easing measures by the ECB have increased. Within such an environment we see greater risks of the CNB postponing the time of the exit into the second half of 2017.

Financial analyst: Michal Brozka (+420 234 401 498), Raiffeisenbank a.s., Prague

Hungary (HU) – The yield curve saw some rebound from the strong declines it had made over the last trading week, especially on longer maturities, but overall, every maturity remained close to its historical lows. On Thursday, the Government Debt Management Agency (ÁKK) sold a combined HUF 58.5 bn in 3, 5 and 10-year HGBs, HUF 13.5 bn more than originally planned in the light of strong demand (HUF 107 bn). The average yields fell again from the previous auction, but came in 3 bps above the auction two weeks earlier for the longest-dated bonds (2.94%). It seems like profit-taking on longer maturities also hit demand a bit: primary dealers bid just HUF 11.8 bn for ten-year HGBs, so the ÁKK cut its offer by HUF 2.5 bn to HUF 7.5 bn. The EUR/HUF traded in a tight range around 314.5 during the week, while the 5-year CDS spread also remained stable at about 140 bps. Next week, the central bank is to hold a rate-setting meeting but we do not expect further announcements after what they revealed just a week ago.

Financial analyst: Gergely Pálffy (+36 1 484 4313), Raiffeisen Bank Zrt., Budapest

Poland (PL) – Last week's data releases revealed that employment in the enterprise sector gathered strength and rose by 3.1% yoy compared to 2.8% yoy in the previous month and market consensus on at 2.9%. Also wage growth significantly accelerated in June to 5.3% yoy compared to 4.1% yoy in May (vs. our expectations of 5.8% and 4.9% of the market). The nominal corporate wage bill increased in June by 8.6% yoy. The faster growth is mainly generated by calendar effects (more working days) and by one-offs in the mining sector (delayed payment of fourteenth salary). In line with the favorable developments in employment, in line with market consensus we expect the unemployment rate to drop further to 8.7% (data due next Monday). We continue to expect strong wage growth dynamics to translate to increasing reflationary pressure in the months to come. Next week Friday's CPI inflation data for the month of July could therefore already surprise slightly to the upside.

Financial analyst: Marta Petka-Zagajewska (+48 22 585 24 61), Raiffeisen Polbank, Warsaw

Romania (RO) – On Friday after the markets close, Fitch has scheduled to release its rating review on Romania. Currently, Romania has a BBB- rating with a stable outlook. We do not expect any change to either with the rating or the outlook. However, the assessments made by the agency will provide useful information, assuming a communiqué is released. On Monday, the Central Bank is set to publish statistics on lending activity in June. Judging by the dynamics of total outstanding gross loans in April and May (the total stock of loans was flat in April and increased by 0.3% mom in May, when adjusted for the EUR/RON exchange rate), the stock of outstanding loans should have remained on an upward trend in Q2 (this implies positive dynamics in June), but gains remained limited. Also after 25 July, the Ministry of Finance is set to release public budget execution for the first semester. We recall that during January-May the public budget deficit stood at 0.1% of GDP, but we expect this to have risen in June.

Financial analyst: Silvia Rosca (+40 799 718 083), Raiffeisen BANK S.A., Bucharest

Russia (RU) – This week's OFZ auctions were successful. The MinFin placed the whole offered amount (RUB 25 bn) without any significant price discounts to the secondary market. The demand for 5Y traditional OFZ 26217 exceeded the offer by 3.3x and the cut-off price was set at 95.47% of par value (in line with secondary market pricing). The high demand at the auctions translated into price growth of the issue on the secondary market after the auction to 95.7% of par value (YTM 8.74%). We think that OFZ 26205 and OFZ 26214, which have similar durations with YTM 8.8% and YTM 8.92% respectively, are the better option in the mid-term segment. In our view, mid-term papers are most attractive on the OFZ market at the moment due to the inverted shape of the OFZ yield curve and a certain premium (297-309 bp) to CPI expected by market participants. The floater OFZ 29006 was also placed for the whole offered amount (RUB 10 bn) and the cut-off price was only 46 bp lower than the secondary market price. The acquisition of this bond now implies receiving a floating coupon set at 6M RUONIA+54bp and an additional premium which arises from the declining key rate (as the rate of the next coupon is determined as the average RUONIA rate for the previous coupon period). However, we do not see any speculative interest in this paper and think that traditional mid-term bonds are the better choice.

Financial analyst: Denis Poryvay (+7 495 221 9843), AO Raiffeisenbank, Moscow



Serbia (RS) – Notwithstanding the fact that the new cabinet has not been formed yet, the exchange rate continued to enjoy the strengthening sentiment that was additionally bolstered after chapters 23 and 24 under the EU accession negotiations were opened this week. The opening of the chapters followed rather soon after Great Britain voted to leave the EU, and contrary to the expectation that this event would hamper the EU integration process. The strong local currency was also bolstered by the sound economy, outstanding budget performance and re-launch of Ministry of Finance T-bill auctions. The National Bank of Serbia (NBS) is using this opportunity to boost FX reserves, after they were cut by EUR 1.1 bn in the Jan-June period. During July, the NBS bought EUR 325 mn (21 July) that will boost FX reserves to EUR 9.59 bn. Despite robust FX interventions, the FX reserves cover 6 months of imports, whereas net FX reserves amount to EUR 7.66 bn.

Next week the Statistical Office will publish key indicators for June: industrial production, foreign trade and retail trade. Furthermore, it will publish the flash estimate for Q2 GDP. Following the outstanding 3.5% yoy growth in Q1, partly boosted by the base effect, we expect the reading will slow down a bit in Q2 for the same reason. Furthermore, Public Debt Management (PDA) will organise two Ministry of Finance T-bill auctions. On 27 July it will auction 53W (RSD 10 bn) and on 28 July 2Y (EUR 50 mn).

Financial analyst: Ljiljana Grubic (+381 11 2207178), Raiffeisenbank a.d., Belgrade



Monetary policy and money markets overview

CEE key interest and money markets outlook

Poland	curr.*	Sep-16	Dec-16	Mar-17	5y high	5y low
Key interest rate (%, eop)	1.50	1.50	1.50	1.50	4.75	1.50
3m money market rate (%, eop)	1.61	1.65	1.65	1.65	5.04	1.55
6m money market rate (%, eop)	1.79	1.75	1.75	1.75	5.07	1.56
Hungary						
Key interest rate (%, eop)	0.90	0.90	0.90	0.90	7.00	0.90
3m money market rate (%, eop)**	0.94	1.05	1.05	1.10	7.65	0.94
6m money market rate (%, eop)**	0.91	1.10	1.10	1.10	7.93	0.90
Czech Rep.						
Key interest rate (%, eop)	0.05	0.05	0.05	0.05	0.75	0.05
3m money market rate (%, eop)	0.29	0.30	0.30	0.30	1.25	0.28
6m money market rate (%, eop)	0.36	0.40	0.40	0.45	1.54	0.36
Romania						
Key interest rate (%, eop)	1.75	1.75	1.75	1.75	6.25	1.75
3m money market rate (%, eop)	0.80	1.20	1.30	1.60	6.20	0.54
6m money market rate (%, eop)	1.05	1.30	1.40	1.70	6.40	0.73
Russia						
Key interest rate (%, eop)	10.50	10.00	9.50	9.00	17.00	5.50
3m money market rate (%, eop)	10.96	10.80	10.30	9.80	29.93	4.26
6m money market rate (%, eop)	11.00	11.40	10.90	10.40	30.31	4.41
Turkey						
Key interest rate (%, eop)	7.50	7.50	7.50	7.00	10.00	4.50
3m money market rate (%, eop)	10.08	9.80	9.80	9.20	12.15	4.74
6m money market rate (%, eop)	10.18	9.90	9.90	9.40	12.48	5.12
Benchmark key rates (% eop)	curr.*	Sep-16	Dec-16	Mar-17	5y high	5y low
ECB key interest rate (% eop)	0.00	0.00	0.00	0.00	1.50	0.00
Fed key interest rate (% eop)	0.41	0.50	0.75	0.75	0.69	0.01

^{*} Bid rates (for Hungary ask rates) as of 22 July 2016, 09:12 a.m. CEST; ** forecasts under revision Source: Bloomberg, RBI/Raiffeisen RESEARCH

Central bank watch

Poland (NBP)

NBP disappointed by Q1 activity data, but regards it as temporary due material fiscal stimulus underway. This in conjunction with considerable wage pressure should help reflating the economy. Financial stability concerns related to post-Brexit period, FX loan conversion and rating risks should weaken any dovish voices if not for material worsening of economic outlook.

Hungary (MNB) MNB ended mini rate cutting cycle, but increased amounts of cheap loan program and announced to cap the 3m facility starting in autumn in order to channel funds to longer maturities. Ultra-low rates to stay well into 2018. Any potential future MP fine tuning should be of unconventional nature.

Czech Rep.
(CNB)

Exit from FX intervention regime - keeping koruna above EUR/CZK 27.00 floor - will likely get delayed beyond mid-2017 mainly due to stuttering reflation. Negative base/deposit rate or lifting FX cap are on the CB's agenda. NIRP could be introduced in case of excessive capital flows as ultima ratio, whilst lifting the FX floor could make sense in case of worsening inflation expectations.

Romania (BNR) Fiscal/political risks warrant monetary policy cautiousness in the run-up to parliamentary elections in late-2016. Exit from ultra-loose liquidity conditions could already come in Q3 due to increasing macro imbalances or in case of sustained pressure on RON, whilst renewed round of global CB dovishness post-Brexit could delay liquidity tightening.

Serbia (NBS)

Central bank surprisingly cut base rate in July after a four month pause. Speculations of further cuts should remain alive, especially once the new cabinet is presented. However, monetary transmission window narrows as we expect headline CPI to entering target range as soon as early 2017.

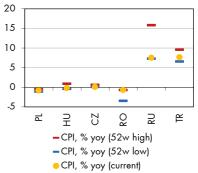
CBR restarted rate cuts in June on stronger than expected disinflation. Private sector inflation expectations – a tier-1 variable in CBR's reaction function – started to decline as well. However, CBR already hinted at remaining inflation risks and should therefore only gradually cut the base rate going forward and go not as deep as some market participants expect.

Turkey (TCMB) TCMB cut o/n lending rate by another 25bp to 8.75% last week which drove down weighted average costs of funding (WACF) further (close to 8%). Slowing pace compared to previous cuts is related to post-coup risks, but expresses at the same time the bank's optimistic take in terms of financial stability risks amidst an ongoing market correction. Further symmetrizing 7.25%-8.75% o/n corridor around 7.50% key rate at a gradual pace remains likely, albeit possibly more cautiously.

Source: RBI/Raiffeisen RESEARCH

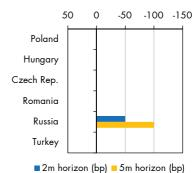
Russia (CBR)

Inflation snapshot



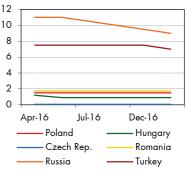
Source: Bloomberg, RBI/Raiffeisen RESEARCH

Key rate forecast (chg., bp)



Source: Bloomberg, RBI/Raiffeisen RESEARCH

Key rate trends



Source: Bloomberg, RBI/Raiffeisen RESEARCH

Rate setting meetings

	Jul	Aug
Poland (NBP)	6	
Hungary (MNB)	26	23
Czech Rep. (CNB)		4
Romania (NBR)		4
Serbia (NBS)	7	11
Russia (CBR)	29	
Turkey (TCMB)	19	23

Source: National Central Banks, RBI/Raiffeisen RESEARCH

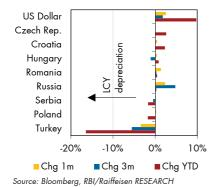


Foreign exchange market overview

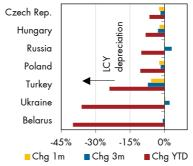
FX forecasts

EUR vs	current1	Sep-16	Dec-16	Mar-17	5y high	5y low	Comment
PLN	4.36	4.40	4.35	4.30	4.57	3.99	PLN seeing some support after Fitch chose to leave Polands credit rating on stable; we continue to expect EUR/PLN fluctuating in a range around 4.40 before possibly seeing some support from calming politics in Q4 2016 and thereafter
HUF	313.8	315.0	315.0	310.0	322.6	268.0	EUR/HUF remains in the old 310-315 trading range; overall volatility in HUF remains moderate despite the negative external news-flow
CZK*	27.02	27.00	27.00	27.00	28.37	24.06	After the moderate weakening due to Brexit-vote EUR/CZK returned towards intervention level of 27.0; intervention for May was moderate at EUR 575 mn; we have EUR/CZK under revision given the rising likelihood of a further postponement of FX regime abandoning
RON	4.46	4.50	4.50	4.45	4.64	4.22	Loosening fiscal policy ahead of parliamentary elections as weakening factors for RON, but no near-term risks due to Brexit
HRK	7.49	7.55	7.60	7.60	7.72	7.39	Due to higher FCY inflow supported by increased tourist arrivals we expect EUR/HRK trading range within 7.47-7.50 kuna per euro.
RSD	123.5	123.0	124.0	123.0	123.9	99.6	Surprising rate cut by 25bp to 4.00% led to some RSD weakening but central bank might intervene to stabilise EUR/RSD at the level of 123
RUB	71.06	71.50	70.35	69.01	90.88	38.43	see USD/RUB below
UAH	27.34	29.70	30.45	29.87	37.78	9.74	see USD/UAH below
BYR**	2.18	2.31	2.36	2.34	2.52	0.70	see USD/BYR below
TRY	3.39	3.47	3.26	3.19	3.46	2.19	see USD/TRY below
USD	1.10	1.10	1.05	1.03	1.45	1.05	Expectation on further US Fed rate hikes to support USD against euro
USD vs		Sep-15	Dec-15	Mar-16			Comment
RUB	64.48	65.00	67.00	67.00	82.28	27.51	Aassumption of moderate speed of interest rate cuts for the coming months and sideways movement in oil price to keep USD/RUB stable
UAH	24.77	27.00	29.00	29.00	33. <i>7</i> 5	7.98	Ukraine central bank is loosening monetary policy while gradually removing FX restrictions; speed and magnitude of UAH depreciation will continue to depend on central bank
BYR**	1.98	2.10	2.25	2.27	2.22	0.49	BYR depreciation trend to remain throughout 2016 with correlation to RUB movements; Belarus rouble denominated (10000 old rouble are 1 new Belarusian rouble from 1 July 2016)
TRY	3.07	3.15	3.10	3.10	3.09	1.68	Political uncertainty after the failed coup is spreading fears among investors, possible rating downgrades as a consequence could push TRY weaker throughout the third quarter 2016; we have therefore revised our TRY outlook

Change of LCY value to EUR (%)



Change of LCY value to USD (%)



Source: Bloomberg, RBI/Raiffeisen RESEARCH

Exchange rate comparison



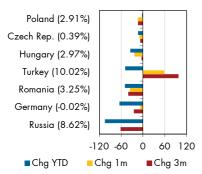
Source: Bloomberg

¹ as of 22 July 2016, 09:22 a.m. CEST * forecasts under revision, ** BY new rouble after devaluation (10 000 old BYR are 1 new BYR from July 2016) Source: Bloomberg, RBI/Raiffeisen RESEARCH



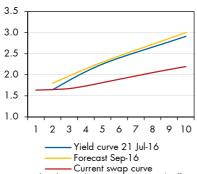
Local currency bond market overview

Change of LCY 10y bond yields (bp)



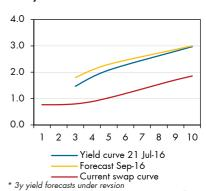
Source: Bloomberg, RBI/Raiffeisen RESEARCH

PLN yield curve



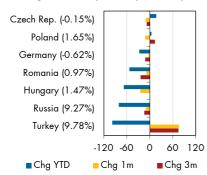
Current swap curve
Source: Bloomberg, Thomson Reuters, RBI/Raiffeisen
RESEARCH

HUF yield curve*



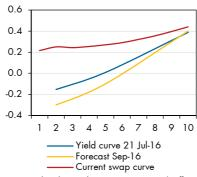
3y yield torecasts under revision
 Source: Bloomberg, Thomson Reuters, RBI/Raiffeisen
 RESEARCH

Change of LCY 2y bond yields (bp)



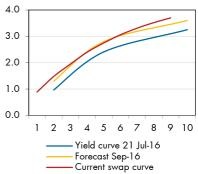
Source: Bloomberg, RBI/Raiffeisen RESEARCH

CZK yield curve



Source: Bloomberg, Thomson Reuters, RBI/Raiffeisen RESEARCH

RON yield curve



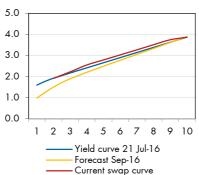
Source: Bloomberg, Thomson Reuters, RBI/Raiffeisen RESEARCH

5y USD CDS spreads



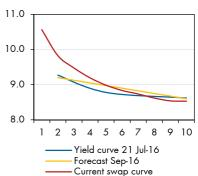
Hungary 5y high 735, 5y low 114.9; Russia 5y high 628.7, 5y low 119.4 Source: Bloomberg, RBI/Raiffeisen RESEARCH

HRK yield curve



Source: Bloomberg, Thomson Reuters, RBI/Raiffeisen RESEARCH

RUB yield curve



Source: Bloomberg, Thomson Reuters, RBI/Raiffeisen RESEARCH

Yield forecasts

2y T-bond yield	ds (%)					10y T-bond yields (%)							
	current*	Sep-16	Dec-16	Mar-17	5y high	5y low		current*	Sep-16	Dec-16	Mar-17	5y high	5y low
Poland	1.65	1.8	1.9	2.0	5.0	1.3	Poland	2.91	3.0	3.2	3.3	6.1	2.0
Hungary**	1.47	1.8	1.9	1.9	10.2	1.4	Hungary	2.97	3.0	3.1	3.3	10.7	2.7
Czech Rep.	-0.15	-0.3	-0.4	-0.4	2.0	-0.4	Czech Rep.	0.39	0.4	0.5	0.6	4.3	0.3
Romania	0.97	1.3	1.6	1.9	7.3	0.9	Romania	3.25	3.6	3.8	3.9	7.6	2.6
Croatia	1.93	1.9	1.9	2.0	6.3	1.5	Croatia	3.87	3.9	3.9	3.9	4.3	3.7
Russia	9.27	9.2	8.8	8.5	17.5	5.7	Russia	8.62	8.6	8.8	8.5	16.1	6.5
Turkey	9.38	10.0	10.0	9.5	11.3	4.9	Turkey	9.96	11.0	10.5	10.1	11.0	6.0
Eurozone	-0.62	-0.6	-0.5	-0.5	1.4	-0.7	Eurozone	-0.02	0.0	0.3	0.5	2.8	-0.2
USA	0.69	0.8	1.1	1.1	1.1	0.2	USA	1.55	1.8	2.1	2.3	3.0	1.4

* Bid yields as of 22 July 2016, 09:19 a.m. CEST; ** 3y, forecast for HU under revision

Source: Bloomberg, RBI/Raiffeisen RESEARCH



Local currency bond market overview

CEE local currency bond market snapshot

	Maturity	Coupon,	Ask Price	YTM, %	Spread to	MDur.	Comment
	,	%		, .,	Bunds, bp		
				Poland			
PLN 2y Gov. Bond	25/07/2018	2.50	101.74	1.61	224	1.9	POLGB market more than recouped initial Brexit losses on
PLN 5y Gov. Bond	25/07/2021	1.75	97.69	2.24	274	4.8	hopes of more global CB easing. Whilst some political risks (EU dispute, FX loan conversion) remain embedded
PLN 10y Gov. Bond	25/07/2026	2.50	96.56	2.90	293	8.7	in Polish risk premia, restored spread versus Bunds increases risk buffer for possible volatility periods.
				Hungary			
HUF 3y Gov. Bond	30/10/2019	2.00	101.93	1.39	203	3.2	In line with regional peers, HGBs also continued relief rally post-Brexit more than compensating for the initial losses.
HUF 5y Gov. Bond	27/10/2021	2.50	102.32	2.03	253	4.9	Room for further gains gets increasingly limited with HGB yield curve trading near its historical lows currently. In the longer run, room for additional gains should remain limited
HUF 10y Gov. Bond	27/10/2027	3.00	100.94	2.90	292	9.5	due to tight valuations and local drivers like domestic refla- tion showing its face soon.
			Czec	h Republic			
CZK 2y Gov. Bond	17/03/2018	0.85	101.73	-0.20	43	n.a.	Long-term CZK appreciation potential due to exit from FX
CZK 5y Gov. Bond	29/09/2021	3.85	120.14	-0.04	46	n.a.	regime, targeted for mid-2017 by officials, remains a pull factor for non-resident positioning, but we see increased
CZK 10y Gov. Bond	26/06/2026	1.00	106.45	0.34	36	9.5	risk of a later exit.
				Croatia			
HRK 2y Gov. Bond	10/07/2018	5.25	106.97	1.62	212	1.9	Subdued summer trading is expected with retained
HRK 10y Gov. Bond	14/12/2026	4.25	104.39	3.74	376	8.5	investor's focus on a new HRK government bond.
				Romania			
RON 3y Gov. Bond	29/04/2019	2.50	102.49	1.57	221	2.7	Although we expect liquidity tightening to start already in Q3, especially if political noise intensifies and starts to challenge RON stability, recent global post-Brexit dovishness could delay a further rise in short-end yields. With possible election spending continuing to weigh on fiscal
RON 5y Gov. Bond	22/03/2021	3.25	104.10	2.31	281	4.4	outlook, long-end ROMGBs should get under renewed pressure in the run-up to autumn's elections.
				Russia			
RUB 2y Gov. Bond	15/03/2018	7.50	97.66	9.26	989	1.6	We recommended to adding OFZ exposure for medium-
RUB 5y Gov. Bond	18/08/2021	7.50	95.63	8.76	926	4.1	term investment horizon since rouble should remain fairly stable (even after Brexit, but highly depending on oil price).
RUB 10y Gov. Bond	03/02/2027	8.15	98.60	8.53	855	7.2	Further rate cuts already priced, but high carry maintains attractiveness.
				Turkey			
TRY 2y Gov. Bond	11/07/2018	8.70	99.00	10.49	1112	1.9	We added speculative exposure in TURKGBs in end-May
TRY 5y Gov. Bond	17/02/2021	10.70	103.00	9.87	1037	3.7	following the correction before. However, post-coup risks appear highly uncalculable and we therefore exited our
TRY 10y Gov. Bond	11/02/2026	10.60	104.00	9.94	996	6.3	positions in TURKGBs which should remain under pressure in line with a further weakening of the lira.
Data as of 22 July 2016.	09:28 a m CEST:						•

Data as of 22 July 2016, 09:28 a.m. CEST; Source: Bloomberg, RBI/Raiffeisen RESEARCH

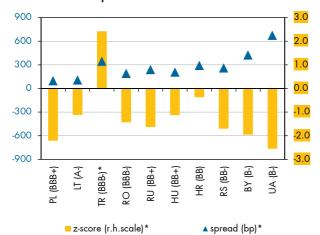
Bond auctions

25 July 2016					
RO	4y T-bonds	RO1620DBN017	2.25%	26 Feb-20	RON 500 mn
28 July 2016					
RS	2y T-bonds	n.a.	1.00%	n.a.	RSD 1 mn
PL	T-bonds	n.a.	n.a.	n.a.	n.a.



Eurobond market overview

CEE USD EMBIG spread valuation*



^{*} z-score - EMBIG USD country spread deviation from mean normalised by 1 standard deviation, score at or below minus 1 = expensive, at or above 1 = cheap Source: Thomson Reuters, RBI/Raiffeisen RESEARCH

CEE EMBIG USD vs. UST YTM*



* YTM - yield to maturity EMBI Global USD, UST - 10-year US Treasury note Source: Thomson Reuters, RBI/Raiffeisen RESEARCH

			Market P	rice		YTM mid.	Spread vs.	Mdur.	ISIN
Issuer/rate/due	Bid	Ask	w/w %	5y max	5y min	% p. a.	Bmk, bp	years	_
EUR									
BGARIA 4 1/4 07/09/17	104.0	104.2	0.00	111.8	100.3	-0.05	52	1.0	XS080200528
CROATI 5 7/8 07/09/18	109.3	109.7	0.01	112.1	88.8	0.94	1 <i>57</i>	1.9	XS064594028
REPHUN 3 7/8 02/24/20	111.5	112.1	-0.34	113.1	69.3	0.54	116	3.4	XS021299367
REPHUN 4 3/8 07/04/17	104.2	104.6	n.a.	108.0	77.3	-0.27	29	0.9	XS028481071
REPHUN 5 3/4 06/11/18	110.4	110.7	-0.09	115.1	79.7	0.12	74	1.8	XS036947039
REPHUN 6 01/11/19	113.4	113.7	-0.33	118.4	86.4	0.46	109	2.3	XS062538813
ITHUN 4.85 02/07/18	107.6	107.9	-0.04	114.3	94.5	-0.18	42	1.5	XS032730400
POLAND 5 5/8 06/20/18	110.8	111.3	-0.1 <i>7</i>	122.6	102.1	-0.15	48	1.9	XS037150061
POLAND 1 5/8 01/15/19	103.9	104.4	0.00	105.5	98.0	-0.04	59	2.4	XS087484106
POLAND 3 3/4 01/19/23	120.6	121.5	-0.15	125.5	99.9	0.45	88	5.8	XS079439967
POLAND 3 3/8 07/09/24	119.5	120.3	-0.77	125.6	99.6	0.79	107	7.1	XS084107379
ROMANI 4 7/8 11/07/19	114.6	115.1	0.04	117.8	99.3	0.32	96	3.0	XS085247433
TURKEY 5 7/8 04/02/19	108.8	109.4	-2.95	118.9	100.9	2.32	296	2.5	XS028512732
TURKEY 5 1/8 05/18/20	107.0	107.8	-4.54	115.9	95.2	3.04	365	3.4	XS050345416
USD									
BELRUS 8.95 01/26/18	104.4	106.0	-0.02	111.2	70.0	5.32	471	1.4	XS058361623
CROATI 6 3/8 03/24/21	109.9	110.4	-0.10	117.8	86.7	3.97	292	4.0	XS060790426
CROATI 5 1/2 04/04/23	107.1	107.7	0.10	108.6	94.4	4.22	288	5.5	XS090876988
REPHUN 5 3/8 02/21/23	112.0	112.5	-0.22	113.9	93.1	3.28	195	5.5	US445545AH
REPHUN 7 5/8 03/29/41	148.4	149.4	-0.76	151.9	79.5	4.37	226	13.2	US445545AF3
ITHUN 7 3/8 02/11/20	117.9	118.4	-0.10	130.7	104.8	2.04	115	3.1	XS048599141
ITHUN 6 5/8 02/01/22	121.8	122.3	-0.01	128.6	101.0	2.34	116	4.6	XS073998808
ATVIA 2 3/4 01/12/20	103.8	104.5	0.11	104.4	91.4	1.51	62	3.3	XS086352214
ATVIA 5 1/4 06/16/21	115.2	115.8	-0.14	117.2	90.9	1.91	82	4.4	XS063832626
POLAND 6 3/8 07/15/19	113.9	114.3	0.00	125.9	107.4	1.51	68	2.7	US731011AR3
POLAND 3 03/17/23	103.4	104.0	0.07	103.9	87.6	2.39	104	5.9	US731011AT9
ROMANI 6 3/4 02/07/22	119.4	119.8	-0.10	124.4	99.2	2.89	170	4.6	US77586TAA4
ROMANI 4 3/8 08/22/23	108.5	108.9	-0.13	109.5	90.8	3.00	161	6.0	US77586TAC
RUSSIA 4 1/2 04/04/22	106.4	106.9	-0.59	114.7	82.0	3.22	202	5.0	XS076747245
RUSSIA 7 1/2 03/31/30	122.2	122.5	0.09	128.6	99.6	2.22	52	4.0	XS011428878
RUSSIA 5 5/8 04/04/42	112.2	112.9	-0.93	124.9	76.0	4.77	263	14.0	XS076747385
SERBIA 5 1/4 11/21/17	103.3	103.9	0.01	107.1	96.8	2.46	188	1.3	XS085695126
SERBIA 4 7/8 02/25/20	103.8	104.5	-0.09	104.6	89.6	3.63	273	3.2	XS089310385
TURKEY 6 1/4 09/26/22	110.0	110.5	-3.22	127.0	101.0	4.34	306	5.1	US900123BZ2
URKEY 6 7/8 03/17/36	117.8	118.4	-5.73	139.6	99.2	5.37	345	11.2	US900123AY
URKEY 6 3/4 05/30/40	116.9	118.0	-6.12	139.4	97.3	5.43	336	12.6	US900123BG
JKRAIN 7 3/4 09/01/19	99.9	100.6	-0.70	101.0	88.0	7.65	682	2.6	XS130391826
JKRAIN 7 3/4 09/01/23	98.5	99.0	-0.60	99.4	84.6	7.98	659	5.2	XS130392148
JKRAIN 7 3/4 09/01/27	97.3	97.7	0.12	97.7	81.2	8.10	649	7.1	XS130372140

^{*} w/w - week on week, 5-y - 5-year low and high, YTM mid - yield to maturity based on mid market price, Bmk - benchmark, Mdur - modified duration, ISIN - international security identification number; prices as of 22 July 2016, 10:24 a.m. CEST Source: Bloomberg, RBI/Raiffeisen RESEARCH



Summary: Ratings & macro data

Country ratings: CE, SEE, EE

		S&P			Moody's			Fitch	
	LCY	FCY	Outlook	LCY	FCY	Outlook	LCY	FCY	Outlook
CEE									
Poland	A-	BBB+	negative	A2	A2	negative	А	A-	stable
Hungary	BB+	BB+	stable	Ba1	Ba1	positive	BBB-	BBB-	stable
Czech Republic	AA	AA-	stable	A1	A1	stable	AA-	A+	stable
Slovakia *	A+	A+	stable	A2	A2	stable	A+	A+	stable
Slovenia *	А	А	stable	Baa3	Baa3	stable	BBB+	BBB+	positive
SEE									
Romania	BBB-	BBB-	stable	Baa3	Baa3	positive	BBB	BBB-	stable
Bulgaria	BB+	BB+	stable	Baa2	Baa2	stable	BBB	BBB-	stable
Croatia	ВВ	ВВ	negative	Ba2	Ba2	negative	BB+	BB	negative
Serbia	BB-	BB-	stable	B1	В1	positive	BB-	BB-	stable
EE									
Russia	BBB-	BB+	negative	Ba1	Ba1	negative	BBB-	BBB-	negative
Ukraine	B-	B-	stable	Caa3	Caa3	stable	CCC	CCC	stable
Belarus	B-	B-	stable	Caa1	Caa1	negative	B-	B-	stable
Kazakhstan	BBB-	BBB-	negative	Baa3	Baa3	negative	BBB	BBB	stable
Turkey	BB+	ВВ	negative	Baa3	Baa3	negative	BBB	BBB-	stable

^{*} Euro area (Euro currency) members; positive rating/outlook changes (in previous week) in green, negative changes in red; NA - not applicable; NR - not rated Source: rating agencies websites

Main macro data & forecasts¹

Country	Year	GDP, % avg. yoy	CPI, % avg. yoy	Unem- ployment, %	Nominal wages, EUR	Fiscal balance, % GDP	Public debt, % GDP	Export ² , % GDP	C/A, % GDP	Ext. debt, % GDP	FXR ³ % ext. debt	Import cover, months
Croatia	2015	1.6	-0.5	16.3	1000	-3.2	86.7	24.7	5.2	103.7	30.3	9.5
	2016e	1.5	-1.0	15.9	1031	-3.0	87.2	25.6	2.0	99.1	30.3	9.0
	2017f	1.5	1.5	15.5	1040	-2.9	87.6	26.2	2.2	98.5	28.6	8.4
Czech Rep.	2015	4.6	0.3	6.5	970	-0.4	41.1	73.2	0.9	69.4	51.2	6.1
	2016e	2.3	0.7	5.6	1020	-0.3	40.3	76.4	1.4	74.6	65.6	8.1
	2017f	2.7	1.7	5.4	1089	-0.2	39.1	77.4	1.0	<i>7</i> 8.1	73.0	9.3
Hungary	2015	2.9	0.0	7.0	800	-2.0	75.5	83.4	4.4	105.7	26.5	4.4
	2016e	2.2	0.4	6.2	838	-2.2	74.9	84.8	4.5	98.5	23.6	3.6
	2017f	2.7	2.2	5.7	915	-2.7	74.5	82.1	4.1	87.2	22.9	3.2
Poland	2015	3.6	-0.9	10.5	932	-2.6	51.3	40.1	-0.2	70.1	29.1	6.2
	2016e	3.5	-0.4	9.1	929	-2.9	52.1	42.8	-0.9	74.2	29.1	6.0
	2017f	3.8	1.7	8.6	996	-3.4	52.6	42.2	-1.2	73.9	25.0	5.2
Romania	2015	3.8	-0.6	6.8	568	-0.7	38.4	30.6	-1.1	56.7	39.2	7.5
	2016e	4.0	-1.2	6.5	614	-3.0	39.2	30.8	-2.8	53.3	40.4	6.9
	2017f	3.6	2.3	6.5	656	-3.2	39.9	31.4	-3.3	52.7	39.2	6.3
Russia	2015	-3.7	15.6	5.6	499	-3.6	12.7	25.9	5.0	39.3	73.0	23.3
	2016e	-0.5	7.5	6.0	473	-4.4	13.5	23.3	4.0	38.0	82.4	26.6
	2017f	1.0	7.2	6.0	561	-3.3	14.0	25.6	4.5	31.9	87.4	22.5
Ukraine	2015	-9.9	48.7	9.5	172	-2.3	72.6	39.2	-0.1	131.5	11.4	4.2
	2016e	1.5	15.5	9.0	n.a.	-3.5	79.3	37.8	-3.3	140.0	14.5	5.4
	2017f	2.0	12.0	9.0	n.a.	-3.0	78.9	39.3	-3.4	140.4	15.5	5.5
Turkey	2015	4.0	7.7	10.3	n.a.	-1.2	34.0	21.2	-4.5	55.4	28.4	6.8
	2016e	3.5	7.3	10.0	n.a.	-2.0	32.0	21.4	-5.1	56.6	28.1	6.7
	2017f	3.5	7.6	10.0	n.a.	-1.5	33.0	21.2	-5.1	53.9	28.3	6.6
Turkey	2017f 2015 2016e	2.0 4.0 3.5	12.0 7.7 7.3	9.0 10.3 10.0	n.a. n.a. n.a.	-3.0 -1.2 -2.0	78.9 34.0 32.0	39.3 21.2 21.4	-3.4 -4.5 -5.1	140.4 55.4 56.6	15.5 28.4 28.1	5.5 6.8 6.7

1) only for countries regularly included in CEE Weekly; 2) Export of goods only; 3) FXR - Foreign exchange reserves Source: Thomon Reuters, National Statistics, RBI/Raiffeisen RESEARCH



Risk notifications and explanations

Warnings

- Figures on performance refer to the past. Past performance is not a reliable indicator for future results and the development of a financial instrument, a financial index or a securities service. This is particularly true in cases when the financial instrument, financial index or securities service has been offered for less than 12 months. In particular, this very short comparison period is not a reliable indicator for future results.
- Performance of a financial instrument, a financial index or a securities service is reduced by commissions, fees and other charges, which depend on the individual circumstances of the investor.
- The return on an investment in a financial instrument, a financial or securities service can rise or fall due to exchange rate fluctuations.
- Forecasts of future performance are based purely on estimates and assumptions. Actual future performance may deviate from the forecast. Consequently, forecasts are not a reliable indicator for future results and the development of a financial instrument, a financial index or a securities service.

The information and recommendations in this publication which are contributed by analysts from RBI's subsidiary banks or from Raiffeisen Centrobank ("RCB") are disseminated unaltered under RBI's responsibility.

A description of the concepts and methods used in the preparation of financial analyses is available under: www.raiffeisenresearch.com/concept_and_methods

Detailed information on sensitivity analyses (procedure for checking the stability of potential assumptions made in the context of financial analyses) is available under: www.raiffeisenresearch.com/sensitivity_analysis

Disclosure of circumstances and interests which may jeopardise the objectivity of RBI (as per Sec 48f [5] and [6] of the Stock Exchange Act): www.raiffeisenresearch.com/disclosuresobjectivity

The distribution of all recommendations relating to the calendar quarter prior to the publications date, as well as the distribution of recommendations in the context of which services of investment firms set out in Sections A (investment services and activities) and B (ancillary services) of Annex I of Directive 2014/65/EU of the European Parliament and of the Council have been provided in the past 12 months.

Investment recommendation	Basis: All recommendations for all financial instruments	Basis: Recommendations for financial instruments of all issuers, for which investment banking services were rendered in the last 12 months
Buy recommendations	42.4	59.4
Hold recommendations	29.6	3.1
Sell recommendations	28.0	37.5

Detailed information on recommendations concerning financial instruments or issuers disseminated during a period of 12 month prior to this publication (acc. to Art. 4 (1) h) Commission Delegated Regulation (EU) 2016/958 of 9.3.2016) is available under: https://raiffeisenresearch.com/web/rbi-research-portal/recommendation_history



Bonds

Financial instruments/Company	Date of the first publication
Eurobonds	01/01/2001
LCY bonds	01/01/1997

Recommendations history: Local currency government bonds (I: no change)*

Date of change	2у	CZ 5y	10y	czĸ	2у	HU 5y	10y	HUF	2у	PL 5y	10y	PLN	2у	RO 5y	10y	RON	2у	RU 5y	10y	RUB	2у	TR 5y	10y	TRY
•	1	•	Hold	Hold		•	•		1	-	- 1	Hold	_	-	•	Hold		•	Hold	Hold		Buy	•	Buy
24/06/2015	ı	- 1	Buy	Ι	I	Ι	Sell	I	I	I	Sell	ı	-1	- 1	Sell	I	Ť	Buy	Buy	- 1	Sell	Sell	Sell	Sell
06/08/2015	-1	-1	Hold	1	-1	Sell	-1	-1	1	Sell	-1	-1	-1	Sell	-1	-1	Hold	Hold	Hold	-1	Hold	-1	-1	Hold
03/09/2015	I	- 1	I	1	I	1	- 1	I	I	I	I	I	-1	- 1	- 1	I	-1	- 1	- 1	Buy	I	I	- 1	Buy
22/09/2015	1	- 1	-1	1	-1	I	I	- 1	I	-1	I	-1	-1	- 1	- 1	-1	-1	- 1	- 1	-1	Sell	I	-1	- 1
04/11/2015	- 1	- 1	I	1	Buy	Buy	Buy	I	I	Hold	Hold	I	-1	Hold	Hold	- 1	-1	- 1	- 1	Hold	Hold	Hold	Hold	Hold
17/12/2015	I	- 1	I	1	-1	-1	- 1	Buy	Buy	Buy	- 1	- 1	Buy	Buy	Buy	Buy	Buy	Buy	-1	Buy	I	-1	-1	I
25/01/2016	-1	-	Buy	1	Hold		- 1	Hold	I		I	I	Hold	-	Hold	- 1	-	-	-	-	I	-	- 1	I
11/02/2016	I	-	I	1	I	-	- 1	- 1	I	-	- 1	- 1	-1	-	- 1	I	Hold	-	Hold	-1	I	-	-1	I
23/02/2016	I	-	I	1	I	-	I	- 1	Hold	-	- 1	I	- 1	-	- 1	Hold	-1	-	- 1	-	ı	-	- 1	Buy
24/03/2016	I	-	Hold	1	I	-	- 1	- 1	I	-	I	Sell	-1	-	- 1	I	-1	-	-1	Sell	Sell	-	Sell	Sell
26/04/2016	I	-	1	-1	I		- 1	- 1	I	-	I	Hold	-1	-	- 1	I	I	-	- 1	- 1	Hold	-	Hold	I
31/05/2016	I	-	I	-1	I	-	- 1	- 1	I	-	- 1	I	-1	-	-1	I	Buy	-	Buy	Hold	Buy	-	Buy	Hold
20/06/2016	- 1	-	1	1	-1	-	- 1	- 1	-1	-	- 1	I	-1	-	- 1	- 1	-1	-	- 1	-	-1	-	I	Buy
21/07/2016	1	-	I	1	I	-	-1	I	I	-	-1	-1	-1	-	-1	-1	-1	-	-1	-1	Sell	-	Sell	Sell

^{*} recommendations based on absolute expected performance in LCY; FX vs EUR; 5y segment not covered anymore; Source: RBI/Raiffeisen RESEARCH

Recommendations history: Sovereign Eurobonds (I: no change)*

		,		3		•		J - 1								
	В	G	H	R	С	Z	Н	U	K	Z	Ľ	T	P	L	R	0
Date of change	EUR	USD	EUR	USD	EUR	USD	EUR	USD	EUR	USD	EUR	USD	EUR	USD	EUR	USD
24/06/2015	Hold	-	Hold	Hold	Hold	Hold	Hold	Hold	-	-	Hold	Hold	Buy	Hold	Hold	Hold
06/08/2015	I	-	Sell	Sell	- 1	I	I	- 1	-	Buy	Buy	I	Hold	I	I	1
03/09/2015	I	-	I	I	I	I	I	I	-	l'	Hold	I	1	I	I	1
22/09/2015	I	_	- 1	-	- 1	I	Buy	Buy	_	- 1	- 1	I	Buy	I	Buy	Buy
04/11/2015	I	-	I	I	I	I	l'	ľ	-	Hold	Buy	I	ľ	Buy	ľ	ľ
03/12/2015	I	-	I	I	- 1	I	I	I	-	Buy	l [']	I	I	ľ	I	- 1
17/12/2015	I	-	I	I	- 1	- 1	I	I	-	l'	Hold	I	I	I	I	1
25/01/2016	I	_	Hold	Hold	- 1	I	Hold	Hold	_	Hold	- 1	I	I	I	Hold	Hold
23/02/2016	I	-	I	I	I	I	Buy	Buy	-	Buy	I	I	I	I	I	1
17/03/2016	I	-	I	I	I	I	l l	l l	-	I	- 1	I	I	I	- 1	- 1
24/03/2016	I	-	- 1	- 1	- 1	- 1	Hold	Hold	-	- 1	- 1	- 1	- 1	- 1	- 1	1
29/03/2016	Buy	-	I	I	I	I	I	- 1	-	I	Buy	I	I	Hold	- 1	- 1
20/04/2016	ľ	-	I	I	- 1	I	I	I	-	- 1	ľ	I	I	I	I	1
26/04/2016	Hold	-	I	I	- 1	I	I	- 1	-	Hold	Hold	I	Sell	Sell	- 1	- 1
13/05/2016	I	-	I	I	- 1	I	I	I	-	I	I	I	I	I	I	1
20/06/2016	Buy	-	Sell	Sell	- 1	I	Buy	Buy	-	I	- 1	I	I	I	Sell	Sell
21/07/2016	ľ	-	1	- 1	1	-	ľ	ľ	-	- 1	- 1	I	- 1	- 1	- 1	1

 $^{{}^{\}star}\ recommendations\ based\ on\ absolute\ expected\ performance,\ i.e.\ expected\ spread\ change;\ Source:\ RBI/Raiffeisen\ RESEARCH$

Recommendations history: Sovereign Eurobonds (I: no change)*

		•		-				•								
	R	U	R	S	S	K	S	il	T	R	U	Α	В	Υ	M	K
Date of change	EUR	USD	EUR	USD	EUR	USD	EUR	USD	EUR	USD	EUR	USD	EUR	USD	EUR	USD
24/06/2015	Hold	Hold	_	Sell	Hold	-	Buy	-	Buy	Hold	Hold	Hold	-	Buy	Buy	-
06/08/2015	- 1	- 1	_	- 1	- 1		Hoĺd	-	Hoĺd	- 1	Sell	Sell	-	Sell	Hoĺd	_
03/09/2015	- 1	1	_	1	1	-	- 1	-	1	1	Hold	Hold	-	1	- 1	_
22/09/2015	I	I	_	- 1	I		I	-	Sell	Sell	I	I	-	I	- 1	_
04/11/2015	Buy	Buy	_	- 1	I	-	1	-	Hold	Hold	-	- 1	-	Hold	I	_
03/12/2015	Hoĺd	Hoĺd	_	- 1	- 1		I	-	I	I		Sell	-	- 1	- 1	_
17/12/2015	I	1	_	- 1	I	-	I	-	Buy	Hold	-	- 1	-	- 1	I	_
25/01/2016	Buy	Buy	_	- 1	- 1		Buy	-	ľ	Buy		- 1	-	- 1	Buy	_
23/02/2016	l'	ľ	_	Hold	I	-	ľ	-	1	ľ	-	- 1	-	- 1	ľ	_
17/03/2016	Hold	Hold	_	- 1	- 1		I	-	- 1	I		- 1	-	- 1	- 1	_
24/03/2016	I	1	_	- 1	I	-	1	-	1	1	-	- 1	-	- 1	I	_
29/03/2016	- 1	- 1	_	- 1	- 1		- 1	-	- 1	1		Hold	-	- 1	- 1	_
20/04/2016	I	1	_	- 1	I		1	-	1	1	-	- 1	-	- 1	Hold	_
26/04/2016	- 1	- 1	_	Buy	- 1		- 1	-	- 1	1		- 1	-	- 1	- 1	-
13/05/2016	I	- 1	_	T.	- 1		1	Buy	Hold	Hold	-	- 1	-	- 1	- 1	_
20/06/2016	- 1	- 1	_	- 1	- 1		- 1		Buy	1		- 1	-	- 1	- 1	-
21/07/2016	1	I	_	1	- 1	-	- 1	- 1	Seĺl	Sell	-	I	-	I	- 1	-

^{*} recommendations based on absolute expected performance, i.e. expected spread change; Source: RBI/Raiffeisen RESEARCH



Disclaimer Financial Analysis

Responsible for this publication: Raiffeisen Bank International AG ("RBI")

RBI is a credit institution according to §1 Banking Act (Bankwesengesetz) with the registered office Am Stadtpark 9, 1030 Vienna, Austria.

Raiffeisen RESEARCH is an organisational unit of RBI.

Supervisory authority: As a credit institution (acc. to § 1 Austrian Banking Act; Bankwesengesetz) Raiffeisen Bank International AG is subject to the supervision by the Austrian Financial Market Authority (FMA, Finanzmarktaufsicht) and the National Bank of Austria (OeNB, Oesterreichische Nationalbank). Additionally, RBI is subject to the supervision by the European Central Bank (ECB), which undertakes such supervision within the Single Supervisory Mechanism (SSM), which consists of the ECB and the national responsible authorities (Council Regulation (EU) No 1024/2013 - SSM Regulation). Unless set out herein explicitly otherwise, references to legal norms refer to norms enacted by the Republic of Austria.

This document is for information purposes and may not be reproduced or distributed to other persons without RBI's permission. This document constitutes neither a solicitation of an offer nor a prospectus in the sense of the Austrian Capital Market Act (Kapitalmarktgesetz) or the Austrian Stock Exchange Act (Börsegesetz) or any other comparable foreign law. An investment decision in respect of a financial instrument, a financial product or an investment (all hereinafter "product") must be made on the basis of an approved, published prospectus or the complete documentation for such a product in question, and not on the basis of this document.

This document does not constitute a personal recommendation to buy or sell financial instruments in the sense of the Austrian Securities Supervision Act (Wertpapieraufsichtsgesetz). Neither this document nor any of its components shall form the basis for any kind of contract or commitment whatsoever. This document is not a substitute for the necessary advice on the purchase or sale of a financial instrument, a financial product or advice on an investment. In respect of the sale or purchase of one of the above mentioned products, your banking advisor can provide individualised advice suitable for investments and financial products.

This analysis is fundamentally based on generally available information and not on confidential information which the party preparing the analysis has obtained exclusively on the basis of his/her client relationship to a person.

Unless otherwise expressly stated in this publication, RBI deems all of the information to be reliable, but does not make any assurances regarding its accuracy and completeness.

In emerging markets, there may be higher settlement and custody risk as compared to markets with established infrastructure. The liquidity of stocks/financial instruments may be influenced, amongst others, by the number of market makers. Both of these circumstances can result in elevated risk in relation to the safety of investments made in consideration of the information contained in this document.

The information in this publication is current as per the latter's creation date. It may be outdated by future developments, without the publication being changed.

Unless otherwise expressly stated (www.raiffeisenresearch.com/special_compensation), the analysts employed by RBI are not compensated for specific investment banking transactions. Compensation of the author or authors of this report is based (amongst other things) on the overall profitability of RBI, which includes, inter alia, earnings from investment banking and other transactions of RBI. In general, RBI torbids its analysts and persons reporting to the analysts from acquiring securities or other financial instruments of any enterprise which is covered by the analysts, unless such acquisition is authorised in advance by RBI's Compliance Department.

RBI has put in place the following organisational and administrative agreements, including information barriers, to impede or prevent conflicts of interest in relation to recommendations: RBI has designated fundamentally binding confidentiality zones. These are typically units within credit institutions, which are isolated from other units by organisational measures governing the exchange of information, because compliance-relevant information is continuously or temporarily handled in these zones. Compliance-relevant information may fundamentally not leave a confidentiality zone and is to be treated as strictly confidential in internal business operations, including interaction with other units. This does not apply to the transfer of information necessary for usual business operations. Such transfer of information is limited, however, to what is absolutely necessary (need-to-know principle). The exchange of compliance-relevant information between two confidentiality zones may only occur with the involvement of the Compliance Officer.

SPECIAL REGULATIONS FOR THE UNITED KINGDOM OF GREAT BRITAIN AND NORTHERN IRELAND (UK):

This document does not constitute either a public offer in the meaning of the Austrian Capital Market Act (Kapitalmarktgesetz; hereinafter "KMG") nor a prospectus in the meaning of the KMG or of the Austrian Stock Exchange Act (Börsegesetz). Furthermore, this document does not intend to recommend the purchase or the sale of securities or investments in the meaning of the Austrian Supervision of Securities Act (Wertpapieraufsichtsgesetz). This document shall not replace the necessary advice concerning the purchase or the sale of securities or investments. For any advice concerning the purchase or the sale of securities or investments. For any advice concerning the purchase or the sale of securities or investments. For any advice concerning the purchase or the sale of securities or investments. For any advice concerning the purchase or the sale of securities of investments kindly contact your RAIFFEISENBANK. This publication has been either approved or issued by RBI in order to promote its investment business. Raifeisen Bank International AG ("RBI"), London Branch is authorised by the Austrian Financial Market Authority and subject to limited regulation by the Financial Conduct Authority ("FCA"). Details about the extent of its regulation by the FCA are available on request. This publication is not intended for investors who are Retail Customers within the meaning of the FCA rules and shall therefore not be distributed to them. Neither the information nor the opinions expressed herein constitute or are to be construed as an offer or solicitation of an offer to buy (or sell) investments. RBI may have affected an Own Account Transaction within the meaning of FCA rules in any investment mentioned herein or related investments and/or may have a position or holding in such investments as a result. RBI may have been, or might be, acting as a manager or co-manager of a public offering of any securities mentioned in this report or in any related security.

SPECIFIC RESTRICTIONS FOR THE UNITED STATES OF AMERICA AND CANADA: This document may not be transmitted to, or distributed within, the United States of America or Canada or their respective territories or possessions, nor may it be distributed to any U.S. person or any person resident in Canada, unless it is provided directly through RB International Markets (USA) LLC ("RBIM"), a U.S. registered broker-dealer, and subject to the terms set forth below.

SPECIFIC INFORMATION FOR THE UNITED STATES OF AMERICA AND CANADA: This research document is intended only for institutional investors and is not subject to all of the independence and disclosure standards that may be applicable to research documents prepared for retail investors. This report was provided to you by RB International Markets (USA) LLC (RBIM), a U.S. registered broker-dealer, but was prepared by our non-U.S. offiliate Raiffeisen Bank International AG (RBI). Any order for the purchase or sale of securities covered by this report must be placed with RBIM. You can reach RBIM at 1133, Avenue of the Americas, 16th floor, New York, NY 10036, phone +1 212-600-2588. This document was prepared outside the United States by one or more analysts who may not have been subject to rules regarding the preparation of reports and the independence of research analysts comparable to those in effect in the United States. The analyst or analysts who prepared this research (i) are not registered or qualified as research analysts with the Financial Industry Regulatory Authority ("FINRA") in the United States, and (ii) are not allowed to be associated persons of RBIM and are therefore not subject to FINRA regulations, including regulations related to the conduct or independence of research analysts.

The opinions, estimates and projections contained in this report are those of RBI only as of the date of this report and are subject to change without notice. The information contained in this report has been compiled from sources believed to be reliable by RBI, but no representation or warranty, express or implied, is made by RBI or its affiliated companies or any other person as to the report's accuracy, completeness or correctness. Securities which are not registered in the United States may not be offered or sold, directly or indirectly, within the United States or to U.S. persons (within the meaning of Regulation S under the Securities Act of 1933 ["the Securities Act"]), except pursuant to an exemption under the Securities Act. This report does not constitute an offer with respect to the purchase or sale of any security within the meaning of Section 5 of the Securities Act and neither shall this report nor anything contained herein form the basis of, or be relied upon in connection with, any contract or commitment whatsoever. This report provides general information only. In Canada it may only be distributed to persons who are resident in Canada and who, by virtue of their exemption from the prospectus requirements of the applicable provincial or territorial securities laws, are entitled to conduct trades in the securities described herein.

EU REGULATION NO 833/2014 CONCERNING RESTRICTIVE MEASURES IN VIEW OF RUSSIA'S ACTIONS DESTABILISING THE SITUATION IN UKRAINE

Please note that research is done and recommendations are given only in respect of financial instruments which are not affected by the sanctions under EU regulation no 833/2014 concerning restrictive measures in view of Russia's actions destabilising the situation in Ukraine, as amended from time to time, i.e. financial instruments which have been issued before 1 August 2014.

We wish to call to your attention that the acquisition of financial instruments with a term exceeding 30 days issued after 31 July 2014 is prohibited under EU regulation no 833/2014 concerning restrictive measures in view of Russia's actions destabilising the situation in Ukraine, as amended from time to time. No opinion is given with respect to such prohibited financial instruments.

INFORMATION REGARDING THE PRINCIPALITY OF LIECHTENSTEIN: COMMISSION DIRECTIVE 2003/125/EC of 22 December 2003 implementing Directive 2003/6/EC of the European Parliament and of the Council as regards the fair presentation of investment recommendations and the disclosure of conflicts of interest has been incorporated into national law in the Principality of Liechtenstein by the Finanzanalyse-Marktmissbrauchs-Verordnung.

If any term of this Disclaimer is found to be illegal, invalid or unenforceable under any applicable law, such term shall, insofar as it is severable from the remaining terms, be deemed omitted from this Disclaimer. It shall in no way affect the legality, validity or enforceability of the remaining terms.



Imprint

Information requirements pursuant to the Austrian E-Commerce Act

Raiffeisen Bank International AG

Registered Office: Am Stadtpark 9, 1030 Vienna

Postal address: 1010 Vienna, POB 50

Phone: +43-1-71707-0; Fax: + 43-1-71707-1848

Company Register Number: FN 122119m at the Commercial Court of Vienna

VAT Identification Number: UID ATU 57531200

Austrian Data Processing Register: Data processing register number (DVR): 4002771

S.W.I.F.T.-Code: RZBA AT WW

Supervisory Authorities: Supervisory authority: As a credit institution (acc. to § 1 Austrian Banking Act; Bankwesengesetz) Raiffeisen Bank International AG is subject to the supervision by the Austrian Financial Market Authority (FMA, Finanzmarktaufsicht) and the National Bank of Austria (OeNB, Oesterreichische Nationalbank). Additionally, RBI is subject to the supervision by the European Central Bank (ECB), which undertakes such supervision within the Single Supervisory Mechanism (SSM), which consists of the ECB and the national responsible authorities (Council Regulation (EU) No 1024/2013 - SSM Regulation). Unless set out herein explicitly otherwise, references to legal norms refer to norms enacted by the Republic of Austria.

Membership: Austrian Federal Economic Chamber, Federal Bank and Insurance Sector, Raiffeisen Association

Statement pursuant to the Austrian Media Act

Publisher and editorial office of this publication: Raiffeisen Bank International AG, Am Stadtpark 9, A-1030 Vienna **Media Owner of this publication:** Raiffeisen RESEARCH – Verein zur Verbreitung von volkswirtschaftlichen Analysen und Finanzmarktanalysen, Am Stadtpark 9, A-1030 Vienna

Executive Committee of Raiffeisen RESEARCH - Verein zur Verbreitung von volkswirtschaftlichen Analysen und Finanzmarktanalysen: Mag. Peter Brezinschek (Chairman), Mag. Helge Rechberger (Vice-Chairman)

Raiffeisen RESEARCH – Verein zur Verbreitung von volkswirtschaftlichen Analysen und Finanzmarktanalysen is constituted as state-registered society. Purpose and activity are (inter alia), the distribution of analysis, data, forecasts and reports and similar publications related to the Austrian and international economy as well as financial markets.

Basic tendency of the content of this publication

- Presentation of activities of Raiffeisen Bank International AG and its subsidiaries in the area of conducting analysis related to the Austrian and international economy as well as the financial markets.
- Publishing of analysis according to various methods of analyses covering economics, interest rates and currencies, government and corporate bonds, equities as well as commodities with a regional focus on the euro area and Central and Eastern Europe under consideration of the global markets.

Producer of this publication: Raiffeisen Bank International AG, Am Stadtpark 9, A-1030 Vienna

Editor: Gintaras Shlizhyus, RBI Vienna, Completed: 22 July 2016, 12:09 AM CEST; First dissemination: 22 July 2016, 12:13 PM CEST



Contacts

Global Head of Research:

Peter Brezinschek (ext. 1517)

Top-Down CEE Banking Sector:

Gunter Deuber (ext. 5707), Elena Romanova (ext. 1378)

Research Sales:

Werner Weingraber (ext. 5975)

Economics, Fixed Income, FX:

Valentin Hofstätter (Head, ext. 1685), Jörg Angelé (ext. 1687), Gunter Deuber (ext. 5707), Wolfgang Ernst (ext. 1500), Stephan Imre (ext. 6757), Lydia Kranner (ext. 1609), Patrick Krizan (ext. 5644), Matthias Reith (ext. 6741), Andreas Schwabe (ext. 1389), Gintaras Shlizhyus (ext. 1343), Gottfried Steindl (ext. 1523), Martin Stelzeneder (ext. 1614)

Credit/Corporate Bonds:

Christoph Klaper (Head, ext. 1652), Jörg Bayer (ext. 1909), Eva-Maria Grosse (5848), Michael Heller (ext. 2453), Martin Kutny (ext. 2013), Werner Schmitzer (ext. 2201), Jürgen Walter (ext. 5932)

Stocks:

Helge Rechberger (Head, ext. 1533), Aaron Alber (ext. 1513), Connie Gaisbauer (ext. 2178), Christian Hinterwallner (ext. 1633), Hannes Loacker (ext. 1885), Johannes Mattner (ext. 1463), Christine Nowak (ext. 1625), Leopold Salcher (ext. 2176), Andreas Schiller (ext. 1358), Christoph Vahs (ext. 5889)

Quant Research/Emerging Markets:

Veronika Lammer (Head, ext. 3741), Florian Acker (ext. 2108), Björn Chyba (ext. 8161), Judith Galter (ext. 1320), Thomas Keil (ext. 8886), Andreas Mannsparth (ext. 8133), Nina Neubauer-Kukić (ext. 1635), Stefan Theußl (ext. 1593)

Technical Analysis:

Robert Schittler (ext. 1537), Stefan Memmer (ext. 1421)

Layout:

Birgit Bachhofner (ext. 3518), Kathrin Kořinek (ext. 1518)

Albania: Raiffeisen Bank Sh.A. Joan Canaj Valbona Gjeka

Belarus: Priorbank Open Joint-Stock

Company
Oleg Leontev
Vasily Pirogovsky
Olga Laschevskaya
Natalya Chernogorova

Bosnia & Herzegovina: Raiffeisen Bank dd Bosna i Hercegovina

Ivona Zametica Srebrenko Fatusic

Bulgaria: Raiffeisenbank (Bulgaria) Sole-owned Joint Stock Company

Emil Kalchev

Croatia: Raiffeisenbank Austria d.d. Zrinka Zivkovic-Matijevic Nada Harambasic-Nereau Elizabeta Sabolek-Resanovic Jadran Simic Tomislava Ujevic

Czech Rep.: Raiffeisenbank a.s.

Helena Horska Michal Brozka Lenka Kalivodova Daniela Milucka

Hungary: Raiffeisen Bank Zrt. Zoltán Török

Zoltán Török Gergely Pálffy Levente Blahó

Kosovo: Raiffeisen Bank Kosovo J.S.C.

Isa Berat

Poland: Raiffeisen Bank Polska S.A. Marta Petka-Zagajewska

Marta Petka-Zagajev Dorota Strauch Tomasz Regulski

Romania: RAIFFEISEN BANK S.A.

Ionut Dumitru Nicolae Covrig Alexandru Combei Iuliana Mocanu Catalin Diaconu

Russia: AO Raiffeisenbank

Anastasia Baykova Denis Poryvay Anton Pletenev Rita Tsovian Irina Alizarovskaya Konstantin Yuminov Sergey Libin Andrey Polischuk Fedor Kornachev Natalia Kolupaeva Stanislav Murashov

Serbia: Raiffeisen banka a.d. Beograd

Ljiljana Grubic

Slovakia: Tatra banka, a.s. Robert Prega

Juraj Valachy Boris Fojtik Ukraine: Raiffeisen Bank Aval Public Joint Stock Company Sergii Drobot

Company Research: Raiffeisen Centrobank AG

Stefan Maxian (Head)

Natalia Frey
Oleg Galbur
Jakub Krawczyk
Bernd Maurer
Juliusz Mozdzierz
Dominik Niszcz
Markus Remis
Teresa Schinwald
Jovan Sikimic
Arno Supper



Raiffeisen Bank International AG

Markets & Investment B	anking		
Raiffeisen Bank International AG	•	HU: Raiffeisen Bank Zrt.	
Group Capital Markets: Nicolaus Hagleitner	P: +431 71707-1467	Gabor Liener	P: +36 1 484-4304
Investment banking Products: Marcus Offenhuber Investment banking Products:	P: +431 71707-1147	KO: Raiffeisen Bank Kosovo J.S.C. Berat Isa	P: +381 38 222222-229
Matthias Renner	P: +431 71707-2123	PL: Raiffeisen Bank Polska S.A. Miroslaw Winiarczyk	P: +48 22 585 3710
RB International Markets (USA) LCC Stefan Gabriele	P:+1 212 835 2328	RO: Raiffeisen Bank S.A. Aurelian Mihailescu	P: +40 21 3061-221
AL: Raiffeisen Bank Sh.a. Christian Canacaris	P: +355 4 2275519-2629	RU: AO Raiffeisenbank Capital Markets: Sergey Shchepilov	P: +7 495 721-9977
BH: Raiffeisen Bank d.d. Bosna i Hero Reuf Sule manovic	egovina P: +387 33 287-449	Investmentbanking: Oleg Gordienko	P: +7 495 721-9900
BG: Raiffeisenbank (Bulgaria) EAD Boyan Petkov	P: +359 2 91985-635	SI: Raiffeisen Banka d.d. Marko Stolica	P: +386 22293-183
BY: Priorbank JSC Treasury: Svetlana N Gulkovich	P: +375 17 2899-080	SK: Tatra banka, a.s. Peter Augustin	P: +421 2 5919-1313
Investment banking: Oleg Leontev CZ: Raiffeisenbank a.s.	P. +375 17 2899-251	SR: Raiffeisen banka a.d. Branko Novakovic loko-Lola Tomic	P: +381 11 2207-131 P: +381 11 2207-145
Milan Fischer	P: + 420 234 40-1145	UA: Raiffeisen Bank Aval	
HR: Raiffeisenbank Austria d.d. Robert Mamic	P: +385 1 4695-076	Vladimir Kravchenko	P: +380 44 49542-20
Raiffeisen CENTROBANI CEO Wilhelm Celeda Head of Global Equity Sales:	K AG P: +43 1 51520-402	Head of Company Research: Stefan Maxian Head of Investment Services:	P: +43 1 51520-710
Klaus Della-Torre	P: +43 1 51520-472	Andrea Lerch	P: +43 1 51520-411
Commercial banks Raiffeisen Bank International AG, Vie Corporate Customers: Joseph Eberle Financial Institutions: Axel Summer RBI London Branch Matthias Renner	P: +43 1 71707 1487 P: +43 1 71707 1476 P: +44 20 7933 8001	RBI Beijing Branch Terence Lee RBI Singapore Branch Klaus Krombass	P: +86 10 8531-9007 P: +65 6305-6024
International Desk			
AL: Raiffeisen Bank Sh.a. Jorida Zaimi	P: +355 4 2381-445-2865	KO: Raiffeisen Bank Kosovo J.S.C. Anita Sopi	P: +381 38 22 22 22-184
AT: Raiffeisen Bank International AG Rudolf Lercher	P: +43 1 71707-3537	PL: Raiffeisen Bank Polska S.A. Krzysztof Lubkiewicz	P: +48 22 347 71-55
BG: Raiffeisenbank (Bulgaria) EAD Irena Krentcheva	P: +359 2 9198-5118	RO: Raiffeisen Bank S.A. Reinhard Zeitlberger	P: +40 721 294-958
BH: Raiffeisen Bank d.d. Bosna i Herc Vildana Sijamhodzic	egovina P: +387 33 287-283	RU: AO Raiffeisenbank Maria Maevskaya	P: +7 495 775-5230
BY: Priorbank JSC Oksana Alekseychenko	P: +375 17 289-9453	SI: Raiffeisen Banka d.d. Simona Vizintin	P: +386 2 22 93-159
CZ: Raiffeisenbank a.s. Roman Lagler	P: +420 234 40-1728	SK: Tatra banka, a.s. Mirco Ribis	P: +421 2 5919-1846
HR: Raiffeisenbank Austria d.d. Wolfgang Woehry	P: +385 1 4566-462	SR: Raiffeisen banka a.d. Sofija Davidovic	P: +381 11 220-7807
HU: Raiffeisen Bank Zrt. Lászlo Volosinovsky	P: +36 1 484-4639	UA: Raiffeisen Bank Aval Andreas Kettlgruber	P: +38 044 495-4110